

Purpose

This document provides you with key information about this investment product. It is not marketing material. The information is required by law to help you understand the nature, risks, costs, potential gains and losses of this product and to help you compare it with other products.

PRODUCT

Impax Asian Environmental Markets (Ireland) Fund Sterling "A" Accumulation Shares

Impax Asian Environmental Markets (Ireland) Fund is a sub-fund of Impax Funds (Ireland) plc

MANUFACTURER: Impax Asset Management Ireland Limited

ISIN: IE00B3MGK730

WEBSITE: www.impaxam.com

TELEPHONE NUMBER: +353 (0) 1 592 1413

COMPETENT AUTHORITY: The Central Bank of Ireland is responsible for supervising Impax Asset Management Ireland Limited in

relation to this Key Information Document

MANAGEMENT COMPANY: Impax Asset Management Ireland Limited

Authorised in: This PRIIP is authorised in Ireland

ISSUED ON: 16/09/2024

WHAT IS THIS PRODUCT?

Type: Impax Asian Environmental Markets (Ireland) Fund (the "Fund") is a sub-fund of Impax Funds (Ireland) plc, an open-ended investment company with variable capital incorporated in Ireland with registered number 393658. Impax Funds (Ireland) plc is authorised by the Central Bank of Ireland as an umbrella fund with segregated liability between sub-funds and as an undertaking for collective investment in transferable securities pursuant to the European Communities (Undertakings for Collective Investment in Transferable Securities) Regulations 2011, as amended. Segregated liability between sub-funds means that the assets and liabilities of each sub-fund are segregated by law. The prospectus and periodic reports are prepared for Impax Funds (Ireland) plc at umbrella level. You may switch your shares in the Fund to shares in other sub-funds in which you are eligible to invest. Further information is available in the prospectus in the section "Subscriptions, Tranfers and Redemptions" under the heading "Conversion of Shares".

Objectives: The Fund aims to generate long term capital growth, investing mainly in the shares of publicly quoted companies that conduct their business in the Asia Pacific Region and that provide, utilise, implement or advise upon technology-based systems, products or services in environmental markets. We define environmental markets as:

- Alternative Energy;
- Energy Management & Efficiency;
- Transport Solutions;
- Sustainable Food & Agriculture;
- Water Infrastructure & Technologies;
- Resource Efficiency & Waste Management;
- Digital Infrastructure; and
- Environmental Services & Resources.

The Fund invests mainly in China, Hong Kong, Taiwan, Japan, South Korea, India, Australia, New Zealand, Singapore, Malaysia, the Philippines, and Thailand. Most of these countries are classified as emerging markets, regions of the world that are typically still developing their economies.

Investments will be made on a "long-only" basis and will be predominantly in equity securities. The Fund may utilise equity-linked notes providing economic exposure to underlying shares or securities when it is considered to be impracticable or not in the best interests of the Fund to invest directly in those shares or securities. In particular Impax Asset Management Limited (the "Investment Manager") expects the Fund's investments to include Participatory Notes in order to gain economic exposure to shares and securities in the Indian and Chinese "A" stock markets.

The Investment Manager adds rigorous environment, social and corporate governance analysis for risk management.

Any income the Fund generates for this share class will be reinvested to grow the value of your investment. The Fund is actively managed and is not managed in reference to a benchmark.

You can buy and redeem shares on any day excluding Saturday and Sunday on which banks are normally open for business in Dublin and London. During periods of continuous net subscriptions, an additional charge (anti-dilution levy— maximum 1%) may be payable to cover the costs incurred by the Fund in redeeming investments in the underlying property of the Fund.


In addition to describing the Sterling "A" Accumulation Shares (IE00B3MGK730), this Key Information Document may also be used as a representative for the Fund's US Dollar "A" Accumulation Shares (IE00B3PSB281), NOK "A" Accumulation Shares (IE00B3MFHV32) and Sterling "M" Accumul

Intended Retail Investors: A typical investor in the Fund may be an investor with a medium to long term investment horizon who considers investment in the Fund as a convenient way of seeking to achieve total return through growth of capital and current income through an exposure primarily to equity securities.

WHAT ARE THE RISKS AND WHAT COULD I GET IN RETURN?

RISK INDICATOR

The summary risk indicator is a guide to the level of risk of this product compared to other products. It shows how likely it is that the product will lose money because of movements in the markets or because we are not able to pay you.





The risk indicator assumes you keep the product for 5 years. The actual risk can vary significantly if you cash in at an early stage and you may get back less. You may not be able to cash in early. You may not be able to sell your product easily or you may have to sell at a price that significantly impacts on how much you get back.

We have classified this product as 4 out of 7, which is a medium risk class. This rates the potential losses from future performance at a medium level, and poor market conditions could impact our capacity to pay you.

Be aware of currency risk. In some circumstances, you may receive payments in a different currency, so the final return you will get may depend on the exchange rate between the two currencies. This risk is not considered in the indicator shown above.

In addition to the risks captured by the indicator, an extended discussion of the risks associated with an investment in the Fund is set out in the Prospectus and in the Fund supplement to the Prospectus.

This product does not include any protection from future market performance so you could lose some or all of your investment.

PERFORMANCE SCENARIOS

What you will get from this product depends on future market performance. Market developments in the future are uncertain and cannot be accurately predicted.

The unfavourable, moderate, and favourable scenarios shown are illustrations using the worst, average, and best performance of the product over the last 10 years. Markets could develop very differently in the future.

The stress scenario shows what you might get back in extreme market circumstances.

RECOMMENDED HOLDING PERIOD: 5 YEARS		1 YEAR	5 YEARS (RECOMMENDED HOLDING
INVESTMENT 10,000 G	BP		PERIOD)
SCENARIOS			
MINIMUM	There is no minimum guaranteed retur	n. You could lose some or all of	your investment.
STRESS	What you might get back after costs	4,620 GBP	3,690 GBP
	Average return each year	-53.80%	-18.09%
UNFAVOURABLE	What you might get back after costs	8,360 GBP	7,870 GBP
	Average return each year	-16.38%	-4.69%
MODERATE	What you might get back after costs	10,230 GBP	13,860 GBP
Average return each year		2.34%	6.75%
FAVOURABLE	What you might get back after costs	15,190 GBP	24,260 GBP
	Average return each year	51.85%	19.39%

The unfavourable scenario occurred for an investment Benchmark between 2021 and 2024. The moderate scenario occurred for an investment Benchmark between 2018 and 2023. The favourable scenario occurred for an investment Benchmark between 2016 and 2021.

The figures shown include all the costs of the product itself, but may not include all the costs that you pay to your advisor or distributor. The figures do not take into account your personal tax situation, which may also affect how much you get back.

WHAT HAPPENS IF IMPAX ASSET MANAGEMENT IRELAND LIMITED IS UNABLE TO PAY OUT?

J.P. Morgan SE – Dublin Branch (the "Depositary") will perform safekeeping duties for the Fund's assets. In the event of the insolvency of the PRIIP Manufacturer (Impax Asset Management Ireland Limited), the Fund's assets in the safekeeping of the Depositary will not be affected. However, in the event of the Depositary's insolvency, or someone acting on its behalf, the Fund may suffer a financial loss. However, this risk is mitigated to a certain extent by the fact the Depositary is required by law and regulation to segregate its own assets from the assets of the Fund. The Depositary will also be liable to the Fund and the investors for any loss arising from its negligent or intentional failure properly to fulfil its obligations (subject to certain limitations). There is no compensation or guarantee scheme in place which may offset all, or any of, this loss.

The person advising on or selling you this product may charge you other costs. If so, this person will provide you with information about these costs and how they affect your investment.

COSTS OVER TIME

The tables show the amounts that are taken from your investment to cover different types of costs. These amounts depend on how much you invest, how long you hold the product and how well the product performs. The amounts shown here are illustrations based on an example investment amount and different possible investment periods.

We have assumed:

- In the first year you would get back the amount that you invested (0% annual return). For the other holding periods we have assumed the product performs as shown in the moderate scenario.
- GBP 10,000 is invested.

INVESTMENT 10,000 GBP	IF YOU EXIT AFTER	IF YOU EXIT AFTER
SCENARIOS	1 YEAR	5 YEARS
TOTAL COSTS ANNUAL COST IMPACT (*)	154 GBP 1.54%	902 GBP 1.35% each year

(*) This illustrates how costs reduce your return each year over the holding period. For example it shows that if you exit at the recommended holding period your average return per year is projected to be 8.10% before costs and 6.75% after costs. We may share part of the costs with the person selling you the product to cover the services they provide to you. They will inform you of the amount.

COMPOSITION OF COSTS

		IF YOU EXIT AFTER 1 YEAR	
ONE-OFF COSTS UPON ENTRY OR EXIT			
ENTRY COSTS	We do not charge an entry fee for this product.	0 GBP	
EXIT COSTS	We do not charge an exit fee for this product.	0 GBP	
ONGOING COSTS TAKEN EACH YEAR			
MANAGEMENT FEES AND OTHER ADMINISTRATIVE OR OPERATING COSTS	1.22% of the value of your investment per year. This is an estimate based on actual costs over the last year.	122 GBP	
TRANSACTION COSTS	0.32% of the value of your investment per year. This is an estimate of the costs incurred when we buy and sell the underlying investments for the product. The actual amount will vary depending on how much we buy and sell.	32 GBP	
INCIDENTAL COSTS TAKEN UNDER SPECIFIC CONDITIONS			
PERFORMANCE FEES	There is no performance fee for this product.	0 GBP	

HOW LONG SHOULD I HOLD IT AND CAN I TAKE MONEY OUT EARLY?

Recommended holding period: 5 years.

The Fund is designed to deliver capital appreciation over a medium to long-term investment horizon and with a medium level of risk You can redeem your shares on a daily basis with no penalty. There is a greater likelihood of getting back less than the amount you invested if you redeem your shares before the end of the recommended holding period than if you hold them for the recommended holding period.

HOW CAN I COMPLAIN?

Complaints concerning the operation of the marketing of the Fund may be referred by email to complaints@impaxam.com, by telephone to +353 (0) 1 592 1413 or by post to Complaints Management Function, Impax Asset Management Ireland Limited, c/o J.P. Morgan Administration Services (Ireland) Limited, 200 Capital Dock, 79 Sir John Rogerson's Quay, Dublin 2, D02 RK57, Ireland. For further information please see https://impaxam.com/complaints.

OTHER RELEVANT INFORMATION

The Manager's remuneration policy, including, but not limited to, a description of how remuneration and benefits are calculated, information about the remuneration committee and the identity of persons responsible for awarding the remuneration and benefits, is available on the Manager's website, www.impaxam.com and a paper copy of such remuneration policy is available to investors free of charge upon request.

Performance is shown for full calendar years since this share class was launched in 2010 and can be found with the previous monthly performance scenario calculations at https://swift.zeidlerlegalservices.com/priip-info/impax-funds-ireland-plc.



Purpose

This document provides you with key information about this investment product. It is not marketing material. The information is required by law to help you understand the nature, risks, costs, potential gains and losses of this product and to help you compare it with other products.

PRODUCT

Impax Asian Environmental Markets (Ireland) Fund Sterling "A" Distribution Shares

Impax Asian Environmental Markets (Ireland) Fund is a sub-fund of Impax Funds (Ireland) plc

MANUFACTURER: Impax Asset Management Ireland Limited

ISIN: IE00BJKWYS48

WEBSITE: www.impaxam.com

TELEPHONE NUMBER: +353 (0) 1 592 1413

COMPETENT AUTHORITY: The Central Bank of Ireland is responsible for supervising Impax Asset Management Ireland Limited in

relation to this Key Information Document

MANAGEMENT COMPANY: Impax Asset Management Ireland Limited

Authorised in: This PRIIP is authorised in Ireland

ISSUED ON: 16/09/2024

WHAT IS THIS PRODUCT?

Type: Impax Asian Environmental Markets (Ireland) Fund (the "Fund") is a sub-fund of Impax Funds (Ireland) plc, an open-ended investment company with variable capital incorporated in Ireland with registered number 393658. Impax Funds (Ireland) plc is authorised by the Central Bank of Ireland as an umbrella fund with segregated liability between sub-funds and as an undertaking for collective investment in transferable securities pursuant to the European Communities (Undertakings for Collective Investment in Transferable Securities) Regulations 2011, as amended. Segregated liability between sub-funds means that the assets and liabilities of each sub-fund are segregated by law. The prospectus and periodic reports are prepared for Impax Funds (Ireland) plc at umbrella level. You may switch your shares in the Fund to shares in other sub-funds in which you are eligible to invest. Further information is available in the prospectus in the section "Subscriptions, Tranfers and Redemptions" under the heading "Conversion of Shares".

Objectives: The Fund aims to generate long term capital growth, investing mainly in the shares of publicly quoted companies that conduct their business in the Asia Pacific Region and that provide, utilise, implement or advise upon technology-based systems, products or services in environmental markets. We define environmental markets as:

- Alternative Energy;
- Energy Management & Efficiency;
- Transport Solutions;
- Sustainable Food & Agriculture;
- Water Infrastructure & Technologies;
- Resource Efficiency & Waste Management;
- Digital Infrastructure; and
- Environmental Services & Resources.

The Fund invests mainly in China, Hong Kong, Taiwan, Japan, South Korea, India, Australia, New Zealand, Singapore, Malaysia, the Philippines, and Thailand. Most of these countries are classified as emerging markets, regions of the world that are typically still developing their economies.

Investments will be made on a "long-only" basis and will be predominantly in equity securities. The Fund may utilise equity-linked notes providing economic exposure to underlying shares or securities when it is considered to be impracticable or not in the best interests of the Fund to invest directly in those shares or securities. In particular Impax Asset Management Limited (the "Investment Manager") expects the Fund's investments to include Participatory Notes in order to gain economic exposure to shares and securities in the Indian and Chinese "A" stock markets.

The Investment Manager adds rigorous environment, social and corporate governance analysis for risk management.

The Fund may declare dividends semi-annually on the following dates: 1 January and 1 July. The Fund is actively managed and is not managed in reference to a benchmark

You can buy and redeem shares on any day excluding Saturday and Sunday on which banks are normally open for business in Dublin and London. During periods of continuous net subscriptions, an additional charge (anti-dilution levy– maximum 1%) may be payable to cover the costs incurred by the Fund in redeeming investments in the underlying property of the Fund.


In addition to describing the Sterling "A" Distribution Shares (IEO0BJKWYS48), this Key Information Document may also be used as a representative for the Fund's US Dollar "A" Distribution Shares (IE00BJKWYV76), NOK "A" Distribution Shares (IE000BJKWYT54).

Intended Retail Investors: A typical investor in the Fund may be an investor with a medium to long term investment horizon who considers investment in the Fund as a convenient way of seeking to achieve total return through growth of capital and current income through an exposure primarily to equity securities.

WHAT ARE THE RISKS AND WHAT COULD I GET IN RETURN?

RISK INDICATOR

The summary risk indicator is a guide to the level of risk of this product compared to other products. It shows how likely it is that the product will lose money because of movements in the markets or because we are not able to pay you.





The risk indicator assumes you keep the product for 5 years. The actual risk can vary significantly if you cash in at an early stage and you may get back less. You may not be able to cash in early. You may not be able to sell your product easily or you may have to sell at a price that significantly impacts on how much you get back.

We have classified this product as 4 out of 7, which is a medium risk class. This rates the potential losses from future performance at a medium level, and poor market conditions could impact our capacity to pay you.

Be aware of currency risk. In some circumstances, you may receive payments in a different currency, so the final return you will get may depend on the exchange rate between the two currencies. This risk is not considered in the indicator shown above.

In addition to the risks captured by the indicator, an extended discussion of the risks associated with an investment in the Fund is set out in the Prospectus and in the Fund supplement to the Prospectus.

This product does not include any protection from future market performance so you could lose some or all of your investment.

PERFORMANCE SCENARIOS

What you will get from this product depends on future market performance. Market developments in the future are uncertain and cannot be accurately predicted.

The unfavourable, moderate, and favourable scenarios shown are illustrations using the worst, average, and best performance of the product over the last 10 years. Markets could develop very differently in the future.

The stress scenario shows what you might get back in extreme market circumstances.

RECOMMENDED HOLDING PERIOD: 5 YEARS		1 YEAR	5 YEARS (RECOMMENDED HOLDING
INVESTMENT 10,000 G	BP		PERIOD)
SCENARIOS			
MINIMUM	There is no minimum guaranteed retur	n. You could lose some or all of	your investment.
STRESS	What you might get back after costs	4,620 GBP	3,690 GBP
	Average return each year	-53.80%	-18.09%
UNFAVOURABLE	What you might get back after costs	8,360 GBP	7,870 GBP
	Average return each year	-16.38%	-4.69%
MODERATE	What you might get back after costs	10,230 GBP	13,860 GBP
Average return each year		2.34%	6.75%
FAVOURABLE	What you might get back after costs	15,190 GBP	24,260 GBP
	Average return each year	51.85%	19.39%

The unfavourable scenario occurred for an investment Benchmark between 2021 and 2024. The moderate scenario occurred for an investment Benchmark between 2018 and 2023. The favourable scenario occurred for an investment Benchmark between 2016 and 2021.

The figures shown include all the costs of the product itself, but may not include all the costs that you pay to your advisor or distributor. The figures do not take into account your personal tax situation, which may also affect how much you get back.

WHAT HAPPENS IF IMPAX ASSET MANAGEMENT IRELAND LIMITED IS UNABLE TO PAY OUT?

J.P. Morgan SE – Dublin Branch (the "Depositary") will perform safekeeping duties for the Fund's assets. In the event of the insolvency of the PRIIP Manufacturer (Impax Asset Management Ireland Limited), the Fund's assets in the safekeeping of the Depositary will not be affected. However, in the event of the Depositary's insolvency, or someone acting on its behalf, the Fund may suffer a financial loss. However, this risk is mitigated to a certain extent by the fact the Depositary is required by law and regulation to segregate its own assets from the assets of the Fund. The Depositary will also be liable to the Fund and the investors for any loss arising from its negligent or intentional failure properly to fulfil its obligations (subject to certain limitations). There is no compensation or guarantee scheme in place which may offset all, or any of, this loss.

The person advising on or selling you this product may charge you other costs. If so, this person will provide you with information about these costs and how they affect your investment.

COSTS OVER TIME

The tables show the amounts that are taken from your investment to cover different types of costs. These amounts depend on how much you invest, how long you hold the product and how well the product performs. The amounts shown here are illustrations based on an example investment amount and different possible investment periods.

We have assumed:

- In the first year you would get back the amount that you invested (0% annual return). For the other holding periods we have assumed the product performs as shown in the moderate scenario.
- GBP 10,000 is invested.

INVESTMENT 10,000 GBP	IF YOU EXIT AFTER	IF YOU EXIT AFTER
SCENARIOS	1 YEAR	5 YEARS
TOTAL COSTS ANNUAL COST IMPACT (*)	154 GBP 1.54%	902 GBP 1.35% each year

(*) This illustrates how costs reduce your return each year over the holding period. For example it shows that if you exit at the recommended holding period your average return per year is projected to be 8.10% before costs and 6.75% after costs. We may share part of the costs with the person selling you the product to cover the services they provide to you. They will inform you of the amount.

COMPOSITION OF COSTS

		IF YOU EXIT AFTER 1 YEAR	
ONE-OFF COSTS UPON ENTRY OR EXIT			
ENTRY COSTS	We do not charge an entry fee for this product.	0 GBP	
EXIT COSTS	We do not charge an exit fee for this product.	0 GBP	
ONGOING COSTS TAKEN EACH YEAR			
MANAGEMENT FEES AND OTHER ADMINISTRATIVE OR OPERATING COSTS	1.22% of the value of your investment per year. This is an estimate based on actual costs over the last year.	122 GBP	
TRANSACTION COSTS	0.32% of the value of your investment per year. This is an estimate of the costs incurred when we buy and sell the underlying investments for the product. The actual amount will vary depending on how much we buy and sell.	32 GBP	
INCIDENTAL COSTS TAKEN UNDER SPECIFIC CONDITIONS			
PERFORMANCE FEES	There is no performance fee for this product.	0 GBP	

HOW LONG SHOULD I HOLD IT AND CAN I TAKE MONEY OUT EARLY?

Recommended holding period: 5 years.

The Fund is designed to deliver capital appreciation over a medium to long-term investment horizon and with a medium level of risk You can redeem your shares on a daily basis with no penalty. There is a greater likelihood of getting back less than the amount you invested if you redeem your shares before the end of the recommended holding period than if you hold them for the recommended holding period.

HOW CAN I COMPLAIN?

Complaints concerning the operation of the marketing of the Fund may be referred by email to complaints@impaxam.com, by telephone to +353 (0) 1 592 1413 or by post to Complaints Management Function, Impax Asset Management Ireland Limited, c/o J.P. Morgan Administration Services (Ireland) Limited, 200 Capital Dock, 79 Sir John Rogerson's Quay, Dublin 2, D02 RK57, Ireland. For further information please see https://impaxam.com/complaints.

OTHER RELEVANT INFORMATION

The Manager's remuneration policy, including, but not limited to, a description of how remuneration and benefits are calculated, information about the remuneration committee and the identity of persons responsible for awarding the remuneration and benefits, is available on the Manager's website, www.impaxam.com and a paper copy of such remuneration policy is available to investors free of charge upon request.

This share class is not yet launched and there is no full calendar years performance. The previous monthly performance scenario calculations can be found at https://swift.zeidlerlegalservices.com/priip-info/impax-funds-ireland-plc.



Purpose

This document provides you with key information about this investment product. It is not marketing material. The information is required by law to help you understand the nature, risks, costs, potential gains and losses of this product and to help you compare it with other products.

PRODUCT

Impax Asian Environmental Markets (Ireland) Fund Sterling "B" Accumulation Shares

Impax Asian Environmental Markets (Ireland) Fund is a sub-fund of Impax Funds (Ireland) plc

MANUFACTURER: Impax Asset Management Ireland Limited

ISIN: IE00B3PM1976

WEBSITE: www.impaxam.com

TELEPHONE NUMBER: +353 (0) 1 592 1413

COMPETENT AUTHORITY: The Central Bank of Ireland is responsible for supervising Impax Asset Management Ireland Limited in

relation to this Key Information Document

MANAGEMENT COMPANY: Impax Asset Management Ireland Limited

Authorised in: This PRIIP is authorised in Ireland

ISSUED ON: 16/09/2024

WHAT IS THIS PRODUCT?

Type: Impax Asian Environmental Markets (Ireland) Fund (the "Fund") is a sub-fund of Impax Funds (Ireland) plc, an open-ended investment company with variable capital incorporated in Ireland with registered number 393658. Impax Funds (Ireland) plc is authorised by the Central Bank of Ireland as an umbrella fund with segregated liability between sub-funds and as an undertaking for collective investment in transferable securities pursuant to the European Communities (Undertakings for Collective Investment in Transferable Securities) Regulations 2011, as amended. Segregated liability between sub-funds means that the assets and liabilities of each sub-fund are segregated by law. The prospectus and periodic reports are prepared for Impax Funds (Ireland) plc at umbrella level. You may switch your shares in the Fund to shares in other sub-funds in which you are eligible to invest. Further information is available in the prospectus in the section "Subscriptions, Tranfers and Redemptions" under the heading "Conversion of Shares".

Objectives: The Fund aims to generate long term capital growth, investing mainly in the shares of publicly quoted companies that conduct their business in the Asia Pacific Region and that provide, utilise, implement or advise upon technology-based systems, products or services in environmental markets. We define environmental markets as:

- Alternative Energy;
- Energy Management & Efficiency;
- Transport Solutions;
- Sustainable Food & Agriculture;
- Water Infrastructure & Technologies;
- Resource Efficiency & Waste Management;
- Digital Infrastructure; and
- Environmental Services & Resources.

The Fund invests mainly in China, Hong Kong, Taiwan, Japan, South Korea, India, Australia, New Zealand, Singapore, Malaysia, the Philippines, and Thailand. Most of these countries are classified as emerging markets, regions of the world that are typically still developing their economies.

Investments will be made on a "long-only" basis and will be predominantly in equity securities. The Fund may utilise equity-linked notes providing economic exposure to underlying shares or securities when it is considered to be impracticable or not in the best interests of the Fund to invest directly in those shares or securities. In particular Impax Asset Management Limited (the "Investment Manager") expects the Fund's investments to include Participatory Notes in order to gain economic exposure to shares and securities in the Indian and Chinese "A" stock markets.

The Investment Manager adds rigorous environment, social and corporate governance analysis for risk management.

Any income the Fund generates for this share class will be reinvested to grow the value of your investment. The Fund is actively managed and is not managed in reference to a benchmark.

You can buy and redeem shares on any day excluding Saturday and Sunday on which banks are normally open for business in Dublin and London. During periods of continuous net subscriptions, an additional charge (anti-dilution levy— maximum 1%) may be payable to cover the costs incurred by the Fund in redeeming investments in the underlying property of the Fund.


In addition to describing the Sterling "B" Accumulation Shares (IE00B3PM1976), this Key Information Document may also be used as a representative for the Fund's US Dollar "B" Accumulation Shares (IE00B3N10L11), NOK "B" Accumulation Shares (IE00D3MKB160).

Intended Retail Investors: A typical investor in the Fund may be an investor with a medium to long term investment horizon who considers investment in the Fund as a convenient way of seeking to achieve total return through growth of capital and current income through an exposure primarily to equity securities.

WHAT ARE THE RISKS AND WHAT COULD I GET IN RETURN?

RISK INDICATOR

The summary risk indicator is a guide to the level of risk of this product compared to other products. It shows how likely it is that the product will lose money because of movements in the markets or because we are not able to pay you.





The risk indicator assumes you keep the product for 5 years. The actual risk can vary significantly if you cash in at an early stage and you may get back less. You may not be able to cash in early. You may not be able to sell your product easily or you may have to sell at a price that significantly impacts on how much you get back.

We have classified this product as 4 out of 7, which is a medium risk class. This rates the potential losses from future performance at a medium level, and poor market conditions could impact our capacity to pay you.

Be aware of currency risk. In some circumstances, you may receive payments in a different currency, so the final return you will get may depend on the exchange rate between the two currencies. This risk is not considered in the indicator shown above.

In addition to the risks captured by the indicator, an extended discussion of the risks associated with an investment in the Fund is set out in the Prospectus and in the Fund supplement to the Prospectus.

This product does not include any protection from future market performance so you could lose some or all of your investment.

PERFORMANCE SCENARIOS

What you will get from this product depends on future market performance. Market developments in the future are uncertain and cannot be accurately predicted.

The unfavourable, moderate, and favourable scenarios shown are illustrations using the worst, average, and best performance of the product over the last 10 years. Markets could develop very differently in the future.

The stress scenario shows what you might get back in extreme market circumstances.

RECOMMENDED HOLDING PERIOD: 5 YEARS		1 YEAR	5 YEARS (RECOMMENDED HOLDING
INVESTMENT 10,000 GBF			PERIOD)
SCENARIOS			
MINIMUM	There is no minimum guaranteed retur	n. You could lose some or all of	your investment.
STRESS	What you might get back after costs	4,630 GBP	3,680 GBP
	Average return each year	-53.65%	-18.12%
UNFAVOURABLE	What you might get back after costs	8,300 GBP	7,580 GBP
	Average return each year	-17.03%	-5.40%
MODERATE	What you might get back after costs	10,200 GBP	13,610 GBP
Average return each year		1.99%	6.36%
FAVOURABLE	What you might get back after costs	15,190 GBP	24,070 GBP
	Average return each year	51.92%	19.20%

The unfavourable scenario occurred for an investment Benchmark between 2021 and 2024. The moderate scenario occurred for an investment Benchmark between 2017 and 2022. The favourable scenario occurred for an investment Benchmark between 2016 and 2021.

The figures shown include all the costs of the product itself, but may not include all the costs that you pay to your advisor or distributor. The figures do not take into account your personal tax situation, which may also affect how much you get back.

WHAT HAPPENS IF IMPAX ASSET MANAGEMENT IRELAND LIMITED IS UNABLE TO PAY OUT?

J.P. Morgan SE – Dublin Branch (the "Depositary") will perform safekeeping duties for the Fund's assets. In the event of the insolvency of the PRIIP Manufacturer (Impax Asset Management Ireland Limited), the Fund's assets in the safekeeping of the Depositary will not be affected. However, in the event of the Depositary's insolvency, or someone acting on its behalf, the Fund may suffer a financial loss. However, this risk is mitigated to a certain extent by the fact the Depositary is required by law and regulation to segregate its own assets from the assets of the Fund. The Depositary will also be liable to the Fund and the investors for any loss arising from its negligent or intentional failure properly to fulfil its obligations (subject to certain limitations).

The person advising on or selling you this product may charge you other costs. If so, this person will provide you with information about these costs and how they affect your investment.

COSTS OVER TIME

The tables show the amounts that are taken from your investment to cover different types of costs. These amounts depend on how much you invest, how long you hold the product and how well the product performs. The amounts shown here are illustrations based on an example investment amount and different possible investment periods.

We have assumed:

- In the first year you would get back the amount that you invested (0% annual return). For the other holding periods we have assumed the product performs as shown in the moderate scenario.
- GBP 10,000 is invested.

INVESTMENT 10,000 GBP	IF YOU EXIT AFTER	IF YOU EXIT AFTER
SCENARIOS	1 YEAR	5 YEARS
TOTAL COSTS ANNUAL COST IMPACT (*)	204 GBP 2.04%	1,198 GBP 1.81% each year

(*) This illustrates how costs reduce your return each year over the holding period. For example it shows that if you exit at the recommended holding period your average return per year is projected to be 8.17% before costs and 6.36% after costs. We may share part of the costs with the person selling you the product to cover the services they provide to you. They will inform you of the amount.

COMPOSITION OF COSTS

		IF YOU EXIT AFTER 1 YEAR		
ONE-OFF COSTS UPON ENTRY OR EXIT				
ENTRY COSTS	We do not charge an entry fee for this product.	0 GBP		
EXIT COSTS	We do not charge an exit fee for this product.	0 GBP		
ONGOING COSTS TAKEN EACH YEAR				
MANAGEMENT FEES AND OTHER ADMINISTRATIVE OR OPERATING COSTS	1.72% of the value of your investment per year. This is an estimate based on actual costs over the last year.	172 GBP		
TRANSACTION COSTS	0.32% of the value of your investment per year. This is an estimate of the costs incurred when we buy and sell the underlying investments for the product. The actual amount will vary depending on how much we buy and sell.	32 GBP		
INCIDENTAL COSTS TAKEN UNDER SPEC	INCIDENTAL COSTS TAKEN UNDER SPECIFIC CONDITIONS			
PERFORMANCE FEES	There is no performance fee for this product.	0 GBP		

HOW LONG SHOULD I HOLD IT AND CAN I TAKE MONEY OUT EARLY?

Recommended holding period: 5 years.

The Fund is designed to deliver capital appreciation over a medium to long-term investment horizon and with a medium level of risk You can redeem your shares on a daily basis with no penalty. There is a greater likelihood of getting back less than the amount you invested if you redeem your shares before the end of the recommended holding period than if you hold them for the recommended holding period.

HOW CAN I COMPLAIN?

Complaints concerning the operation of the marketing of the Fund may be referred by email to complaints@impaxam.com, by telephone to +353 (0) 1 592 1413 or by post to Complaints Management Function, Impax Asset Management Ireland Limited, c/o J.P. Morgan Administration Services (Ireland) Limited, 200 Capital Dock, 79 Sir John Rogerson's Quay, Dublin 2, D02 RK57, Ireland. For further information please see https://impaxam.com/complaints.

OTHER RELEVANT INFORMATION

The Manager's remuneration policy, including, but not limited to, a description of how remuneration and benefits are calculated, information about the remuneration committee and the identity of persons responsible for awarding the remuneration and benefits, is available on the Manager's website, www.impaxam.com and a paper copy of such remuneration policy is available to investors free of charge upon request.

Performance is shown for full calendar years since this share class was launched in 2010 and can be found with the previous monthly performance scenario calculations at https://swift.zeidlerlegalservices.com/priip-info/impax-funds-ireland-plc.



Purpose

This document provides you with key information about this investment product. It is not marketing material. The information is required by law to help you understand the nature, risks, costs, potential gains and losses of this product and to help you compare it with other products.

PRODUCT

Impax Asian Environmental Markets (Ireland) Fund Sterling "S" Accumulation Shares

Impax Asian Environmental Markets (Ireland) Fund is a sub-fund of Impax Funds (Ireland) plc

MANUFACTURER: Impax Asset Management Ireland Limited

ISIN: IE00BJKWZ148

WEBSITE: www.impaxam.com

TELEPHONE NUMBER: +353 (0) 1 592 1413

COMPETENT AUTHORITY: The Central Bank of Ireland is responsible for supervising Impax Asset Management Ireland Limited in

relation to this Key Information Document

MANAGEMENT COMPANY: Impax Asset Management Ireland Limited

Authorised in: This PRIIP is authorised in Ireland

ISSUED ON: 16/09/2024

WHAT IS THIS PRODUCT?

Type: Impax Asian Environmental Markets (Ireland) Fund (the "Fund") is a sub-fund of Impax Funds (Ireland) plc, an open-ended investment company with variable capital incorporated in Ireland with registered number 393658. Impax Funds (Ireland) plc is authorised by the Central Bank of Ireland as an umbrella fund with segregated liability between sub-funds and as an undertaking for collective investment in transferable securities pursuant to the European Communities (Undertakings for Collective Investment in Transferable Securities) Regulations 2011, as amended. Segregated liability between sub-funds means that the assets and liabilities of each sub-fund are segregated by law. The prospectus and periodic reports are prepared for Impax Funds (Ireland) plc at umbrella level. You may switch your shares in the Fund to shares in other sub-funds in which you are eligible to invest. Further information is available in the prospectus in the section "Subscriptions, Tranfers and Redemptions" under the heading "Conversion of Shares".

Objectives: The Fund aims to generate long term capital growth, investing mainly in the shares of publicly quoted companies that conduct their business in the Asia Pacific Region and that provide, utilise, implement or advise upon technology-based systems, products or services in environmental markets. We define environmental markets as:

- Alternative Energy;
- Energy Management & Efficiency;
- Transport Solutions;
- Sustainable Food & Agriculture;
- Water Infrastructure & Technologies;
- Resource Efficiency & Waste Management;
- Digital Infrastructure; and
- Environmental Services & Resources.

The Fund invests mainly in China, Hong Kong, Taiwan, Japan, South Korea, India, Australia, New Zealand, Singapore, Malaysia, the Philippines, and Thailand. Most of these countries are classified as emerging markets, regions of the world that are typically still developing their economies.

Investments will be made on a "long-only" basis and will be predominantly in equity securities. The Fund may utilise equity-linked notes providing economic exposure to underlying shares or securities when it is considered to be impracticable or not in the best interests of the Fund to invest directly in those shares or securities. In particular Impax Asset Management Limited (the "Investment Manager") expects the Fund's investments to include Participatory Notes in order to gain economic exposure to shares and securities in the Indian and Chinese "A" stock markets.

The Investment Manager adds rigorous environment, social and corporate governance analysis for risk management.

Any income the Fund generates for this share class will be reinvested to grow the value of your investment. The Fund is actively managed and is not managed in reference to a benchmark.

You can buy and redeem shares on any day excluding Saturday and Sunday on which banks are normally open for business in Dublin and London. During periods of continuous net subscriptions, an additional charge (anti-dilution levy– maximum 1%) may be payable to cover the costs incurred by the Fund in redeeming investments in the underlying property of the Fund.


In addition to describing the Sterling "S" Accumulation Shares (IEO0BJKWZ148), this Key Information Document may also be used as a representative for the Fund's US Dollar "S" Accumulation Shares (IEO0BJKWZ585), NOK "S" Accumulation Shares (IEO00700X7T2), JPY "S" Accumulation Shares (IEO00K1SOL04) and Euro "S" Accumulation Shares (IEO0BJKWZ361).

Intended Retail Investors: A typical investor in the Fund may be an investor with a medium to long term investment horizon who considers investment in the Fund as a convenient way of seeking to achieve total return through growth of capital and current income through an exposure primarily to equity securities.

WHAT ARE THE RISKS AND WHAT COULD I GET IN RETURN?

RISK INDICATOR

The summary risk indicator is a guide to the level of risk of this product compared to other products. It shows how likely it is that the product will lose money because of movements in the markets or because we are not able to pay you.





The risk indicator assumes you keep the product for 5 years. The actual risk can vary significantly if you cash in at an early stage and you may get back less. You may not be able to cash in early. You may not be able to sell your product easily or you may have to sell at a price that significantly impacts on how much you get back.

We have classified this product as 4 out of 7, which is a medium risk class. This rates the potential losses from future performance at a medium level, and poor market conditions could impact our capacity to pay you.

Be aware of currency risk. In some circumstances, you may receive payments in a different currency, so the final return you will get may depend on the exchange rate between the two currencies. This risk is not considered in the indicator shown above.

In addition to the risks captured by the indicator, an extended discussion of the risks associated with an investment in the Fund is set out in the Prospectus and in the Fund supplement to the Prospectus.

This product does not include any protection from future market performance so you could lose some or all of your investment.

PERFORMANCE SCENARIOS

What you will get from this product depends on future market performance. Market developments in the future are uncertain and cannot be accurately predicted.

The unfavourable, moderate, and favourable scenarios shown are illustrations using the worst, average, and best performance of the product over the last 10 years. Markets could develop very differently in the future.

The stress scenario shows what you might get back in extreme market circumstances.

RECOMMENDED HOLDING PERIOD: 5 YEARS		1 YEAR	5 YEARS (RECOMMENDED HOLDING
INVESTMENT 10,000 G	ВР		PERIOD)
SCENARIOS			
MINIMUM	There is no minimum guaranteed retur	n. You could lose some or all of	your investment.
STRESS	What you might get back after costs	4,620 GBP	3,690 GBP
	Average return each year	-53.80%	-18.09%
UNFAVOURABLE	What you might get back after costs	8,400 GBP	8,000 GBP
	Average return each year	-15.95%	-4.37%
MODERATE	What you might get back after costs	10,230 GBP	13,960 GBP
Average return each year		2.34%	6.90%
FAVOURABLE	What you might get back after costs	15,190 GBP	24,260 GBP
	Average return each year	51.85%	19.39%

The unfavourable scenario occurred for an investment Benchmark between 2019 and 2024. The moderate scenario occurred for an investment Benchmark between 2017 and 2022. The favourable scenario occurred for an investment Benchmark between 2016 and 2021.

The figures shown include all the costs of the product itself, but may not include all the costs that you pay to your advisor or distributor. The figures do not take into account your personal tax situation, which may also affect how much you get back.

WHAT HAPPENS IF IMPAX ASSET MANAGEMENT IRELAND LIMITED IS UNABLE TO PAY OUT?

J.P. Morgan SE – Dublin Branch (the "Depositary") will perform safekeeping duties for the Fund's assets. In the event of the insolvency of the PRIIP Manufacturer (Impax Asset Management Ireland Limited), the Fund's assets in the safekeeping of the Depositary will not be affected. However, in the event of the Depositary's insolvency, or someone acting on its behalf, the Fund may suffer a financial loss. However, this risk is mitigated to a certain extent by the fact the Depositary is required by law and regulation to segregate its own assets from the assets of the Fund. The Depositary will also be liable to the Fund and the investors for any loss arising from its negligent or intentional failure properly to fulfil its obligations (subject to certain limitations). There is no compensation or guarantee scheme in place which may offset all, or any of, this loss.

The person advising on or selling you this product may charge you other costs. If so, this person will provide you with information about these costs and how they affect your investment.

COSTS OVER TIME

The tables show the amounts that are taken from your investment to cover different types of costs. These amounts depend on how much you invest, how long you hold the product and how well the product performs. The amounts shown here are illustrations based on an example investment amount and different possible investment periods.

We have assumed:

- In the first year you would get back the amount that you invested (0% annual return). For the other holding periods we have assumed the product performs as shown in the moderate scenario.
- GBP 10,000 is invested.

INVESTMENT 10,000 GBP	IF YOU EXIT AFTER	IF YOU EXIT AFTER
SCENARIOS	1 YEAR	5 YEARS
TOTAL COSTS ANNUAL COST IMPACT (*)	99 GBP 0.99%	575 GBP 0.87% each year

(*) This illustrates how costs reduce your return each year over the holding period. For example it shows that if you exit at the recommended holding period your average return per year is projected to be 7.76% before costs and 6.90% after costs. We may share part of the costs with the person selling you the product to cover the services they provide to you. They will inform you of the amount.

COMPOSITION OF COSTS

		IF YOU EXIT AFTER 1 YEAR		
ONE-OFF COSTS UPON ENTRY OR EXIT				
ENTRY COSTS	We do not charge an entry fee for this product.	0 GBP		
EXIT COSTS	We do not charge an exit fee for this product.	0 GBP		
ONGOING COSTS TAKEN EACH YEAR				
MANAGEMENT FEES AND OTHER ADMINISTRATIVE OR OPERATING COSTS	0.67% of the value of your investment per year. This is an estimate based on actual costs over the last year.	67 GBP		
TRANSACTION COSTS	0.32% of the value of your investment per year. This is an estimate of the costs incurred when we buy and sell the underlying investments for the product. The actual amount will vary depending on how much we buy and sell.	32 GBP		
INCIDENTAL COSTS TAKEN UNDER SPEC	INCIDENTAL COSTS TAKEN UNDER SPECIFIC CONDITIONS			
PERFORMANCE FEES	There is no performance fee for this product.	0 GBP		

HOW LONG SHOULD I HOLD IT AND CAN I TAKE MONEY OUT EARLY?

Recommended holding period: 5 years.

The Fund is designed to deliver capital appreciation over a medium to long-term investment horizon and with a medium level of risk You can redeem your shares on a daily basis with no penalty. There is a greater likelihood of getting back less than the amount you invested if you redeem your shares before the end of the recommended holding period than if you hold them for the recommended holding period.

HOW CAN I COMPLAIN?

Complaints concerning the operation of the marketing of the Fund may be referred by email to complaints@impaxam.com, by telephone to +353 (0) 1 592 1413 or by post to Complaints Management Function, Impax Asset Management Ireland Limited, c/o J.P. Morgan Administration Services (Ireland) Limited, 200 Capital Dock, 79 Sir John Rogerson's Quay, Dublin 2, D02 RK57, Ireland. For further information please see https://impaxam.com/complaints.

OTHER RELEVANT INFORMATION

The Manager's remuneration policy, including, but not limited to, a description of how remuneration and benefits are calculated, information about the remuneration committee and the identity of persons responsible for awarding the remuneration and benefits, is available on the Manager's website, www.impaxam.com and a paper copy of such remuneration policy is available to investors free of charge upon request.

Performance is shown for full calendar years since this share class was launched in 2020 and can be found with the previous monthly performance scenario calculations at https://swift.zeidlerlegalservices.com/priip-info/impax-funds-ireland-plc.



Purpose

This document provides you with key information about this investment product. It is not marketing material. The information is required by law to help you understand the nature, risks, costs, potential gains and losses of this product and to help you compare it with other products.

PRODUCT

Impax Asian Environmental Markets (Ireland) Fund Sterling "S" Distribution Shares

Impax Asian Environmental Markets (Ireland) Fund is a sub-fund of Impax Funds (Ireland) plc

MANUFACTURER: Impax Asset Management Ireland Limited

ISIN: IE00BJKWZ254

WEBSITE: www.impaxam.com

TELEPHONE NUMBER: +353 (0) 1 592 1413

COMPETENT AUTHORITY: The Central Bank of Ireland is responsible for supervising Impax Asset Management Ireland Limited in

relation to this Key Information Document

MANAGEMENT COMPANY: Impax Asset Management Ireland Limited

Authorised in: This PRIIP is authorised in Ireland

ISSUED ON: 16/09/2024

WHAT IS THIS PRODUCT?

Type: Impax Asian Environmental Markets (Ireland) Fund (the "Fund") is a sub-fund of Impax Funds (Ireland) plc, an open-ended investment company with variable capital incorporated in Ireland with registered number 393658. Impax Funds (Ireland) plc is authorised by the Central Bank of Ireland as an umbrella fund with segregated liability between sub-funds and as an undertaking for collective investment in transferable securities pursuant to the European Communities (Undertakings for Collective Investment in Transferable Securities) Regulations 2011, as amended. Segregated liability between sub-funds means that the assets and liabilities of each sub-fund are segregated by law. The prospectus and periodic reports are prepared for Impax Funds (Ireland) plc at umbrella level. You may switch your shares in the Fund to shares in other sub-funds in which you are eligible to invest. Further information is available in the prospectus in the section "Subscriptions, Tranfers and Redemptions" under the heading "Conversion of Shares".

Objectives: The Fund aims to generate long term capital growth, investing mainly in the shares of publicly quoted companies that conduct their business in the Asia Pacific Region and that provide, utilise, implement or advise upon technology-based systems, products or services in environmental markets. We define environmental markets as:

- Alternative Energy;
- Energy Management & Efficiency;
- Transport Solutions;
- Sustainable Food & Agriculture;
- Water Infrastructure & Technologies;
- Resource Efficiency & Waste Management;
- Digital Infrastructure; and
- Environmental Services & Resources.

The Fund invests mainly in China, Hong Kong, Taiwan, Japan, South Korea, India, Australia, New Zealand, Singapore, Malaysia, the Philippines, and Thailand. Most of these countries are classified as emerging markets, regions of the world that are typically still developing their economies.

Investments will be made on a "long-only" basis and will be predominantly in equity securities. The Fund may utilise equity-linked notes providing economic exposure to underlying shares or securities when it is considered to be impracticable or not in the best interests of the Fund to invest directly in those shares or securities. In particular Impax Asset Management Limited (the "Investment Manager") expects the Fund's investments to include Participatory Notes in order to gain economic exposure to shares and securities in the Indian and Chinese "A" stock markets.

The Investment Manager adds rigorous environment, social and corporate governance analysis for risk management.

The Fund may declare dividends semi-annually on the following dates: 1 January and 1 July. The Fund is actively managed and is not managed in reference to a benchmark.

You can buy and redeem shares on any day excluding Saturday and Sunday on which banks are normally open for business in Dublin and London. During periods of continuous net subscriptions, an additional charge (anti-dilution levy– maximum 1%) may be payable to cover the costs incurred by the Fund in redeeming investments in the underlying property of the Fund.


In addition to describing the Sterling "S" Distribution Shares (IEO0BJKWZ254), this Key Information Document may also be used as a representative for the Fund's US Dollar "S" Distribution Shares (IE00BJKWZ692), NOK "S" Distribution Shares (IE000H6C7UK8), JPY "S" Distribution Shares (IE000H9RPU86) and Euro "S" Distribution Shares (IE00BJKWZ478).

Intended Retail Investors: A typical investor in the Fund may be an investor with a medium to long term investment horizon who considers investment in the Fund as a convenient way of seeking to achieve total return through growth of capital and current income through an exposure primarily to equity securities.

WHAT ARE THE RISKS AND WHAT COULD I GET IN RETURN?

RISK INDICATOR

The summary risk indicator is a guide to the level of risk of this product compared to other products. It shows how likely it is that the product will lose money because of movements in the markets or because we are not able to pay you.





The risk indicator assumes you keep the product for 5 years. The actual risk can vary significantly if you cash in at an early stage and you may get back less. You may not be able to cash in early. You may not be able to sell your product easily or you may have to sell at a price that significantly impacts on how much you get back.

We have classified this product as 4 out of 7, which is a medium risk class. This rates the potential losses from future performance at a medium level, and poor market conditions could impact our capacity to pay you.

Be aware of currency risk. In some circumstances, you may receive payments in a different currency, so the final return you will get may depend on the exchange rate between the two currencies. This risk is not considered in the indicator shown above.

In addition to the risks captured by the indicator, an extended discussion of the risks associated with an investment in the Fund is set out in the Prospectus and in the Fund supplement to the Prospectus.

This product does not include any protection from future market performance so you could lose some or all of your investment.

PERFORMANCE SCENARIOS

What you will get from this product depends on future market performance. Market developments in the future are uncertain and cannot be accurately predicted.

The unfavourable, moderate, and favourable scenarios shown are illustrations using the worst, average, and best performance of the product over the last 10 years. Markets could develop very differently in the future.

The stress scenario shows what you might get back in extreme market circumstances.

RECOMMENDED HOLDING PERIOD: 5 YEARS		1 YEAR	5 YEARS (RECOMMENDED HOLDING	
INVESTMENT 10,000 GBP			PERIOD)	
SCENARIOS				
MINIMUM	There is no minimum guaranteed retur	There is no minimum guaranteed return. You could lose some or all of your investment.		
STRESS	What you might get back after costs	4,620 GBP	3,690 GBP	
	Average return each year	-53.80%	-18.09%	
UNFAVOURABLE	What you might get back after costs	8,370 GBP	7,830 GBP	
	Average return each year	-16.35%	-4.77%	
MODERATE	What you might get back after costs	10,230 GBP	13,750 GBP	
	Average return each year	2.34%	6.58%	
FAVOURABLE	What you might get back after costs	15,190 GBP	24,260 GBP	
	Average return each year	51.85%	19.39%	

The unfavourable scenario occurred for an investment Benchmark between 2019 and 2024. The moderate scenario occurred for an investment Benchmark between 2017 and 2022. The favourable scenario occurred for an investment Benchmark between 2016 and 2021.

The figures shown include all the costs of the product itself, but may not include all the costs that you pay to your advisor or distributor. The figures do not take into account your personal tax situation, which may also affect how much you get back.

WHAT HAPPENS IF IMPAX ASSET MANAGEMENT IRELAND LIMITED IS UNABLE TO PAY OUT?

J.P. Morgan SE – Dublin Branch (the "Depositary") will perform safekeeping duties for the Fund's assets. In the event of the insolvency of the PRIIP Manufacturer (Impax Asset Management Ireland Limited), the Fund's assets in the safekeeping of the Depositary will not be affected. However, in the event of the Depositary's insolvency, or someone acting on its behalf, the Fund may suffer a financial loss. However, this risk is mitigated to a certain extent by the fact the Depositary is required by law and regulation to segregate its own assets from the assets of the Fund. The Depositary will also be liable to the Fund and the investors for any loss arising from its negligent or intentional failure properly to fulfil its obligations (subject to certain limitations). There is no compensation or guarantee scheme in place which may offset all, or any of, this loss.

The person advising on or selling you this product may charge you other costs. If so, this person will provide you with information about these costs and how they affect your investment.

COSTS OVER TIME

The tables show the amounts that are taken from your investment to cover different types of costs. These amounts depend on how much you invest, how long you hold the product and how well the product performs. The amounts shown here are illustrations based on an example investment amount and different possible investment periods.

We have assumed:

- In the first year you would get back the amount that you invested (0% annual return). For the other holding periods we have assumed the product performs as shown in the moderate scenario.
- GBP 10,000 is invested.

INVESTMENT 10,000 GBP	IF YOU EXIT AFTER	IF YOU EXIT AFTER
SCENARIOS	1 YEAR	5 YEARS
TOTAL COSTS ANNUAL COST IMPACT (*)	99 GBP 0.99%	572 GBP 0.87% each year

(*) This illustrates how costs reduce your return each year over the holding period. For example it shows that if you exit at the recommended holding period your average return per year is projected to be 7.46% before costs and 6.58% after costs. We may share part of the costs with the person selling you the product to cover the services they provide to you. They will inform you of the amount.

COMPOSITION OF COSTS

		IF YOU EXIT AFTER 1 YEAR	
ONE-OFF COSTS UPON ENTRY OR EXIT			
ENTRY COSTS	We do not charge an entry fee for this product.	0 GBP	
EXIT COSTS	We do not charge an exit fee for this product.	0 GBP	
ONGOING COSTS TAKEN EACH YEAR			
MANAGEMENT FEES AND OTHER ADMINISTRATIVE OR OPERATING COSTS	0.67% of the value of your investment per year. This is an estimate based on actual costs over the last year.	67 GBP	
TRANSACTION COSTS	0.32% of the value of your investment per year. This is an estimate of the costs incurred when we buy and sell the underlying investments for the product. The actual amount will vary depending on how much we buy and sell.	32 GBP	
INCIDENTAL COSTS TAKEN UNDER SPECIFIC CONDITIONS			
PERFORMANCE FEES	There is no performance fee for this product.	0 GBP	

HOW LONG SHOULD I HOLD IT AND CAN I TAKE MONEY OUT EARLY?

Recommended holding period: 5 years.

The Fund is designed to deliver capital appreciation over a medium to long-term investment horizon and with a medium level of risk You can redeem your shares on a daily basis with no penalty. There is a greater likelihood of getting back less than the amount you invested if you redeem your shares before the end of the recommended holding period than if you hold them for the recommended holding period.

HOW CAN I COMPLAIN?

Complaints concerning the operation of the marketing of the Fund may be referred by email to complaints@impaxam.com, by telephone to +353 (0) 1 592 1413 or by post to Complaints Management Function, Impax Asset Management Ireland Limited, c/o J.P. Morgan Administration Services (Ireland) Limited, 200 Capital Dock, 79 Sir John Rogerson's Quay, Dublin 2, D02 RK57, Ireland. For further information please see https://impaxam.com/complaints.

OTHER RELEVANT INFORMATION

The Manager's remuneration policy, including, but not limited to, a description of how remuneration and benefits are calculated, information about the remuneration committee and the identity of persons responsible for awarding the remuneration and benefits, is available on the Manager's website, www.impaxam.com and a paper copy of such remuneration policy is available to investors free of charge upon request.

Performance is shown for full calendar years since this share class was launched in 2020 and can be found with the previous monthly performance scenario calculations at https://swift.zeidlerlegalservices.com/priip-info/impax-funds-ireland-plc.



Purpose

This document provides you with key information about this investment product. It is not marketing material. The information is required by law to help you understand the nature, risks, costs, potential gains and losses of this product and to help you compare it with other products.

PRODUCT

Impax Asian Environmental Markets (Ireland) Fund Sterling "X" Accumulation Shares

Impax Asian Environmental Markets (Ireland) Fund is a sub-fund of Impax Funds (Ireland) plc

MANUFACTURER: Impax Asset Management Ireland Limited

ISIN: IE00BYQ91839

WEBSITE: www.impaxam.com

TELEPHONE NUMBER: +353 (0) 1 592 1413

COMPETENT AUTHORITY: The Central Bank of Ireland is responsible for supervising Impax Asset Management Ireland Limited in

relation to this Key Information Document

MANAGEMENT COMPANY: Impax Asset Management Ireland Limited

Authorised in: This PRIIP is authorised in Ireland

ISSUED ON: 16/09/2024

WHAT IS THIS PRODUCT?

Type: Impax Asian Environmental Markets (Ireland) Fund (the "Fund") is a sub-fund of Impax Funds (Ireland) plc, an open-ended investment company with variable capital incorporated in Ireland with registered number 393658. Impax Funds (Ireland) plc is authorised by the Central Bank of Ireland as an umbrella fund with segregated liability between sub-funds and as an undertaking for collective investment in transferable securities pursuant to the European Communities (Undertakings for Collective Investment in Transferable Securities) Regulations 2011, as amended. Segregated liability between sub-funds means that the assets and liabilities of each sub-fund are segregated by law. The prospectus and periodic reports are prepared for Impax Funds (Ireland) plc at umbrella level. You may switch your shares in the Fund to shares in other sub-funds in which you are eligible to invest. Further information is available in the prospectus in the section "Subscriptions, Tranfers and Redemptions" under the heading "Conversion of Shares".

Objectives: The Fund aims to generate long term capital growth, investing mainly in the shares of publicly quoted companies that conduct their business in the Asia Pacific Region and that provide, utilise, implement or advise upon technology-based systems, products or services in environmental markets. We define environmental markets as:

- Alternative Energy;
- Energy Management & Efficiency;
- Transport Solutions;
- Sustainable Food & Agriculture;
- Water Infrastructure & Technologies;
- Resource Efficiency & Waste Management;
- Digital Infrastructure; and
- Environmental Services & Resources.

The Fund invests mainly in China, Hong Kong, Taiwan, Japan, South Korea, India, Australia, New Zealand, Singapore, Malaysia, the Philippines, and Thailand. Most of these countries are classified as emerging markets, regions of the world that are typically still developing their economies.

Investments will be made on a "long-only" basis and will be predominantly in equity securities. The Fund may utilise equity-linked notes providing economic exposure to underlying shares or securities when it is considered to be impracticable or not in the best interests of the Fund to invest directly in those shares or securities. In particular Impax Asset Management Limited (the "Investment Manager") expects the Fund's investments to include Participatory Notes in order to gain economic exposure to shares and securities in the Indian and Chinese "A" stock markets.

The Investment Manager adds rigorous environment, social and corporate governance analysis for risk management.

Any income the Fund generates for this share class will be reinvested to grow the value of your investment. The Fund is actively managed and is not managed in reference to a benchmark.

You can buy and redeem shares on any day excluding Saturday and Sunday on which banks are normally open for business in Dublin and London. During periods of continuous net subscriptions, an additional charge (anti-dilution levy— maximum 1%) may be payable to cover the costs incurred by the Fund in redeeming investments in the underlying property of the Fund.


In addition to describing the Sterling "X" Accumulation Shares (IE00BYQ91839), this Key Information Document may also be used as a representative for the Fund's US Dollar "X" Accumulation Shares (IE00BJKWYZ15), NOK "X" Accumulation Shares (IE00BJKWYX90).

Intended Retail Investors: A typical investor in the Fund may be an investor with a medium to long term investment horizon who considers investment in the Fund as a convenient way of seeking to achieve total return through growth of capital and current income through an exposure primarily to equity securities.

WHAT ARE THE RISKS AND WHAT COULD I GET IN RETURN?

RISK INDICATOR

The summary risk indicator is a guide to the level of risk of this product compared to other products. It shows how likely it is that the product will lose money because of movements in the markets or because we are not able to pay you.





The risk indicator assumes you keep the product for 5 years. The actual risk can vary significantly if you cash in at an early stage and you may get back less. You may not be able to cash in early. You may not be able to sell your product easily or you may have to sell at a price that significantly impacts on how much you get back.

We have classified this product as 4 out of 7, which is a medium risk class. This rates the potential losses from future performance at a medium level, and poor market conditions could impact our capacity to pay you.

Be aware of currency risk. In some circumstances, you may receive payments in a different currency, so the final return you will get may depend on the exchange rate between the two currencies. This risk is not considered in the indicator shown above.

In addition to the risks captured by the indicator, an extended discussion of the risks associated with an investment in the Fund is set out in the Prospectus and in the Fund supplement to the Prospectus.

This product does not include any protection from future market performance so you could lose some or all of your investment.

PERFORMANCE SCENARIOS

What you will get from this product depends on future market performance. Market developments in the future are uncertain and cannot be accurately predicted.

The unfavourable, moderate, and favourable scenarios shown are illustrations using the worst, average, and best performance of the product over the last 10 years. Markets could develop very differently in the future.

The stress scenario shows what you might get back in extreme market circumstances.

RECOMMENDED HOLDING PERIOD: 5 YEARS		1 YEAR	5 YEARS (RECOMMENDED HOLDING	
INVESTMENT 10,000 GBP			PERIOD)	
SCENARIOS				
MINIMUM	There is no minimum guaranteed retur	There is no minimum guaranteed return. You could lose some or all of your investment.		
STRESS	What you might get back after costs	4,630 GBP	3,690 GBP	
	Average return each year	-53.70%	-18.10%	
UNFAVOURABLE	What you might get back after costs	8,380 GBP	7,920 GBP	
	Average return each year	-16.20%	-4.56%	
MODERATE	What you might get back after costs	10,260 GBP	14,040 GBP	
	Average return each year	2.61%	7.03%	
FAVOURABLE	What you might get back after costs	15,220 GBP	24,590 GBP	
	Average return each year	52.21%	19.71%	

The unfavourable scenario occurred for an investment between 2021 and 2022. The moderate scenario occurred for an investment between 2016 and 2021. The favourable scenario occurred for an investment between 2016 and 2021.

The figures shown include all the costs of the product itself, but may not include all the costs that you pay to your advisor or distributor. The figures do not take into account your personal tax situation, which may also affect how much you get back.

WHAT HAPPENS IF IMPAX ASSET MANAGEMENT IRELAND LIMITED IS UNABLE TO PAY OUT?

J.P. Morgan SE – Dublin Branch (the "Depositary") will perform safekeeping duties for the Fund's assets. In the event of the insolvency of the PRIIP Manufacturer (Impax Asset Management Ireland Limited), the Fund's assets in the safekeeping of the Depositary will not be affected. However, in the event of the Depositary's insolvency, or someone acting on its behalf, the Fund may suffer a financial loss. However, this risk is mitigated to a certain extent by the fact the Depositary is required by law and regulation to segregate its own assets from the assets of the Fund. The Depositary will also be liable to the Fund and the investors for any loss arising from its negligent or intentional failure properly to fulfil its obligations (subject to certain limitations).

There is no compensation or guarantee scheme in place which may offset all, or any of, this loss.

The person advising on or selling you this product may charge you other costs. If so, this person will provide you with information about these costs and how they affect your investment.

COSTS OVER TIME

The tables show the amounts that are taken from your investment to cover different types of costs. These amounts depend on how much you invest, how long you hold the product and how well the product performs. The amounts shown here are illustrations based on an example investment amount and different possible investment periods.

We have assumed:

- In the first year you would get back the amount that you invested (0% annual return). For the other holding periods we have assumed the product performs as shown in the moderate scenario.
- GBP 10,000 is invested.

INVESTMENT 10,000 GBP	IF YOU EXIT AFTER	IF YOU EXIT AFTER
SCENARIOS	1 YEAR	5 YEARS
TOTAL COSTS ANNUAL COST IMPACT (*)	129 GBP 1.29%	756 GBP 1.13% each year

(*) This illustrates how costs reduce your return each year over the holding period. For example it shows that if you exit at the recommended holding period your average return per year is projected to be 8.16% before costs and 7.03% after costs. We may share part of the costs with the person selling you the product to cover the services they provide to you. They will inform you of the amount.

COMPOSITION OF COSTS

		IF YOU EXIT AFTER 1 YEAR	
ONE-OFF COSTS UPON ENTRY OR EXIT			
ENTRY COSTS	We do not charge an entry fee for this product.	0 GBP	
EXIT COSTS	We do not charge an exit fee for this product.	0 GBP	
ONGOING COSTS TAKEN EACH YEAR			
MANAGEMENT FEES AND OTHER ADMINISTRATIVE OR OPERATING COSTS	0.97% of the value of your investment per year. This is an estimate based on actual costs over the last year.	97 GBP	
TRANSACTION COSTS	0.32% of the value of your investment per year. This is an estimate of the costs incurred when we buy and sell the underlying investments for the product. The actual amount will vary depending on how much we buy and sell.	32 GBP	
INCIDENTAL COSTS TAKEN UNDER SPECIFIC CONDITIONS			
PERFORMANCE FEES	There is no performance fee for this product.	0 GBP	

HOW LONG SHOULD I HOLD IT AND CAN I TAKE MONEY OUT EARLY?

Recommended holding period: 5 years.

The Fund is designed to deliver capital appreciation over a medium to long-term investment horizon and with a medium level of risk You can redeem your shares on a daily basis with no penalty. There is a greater likelihood of getting back less than the amount you invested if you redeem your shares before the end of the recommended holding period than if you hold them for the recommended holding period.

HOW CAN I COMPLAIN?

Complaints concerning the operation of the marketing of the Fund may be referred by email to complaints@impaxam.com, by telephone to +353 (0) 1 592 1413 or by post to Complaints Management Function, Impax Asset Management Ireland Limited, c/o J.P. Morgan Administration Services (Ireland) Limited, 200 Capital Dock, 79 Sir John Rogerson's Quay, Dublin 2, D02 RK57, Ireland. For further information please see https://impaxam.com/complaints.

OTHER RELEVANT INFORMATION

The Manager's remuneration policy, including, but not limited to, a description of how remuneration and benefits are calculated, information about the remuneration committee and the identity of persons responsible for awarding the remuneration and benefits, is available on the Manager's website, www.impaxam.com and a paper copy of such remuneration policy is available to investors free of charge upon request.

Performance is shown for full calendar years since this share class was launched in 2016 and can be found with the previous monthly performance scenario calculations at https://swift.zeidlerlegalservices.com/priip-info/impax-funds-ireland-plc.



Purpose

This document provides you with key information about this investment product. It is not marketing material. The information is required by law to help you understand the nature, risks, costs, potential gains and losses of this product and to help you compare it with other products.

PRODUCT

Impax Asian Environmental Markets (Ireland) Fund Euro "X" Distribution Shares

Impax Asian Environmental Markets (Ireland) Fund is a sub-fund of Impax Funds (Ireland) plc

MANUFACTURER: Impax Asset Management Ireland Limited

ISIN: IE00BJKWYY08

WEBSITE: www.impaxam.com

TELEPHONE NUMBER: +353 (0) 1 592 1413

COMPETENT AUTHORITY: The Central Bank of Ireland is responsible for supervising Impax Asset Management Ireland Limited in

relation to this Key Information Document

MANAGEMENT COMPANY: Impax Asset Management Ireland Limited

Authorised in: This PRIIP is authorised in Ireland

ISSUED ON: 16/09/2024

WHAT IS THIS PRODUCT?

Type: Impax Asian Environmental Markets (Ireland) Fund (the "Fund") is a sub-fund of Impax Funds (Ireland) plc, an open-ended investment company with variable capital incorporated in Ireland with registered number 393658. Impax Funds (Ireland) plc is authorised by the Central Bank of Ireland as an umbrella fund with segregated liability between sub-funds and as an undertaking for collective investment in transferable securities pursuant to the European Communities (Undertakings for Collective Investment in Transferable Securities) Regulations 2011, as amended. Segregated liability between sub-funds means that the assets and liabilities of each sub-fund are segregated by law. The prospectus and periodic reports are prepared for Impax Funds (Ireland) plc at umbrella level. You may switch your shares in the Fund to shares in other sub-funds in which you are eligible to invest. Further information is available in the prospectus in the section "Subscriptions, Tranfers and Redemptions" under the heading "Conversion of Shares".

Objectives: The Fund aims to generate long term capital growth, investing mainly in the shares of publicly quoted companies that conduct their business in the Asia Pacific Region and that provide, utilise, implement or advise upon technology-based systems, products or services in environmental markets. We define environmental markets as:

- Alternative Energy;
- Energy Management & Efficiency;
- Transport Solutions;
- Sustainable Food & Agriculture;
- Water Infrastructure & Technologies;
- Resource Efficiency & Waste Management;
- Digital Infrastructure; and
- Environmental Services & Resources.

The Fund invests mainly in China, Hong Kong, Taiwan, Japan, South Korea, India, Australia, New Zealand, Singapore, Malaysia, the Philippines, and Thailand. Most of these countries are classified as emerging markets, regions of the world that are typically still developing their economies.

Investments will be made on a "long-only" basis and will be predominantly in equity securities. The Fund may utilise equity-linked notes providing economic exposure to underlying shares or securities when it is considered to be impracticable or not in the best interests of the Fund to invest directly in those shares or securities. In particular Impax Asset Management Limited (the "Investment Manager") expects the Fund's investments to include Participatory Notes in order to gain economic exposure to shares and securities in the Indian and Chinese "A" stock markets.

The Investment Manager adds rigorous environment, social and corporate governance analysis for risk management.

The Fund may declare dividends semi-annually on the following dates: 1 January and 1 July. The Fund is actively managed and is not managed in reference to a benchmark.

You can buy and redeem shares on any day excluding Saturday and Sunday on which banks are normally open for business in Dublin and London. During periods of continuous net subscriptions, an additional charge (anti-dilution levy– maximum 1%) may be payable to cover the costs incurred by the Fund in redeeming investments in the underlying property of the Fund.


In addition to describing the Euro "X" Distribution Shares (IEOOBJKWYY08), this Key Information Document may also be used as a representative for the Fund's Sterling "X" Distribution Shares (IEOOBJKWYW83), US Dollar "X" Distribution Shares (IEOOBJKWZ031) and NOK "X" Distribution Shares (IEOOW7FORE7).

Intended Retail Investors: A typical investor in the Fund may be an investor with a medium to long term investment horizon who considers investment in the Fund as a convenient way of seeking to achieve total return through growth of capital and current income through an exposure primarily to equity securities.

WHAT ARE THE RISKS AND WHAT COULD I GET IN RETURN?

RISK INDICATOR

The summary risk indicator is a guide to the level of risk of this product compared to other products. It shows how likely it is that the product will lose money because of movements in the markets or because we are not able to pay you.





The risk indicator assumes you keep the product for 5 years. The actual risk can vary significantly if you cash in at an early stage and you may get back less. You may not be able to cash in early. You may not be able to sell your product easily or you may have to sell at a price that significantly impacts on how much you get back.

We have classified this product as 4 out of 7, which is a medium risk class. This rates the potential losses from future performance at a medium level, and poor market conditions could impact our capacity to pay you.

Be aware of currency risk. In some circumstances, you may receive payments in a different currency, so the final return you will get may depend on the exchange rate between the two currencies. This risk is not considered in the indicator shown above.

In addition to the risks captured by the indicator, an extended discussion of the risks associated with an investment in the Fund is set out in the Prospectus and in the Fund supplement to the Prospectus.

This product does not include any protection from future market performance so you could lose some or all of your investment.

PERFORMANCE SCENARIOS

What you will get from this product depends on future market performance. Market developments in the future are uncertain and cannot be accurately predicted.

The unfavourable, moderate, and favourable scenarios shown are illustrations using the worst, average, and best performance of the product over the last 10 years. Markets could develop very differently in the future.

The stress scenario shows what you might get back in extreme market circumstances.

RECOMMENDED HOLDING PERIOD: 5 YEARS		1 YEAR	5 YEARS (RECOMMENDED HOLDING	
INVESTMENT 10,000 EUR			PERIOD)	
SCENARIOS				
MINIMUM	There is no minimum guaranteed retur	There is no minimum guaranteed return. You could lose some or all of your investment.		
STRESS	What you might get back after costs	4,530 EUR	3,770 EUR	
	Average return each year	-54.71%	-17.75%	
UNFAVOURABLE	What you might get back after costs	8,180 EUR	7,910 EUR	
	Average return each year	-18.16%	-4.59%	
MODERATE	What you might get back after costs	10,220 EUR	14,020 EUR	
	Average return each year	2.25%	6.99%	
FAVOURABLE	What you might get back after costs	15,470 EUR	24,370 EUR	
	Average return each year	54.69%	19.50%	

The unfavourable scenario occurred for an investment between 2021 and 2022. The moderate scenario occurred for an investment between 2016 and 2021. The favourable scenario occurred for an investment between 2016 and 2021.

The figures shown include all the costs of the product itself, but may not include all the costs that you pay to your advisor or distributor. The figures do not take into account your personal tax situation, which may also affect how much you get back.

WHAT HAPPENS IF IMPAX ASSET MANAGEMENT IRELAND LIMITED IS UNABLE TO PAY OUT?

J.P. Morgan SE – Dublin Branch (the "Depositary") will perform safekeeping duties for the Fund's assets. In the event of the insolvency of the PRIIP Manufacturer (Impax Asset Management Ireland Limited), the Fund's assets in the safekeeping of the Depositary will not be affected. However, in the event of the Depositary's insolvency, or someone acting on its behalf, the Fund may suffer a financial loss. However, this risk is mitigated to a certain extent by the fact the Depositary is required by law and regulation to segregate its own assets from the assets of the Fund. The Depositary will also be liable to the Fund and the investors for any loss arising from its negligent or intentional failure properly to fulfil its obligations (subject to certain limitations).

There is no compensation or guarantee scheme in place which may offset all, or any of, this loss.

The person advising on or selling you this product may charge you other costs. If so, this person will provide you with information about these costs and how they affect your investment.

COSTS OVER TIME

The tables show the amounts that are taken from your investment to cover different types of costs. These amounts depend on how much you invest, how long you hold the product and how well the product performs. The amounts shown here are illustrations based on an example investment amount and different possible investment periods.

We have assumed:

- In the first year you would get back the amount that you invested (0% annual return). For the other holding periods we have assumed the product performs as shown in the moderate scenario.
- EUR 10,000 is invested.

INVESTMENT 10,000 EUR	IF YOU EXIT AFTER	IF YOU EXIT AFTER
SCENARIOS	1 YEAR	5 YEARS
TOTAL COSTS ANNUAL COST IMPACT (*)	129 EUR 1.29 %	756 EUR 1.13% each year

(*) This illustrates how costs reduce your return each year over the holding period. For example it shows that if you exit at the recommended holding period your average return per year is projected to be 8.12% before costs and 6.99% after costs. We may share part of the costs with the person selling you the product to cover the services they provide to you. They will inform you of the amount.

COMPOSITION OF COSTS

		IF YOU EXIT AFTER 1 YEAR	
ONE-OFF COSTS UPON ENTRY OR EXIT			
ENTRY COSTS	We do not charge an entry fee for this product.	0 EUR	
EXIT COSTS	We do not charge an exit fee for this product.	0 EUR	
ONGOING COSTS TAKEN EACH YEAR			
MANAGEMENT FEES AND OTHER ADMINISTRATIVE OR OPERATING COSTS	0.97% of the value of your investment per year. This is an estimate based on actual costs over the last year.	97 EUR	
TRANSACTION COSTS	0.32% of the value of your investment per year. This is an estimate of the costs incurred when we buy and sell the underlying investments for the product. The actual amount will vary depending on how much we buy and sell.	32 EUR	
INCIDENTAL COSTS TAKEN UNDER SPECIFIC CONDITIONS			
PERFORMANCE FEES	There is no performance fee for this product.	0 EUR	

HOW LONG SHOULD I HOLD IT AND CAN I TAKE MONEY OUT EARLY?

Recommended holding period: 5 years.

The Fund is designed to deliver capital appreciation over a medium to long-term investment horizon and with a medium level of risk You can redeem your shares on a daily basis with no penalty. There is a greater likelihood of getting back less than the amount you invested if you redeem your shares before the end of the recommended holding period than if you hold them for the recommended holding period.

HOW CAN I COMPLAIN?

Complaints concerning the operation of the marketing of the Fund may be referred by email to complaints@impaxam.com, by telephone to +353 (0) 1 592 1413 or by post to Complaints Management Function, Impax Asset Management Ireland Limited, c/o J.P. Morgan Administration Services (Ireland) Limited, 200 Capital Dock, 79 Sir John Rogerson's Quay, Dublin 2, D02 RK57, Ireland. For further information please see https://impaxam.com/complaints.

OTHER RELEVANT INFORMATION

The Manager's remuneration policy, including, but not limited to, a description of how remuneration and benefits are calculated, information about the remuneration committee and the identity of persons responsible for awarding the remuneration and benefits, is available on the Manager's website, www.impaxam.com and a paper copy of such remuneration policy is available to investors free of charge upon request.

Performance is shown for full calendar years since this share class was launched in 2020 and can be found with the previous monthly performance scenario calculations at https://swift.zeidlerlegalservices.com/priip-info/impax-funds-ireland-plc.