ANNEX IV

Template periodic disclosure for the financial products referred to in Article 8, paragraphs 1, 2 and 2a, of Regulation (EU) 2019/2088 and Article 6, first paragraph, of Regulation (EU) 2020/852

Product name: UBS (IrI) Select Money Market Fund - GBP Sustainable

Legal entity identifier: 5493002MF0DP8FTZRH91

Environmental and/or social characteristics

Did this financial product have a sustainable investment objective?				
Yes	● ○ 🗶 No			
investments with an environmental objective:% in economic activities that qualify as environmentally sustainable under the EU Taxonomy in economic activities that do not qualify as environmentally sustainable under the EU Taxonomy	It promoted Environmental/Social (E/S) characteristics and while it did not have as its objective a sustainable investment, it had a proportion of 24.22% of sustainable investments with an environmental objective in economic activities that qualify as environmentally sustainable under the EU Taxonomy with an environmental objective in economic activities that do not qualify as environmentally sustainable under the EU Taxonomy with a social objective			
It made sustainable investments with a social objective:%	It promoted E/S characteristics, but did not make any sustainable investments			

aligned with the Taxonomy or not.

To what extent were the environmental and/or social characteristics promoted by this financial product met?

The following characteristic was promoted by the financial product:

• At least 51% of the sub-fund's investments have a UBS ESG consensus score of between 6 and 10.

The extent to which the environmental and/ or social characteristic promoted by this financial product is met is stated in the answer to the question "How did the sustainability indicators perform?" of this annex.

Sustainability indicators measure how the environmental or social characteristics promoted by the financial product are attained.

Sustainable

investment means an investment in an

economic activity that contributes to an environmental or social objective, provided that the investment does not significantly harm any environmental or social objective and that the investee companies follow good governance practices.

The **EU Taxonomy** is a classification system laid down in Regulation (EU) 2020/852,

establishing a list of environmentally sustainable

economic activities. That Regulation does not include a list of socially sustainable

economic activities.

investments with an environmental objective might be

Sustainable

How did the sustainability indicators perform?

During the reference period, 89.85% of the financial products investments had a UBS ESG consensus score of between 6 and 10.

...and compared to previous periods?

Not applicable. This is the first reference period.

What were the objectives of the sustainable investments that the financial product partially made and how did the sustainable investment contribute to such objectives?

The objectives of the sustainable investments that the financial product partially intends to make is to contribute to the environmental and/or social characteristic(s) promoted by the financial product.

How did the sustainable investments that the financial product partially made not cause significant harm to any environmental or social sustainable investment objective?

The Portfolio Manager applied exclusions to the investment universe of the financial product. The link to the Sustainability Exclusion Policy can be found in the main body of the Sales Prospectus.

The exclusions include thermal coal mining and thermal coal-based energy production & oil sands. UBS Asset Management does not invest in companies involved in controversial weapons i.e. cluster munitions, anti-personnel mines, chemical and biological weapons, or companies in breach of the Treaty on the Non-Proliferation of Nuclear Weapons.

Investments are positively screened according to the environmental and/or social characteristics promoted by the financial product.

— — How were the indicators for adverse impacts on sustainability factors taken into account?

The Portfolio Manager employs a proprietary ESG Risk Dashboard, the Dashboard allows equity and credit analysts to quickly identify companies with significant ESG risks via the "UBS ESG Risk Signal". This clear, actionable signal serves as starting point for more in-depth analysis of the underlying sources of these risks and the links to their investment cases.

 Were sustainable investments aligned with the OECD Guidelines for Multinational Enterprises and the UN Guiding Principles on Business and Human Rights? Details:

Companies violating the United Nations Global Compact (UNGC) principles, who do not demonstrate credible corrective action were excluded from the investment universe.

The EU Taxonomy sets out a "do not significant harm" principle by which Taxonomy-aligned investments should not significantly harm EU Taxonomy objectives and is accompanied by specific Union criteria.

The "do no significant harm" principle applies only to those investments underlying the financial product that take into account the EU criteria for environmentally sustainable economic activities. The investments underlying the remaining portion of this financial product do not take into account the EU criteria for environmentally sustainable economic activities.

Any other sustainable investments must also not significantly harm any environmental or social objectives.



How did this financial product consider principal adverse impacts on sustainability factors?

The Portfolio Manager applies exclusions to the investment universe of the financial product. The link to the Sustainability Exclusion Policy can be found in the main body of the Sales Prospectus.

The exclusions include thermal coal mining and thermal coal-based energy production & oil sands. UBS Asset Management does not invest in companies involved in controversial weapons i.e. cluster munitions, antipersonnel mines, chemical and biological weapons, or companies in breach of the Treaty on the Non-Proliferation of Nuclear Weapons.

The Portfolio Manager employs a proprietary ESG Risk Dashboard, the Dashboard allows equity and credit analysts to quickly identify companies with significant ESG risks via the "UBS ESG Risk Signal". This clear, actionable signal serves as starting point for more in-depth analysis of the underlying sources of these risks and the links to their investment cases.

Companies violating the United Nations Global Compact (UNGC) principles, which do not demonstrate credible corrective action were excluded from the investment universe.



What were the top investments of this financial product?

The list includes the			
investments			
constituting the			
greatest proportion			
of investments of			
the financial product			

during the reference period which is: 31.08.2023

Largest Investments	Sector	% Net Assets*	Country
Landesbank Hessen-Thueringen Girozentrale	Financials	7.60%	United Kingdom
Bred Banque Populaire	Financials	5.43%	United Kingdom
Credit Agricole Corporate and Investment Bank	Financials	5.43%	United Kingdom
KBC Bank NV	Financials	5.43%	United Kingdom
Austria Republic	Sovereign	2.71%	Austria
European Investment Bank	Supranational	2.71%	Luxembourg
Landeskreditbank Baden-Wuerttemberg	Agency	2.71%	Germany
Municipality Finance Plc	Local Government	2.71%	Finland
DZ Bank AG	Financials	2.66%	Germany
ABN Amro Bank NV	Financials	2.17	Netherlands
ANZ Banking Group Ltd	Financials	2.17	Australia
Banque Federative du Credit Mu	Financials	2.17	France
DBS Bank Ltd	Financials	2.17	Singapore
HSBC UK Bank Plc	Financials	2.17	United Kingdom
Jyske Bank A/S	Financials	2.17	Denmark
KBC Bank	Financials	2.17	Belgium
Mizuho Bank Ltd	Financials	2.17	Japan

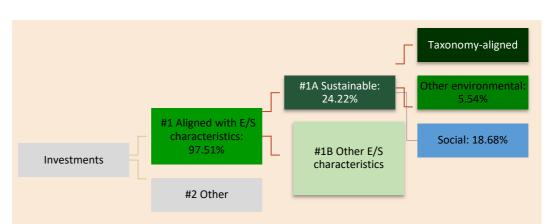
^{*}Minor differences with "Statement of Investments in Securities" might occur due to rounding in production system



As per the end of the reference period the proportion of sustainability-related investments of the financial product was 24.22%.

What was the asset allocation?

The proportions of investments of the financial product were calculated as per the end of the reference period, which is: 31.08.2023.



#1 Aligned with E/S characteristics includes the investments of the financial product used to attain the environmental or social characteristics promoted by the financial product.

#20ther includes the remaining investments of the financial product which are neither aligned with the environmental or social characteristics, nor are qualified as sustainable investments.

The category **#1 Aligned with E/S characteristics** covers:

- The sub-category **#1A Sustainable** covers environmentally and socially sustainable investments.
- The sub-category **#1B Other E/S characteristics** covers investments aligned with the environmental or social characteristics that do not qualify as sustainable investments.

In which economic sectors were the investments made?

Sector	% Net Assets*
Financials	78.98%
Agency	9.62%
Industrials	3.26%
Local Government	2.71%
Supranational	2.71%
Sovereign	2.71%

To what extent were the sustainable investments with an environmental objective aligned with the EU Taxonomy?

Not applicable.



Asset allocation describes the share of investments in specific assets.

To comply with the EU Taxonomy, the criteria for fossil gas include limitations on emissions and switching to fully renewable power or low-carbon fuels by the end of 2035. For nuclear energy, the criteria include comprehensive safety and waste management rules.

directly enable other activities to

Enabling activities

make a substantial contribution to an environmental objective.

Transitional activities are

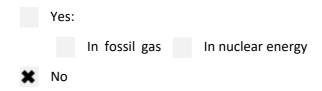
activities are
activities for which
low-carbon
alternatives are not
yet available and
among others have
greenhouse gas
emission levels
corresponding to
the best
performance.



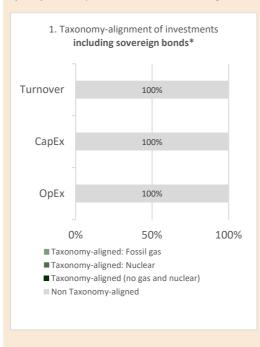
Taxonomy-aligned activities are expressed as a share of:

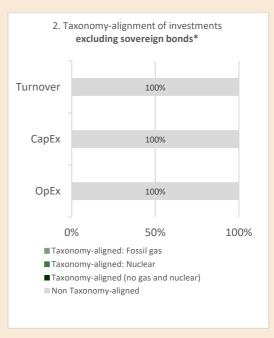
- turnover
 reflecting the
 share of revenue
 from green
 activities of
 investee
 companies.
- capital
 expenditure
 (CapEx) showing
 the green
 investments made
 by investee
 companies, e.g. for
 a transition to a
 green economy.
- operational expenditure (OpEx) reflecting green operational activities of investee companies.

Did the financial product invest in fossil gas and/or nuclear energy related activities complying with the EU Taxonomy¹?



The graphs below show in green the percentage of investments that were aligned with the EU Taxonomy. As there is no appropriate methodology to determine the taxonomy-alignment of sovereign bonds*, the first graph shows the Taxonomy alignment in relation to all the investments of the financial product including sovereign bonds, while the second graph shows the Taxonomy alignment only in relation to the investments of the financial product other than sovereign bonds.





* For the purpose of these graphs, 'sovereign bonds' consist of all sovereign exposures.

What was the share of investments made in transitional and enabling activities?

There is no commitment to a minimum proportion of investments in transitional and enabling activities.

¹ Fossil gas and/or nuclear related activities will only comply with the EU Taxonomy where they contribute to limiting climate change ("climate change mitigation") and do not significantly harm any EU Taxonomy objective see explanatory note in the left hand margin. The full criteria for fossil gas and nuclear energy economic activities that comply with the EU Taxonomy are laid down in Commission Delegated Regulation (EU) 2022/1214.

How did the percentage of investments that were aligned with the EU Taxonomy compare with previous reference periods?

Not applicable. This is the first reference period.



What was the share of sustainable investments with an environmental objective not aligned with the EU Taxonomy?

The financial product had a proportion of sustainable investment with an environmental objective not aligned with the EU Taxonomy as stated in the asset allocation section of this annex.





What was the share of socially sustainable investments?

The financial product had a proportion of socially sustainable investment as stated in the asset allocation section of this annex.



What investments were included under "other", what was their purpose and were there any minimum environmental or social safeguards?

Included in "#2 Other" are cash and unrated instruments for the purpose of liquidity and portfolio risk management. Unrated instruments may also include securities for which data needed for the measurement of attainment of environmental or social characteristics is not available.



What actions have been taken to meet the environmental and/or social characteristics during the reference period?

During the reference period, the environmental and/ or social characteristics were met by following the investment strategy and applying exclusion criteria as per the sales prospectus. The investment strategies and/ or exclusion criteria are monitored to ensure adherence.



How did this financial product perform compared to the reference benchmark?

No ESG reference benchmark has been designated for the purpose of determining whether the financial product is aligned with the characteristics that it promotes.

- How does the reference benchmark differ from a broad market index?
 Not applicable.
- How did this financial product perform with regard to the sustainability indicators to determine the alignment of the reference benchmark with the environmental or social characteristics promoted?

Not applicable.

Reference benchmarks are indexes to measure whether the financial product attains the environmental or social characteristics that they promote.

- How did this financial product perform compared with the reference benchmark?
 Not applicable.
- How did this financial product perform compared with the broad market index?
 Not applicable.