ANNEX IV

Template periodic disclosure for the financial products referred to in Article 8, paragraphs 1, 2 and 2a, of Regulation (EU) 2019/2088 and Article 6, first paragraph, of Regulation (EU) 2020/852

Product name:

Legal entity identifier:

UBS (Irl) ETF plc – MSCI EMU ESG Universal Low Carbon Select UCITS ETF

54930055FKHVZKFY4J22

Environmental and/or social characteristics

Did this financial product have a sustainable investment objective?				
Yes	• No			
It made sustainable investments with an environmental objective:% in economic activities that qualify as environmentally sustainable under the EU Taxonomy in economic activities that do not qualify as environmentally sustainable under the EU Taxonomy	It promoted Environmental/Social (E/S) characteristics and while it did not have as its objective a sustainable investment, it had a proportion of 82.76% of sustainable investments with an environmental objective in economic activities that qualify as environmentally sustainable under the EU Taxonomy with an environmental objective in economic activities that do not qualify as environmentally sustainable under the EU Taxonomy with a social objective			
It made sustainable investments with a social objective:%	It promoted E/S characteristics, but did not make any sustainable investments			

investment means an investment in an economic activity that contributes to an environmental or social objective, provided that the investment does not significantly harm any environmental or social objective and that the investee companies follow good governance practices.

Sustainable

The EU Taxonomy is a classification system laid down in Regulation (EU) 2020/852, establishing a list of environmentally sustainable economic activities. That Regulation

That Regulation does not include a list of socially sustainable economic activities. Sustainable investments with an environmental objective might be aligned with the Taxonomy or not.



To what extent were the environmental and/or social characteristics promoted by this financial product met?

How did the sustainability indicators perform?

The ESG promotion characteristics are measured using the following indicators respectively:

The ESG Score was 4.89% higher than that of the parent benchmark (MSCI EMU Index)) (8.13 vs 7.75).

Sustainability indicators measure how the environmental or social characteristics promoted by the financial product are attained.

A combined weighted Scope 1 and 2 average carbon intensity was 53.06% lower than that of the parent benchmark (MSCI EMU Index) (48.23 vs. 102.77).

Indicator definitions can be found in the first page of the SFDR level 2 disclosures.

The parent benchmark is a broad market index which does not assess or include constituents according to environmental and/or social characteristics and therefore is not intended to be consistent with the characteristics promoted by the financial product.

...and compared to previous periods?

The ESG Score (MSCI ESG Score) was 0.99% percent higher as per 31 December 2023 vs 31 December 2022. (8.13 vs. 8.05)

The combined Scope 1 and 2 average carbon intensity was 14.97% lower as per 31 December 2023 vs 31 December 2022. (48.23 vs 56.72)

What were the objectives of the sustainable investments that the financial product partially made and how did the sustainable investment contribute to such objectives?

The financial product intends to make sustainable investment by investing at least 90% of its total net assets in securities that are constituents of the Index. The MSCI EMU ESG Universal Low Carbon Select Index aim to represent the performance of an investment strategy that by re-weighting free-float market cap weights based upon certain ESG metrics seeks to increase exposure to those companies demonstrating both a robust ESG profile as well as a positive trend in improving that profile, while excluding companies based on various ESG and climate change criteria.

MSCI Climate Change Metrics provides climate data & tools to support investors integrating climate risk & opportunities into their investment strategy and processes. It supports investors seeking to achieve a range of objectives, including measuring and reporting on climate risk exposure, implementing low carbon and fossil fuel-free strategies, align with temperature pathways and factoring climate change research into their risk management processes, in particular through climate scenario analysis for both transition and physical risks.

How did the sustainable investments that the financial product partially made not cause significant harm to any environmental or social sustainable investment objective?

This financial product is passively managed and tracks an Index, indicators for adverse impacts on sustainability factors are taken into account by the Index provider as appropriate to the Index family.

Principal adverse impacts are the most significant negative impacts of investment decisions on sustainability factors relating to environmental, social and employee matters, respect for human rights, anticorruption and antibribery matters.

Further details can be found in the prospectus annex for each fund.

— How were the indicators for adverse impacts on sustainability factors taken into account?

Indicators for adverse impacts on sustainability factors are taken into account by the Index provider as appropriate to the Index family.

The indices incorporate the MSCI ESG Controversies score, screening out on a timely basis any issuers in significant breach of ESG norms.

MSCI ESG Controversies are designed to provide timely and consistent assessments of ESG controversies involving issuers. Any issuer with a "Red" MSCI ESG Controversies Score (score less than 1) is excluded from Sustainability indices. The Controversy Score measures an issuer's involvement in major ESG controversies and how well the issuer adheres to international norms and principles.

The financial product excludes investments in companies involved directly in the use, development, manufacturing, stockpiling, transfer or trade of cluster munitions and/or antipersonnel landmines, nuclear weapons, biological weapons or chemical weapons.

— How were the indicators for adverse impacts on sustainability factors taken into account?

Indicators for adverse impacts on sustainability factors are taken into account by the Index provider as appropriate to the Index family.

The indices incorporate the MSCI ESG Controversies score, screening out on a timely basis any issuers in significant breach of ESG norms.

MSCI ESG Controversies are designed to provide timely and consistent assessments of ESG controversies involving issuers. Any issuer with a "Red" MSCI ESG Controversies Score (score less than 1) is excluded from Sustainability indices. The Controversy Score measures an issuer's involvement in major ESG controversies and how well the issuer adheres to international norms and principles.

The financial product excludes investments in companies involved directly in the use, development, manufacturing, stockpiling, transfer or trade of cluster munitions and/or antipersonnel landmines, nuclear weapons, biological weapons or chemical weapons.

Were sustainable investments aligned with the OECD Guidelines for Multinational Enterprises and the UN Guiding Principles on Business and Human Rights? Details:

The MSCI ESG Controversies tool monitors company involvement in notable ESG controversies related to the company's operations and/or products, possible breaches of international norms and principles such as the UN Global Compact, and performance with respect to these norms and principles.

https://www.msci.com/documents/1296102/14524248/MSCI+ESG+Research+Controversies+Executive+Summary+Methodology+-++July+2020.pdf/b0a2bb88-2360-1728-b70e-2f0a889b6bd4



How did this financial product consider principal adverse impacts on sustainability factors?

This financial product is passively managed and tracks an Index, indicators for adverse impacts on sustainability factors are taken into account by the Index provider as appropriate to the Index family.

Further details can be found in the supplement annex for each fund.

The EU Taxonomy sets out a "do not significant harm" principle by which Taxonomy-aligned investments should not significantly harm EU Taxonomy objectives and is accompanied by specific Union criteria.

The "do no significant harm" principle applies only to those investments underlying the financial product that take into account the EU criteria for environmentally sustainable economic activities. The investments underlying the remaining portion of this financial product do not take into account the EU criteria for environmentally sustainable economic activities.

Any other sustainable investments must also not significantly harm any environmental or social objectives.



What were the top investments of this financial product?

Largest investments	Sector	% Assets*	Country
ASML	Information Technology	5.17	Netherlands
LVMH Moet Hennesey	Consumer Discretionary	4.88	France
SAP	Information Technology	4.01	Germany
Siemens	Industrials	3.56	Germany
Schneider Electric	Industrials	2.72	France
L Oreal	Consumer Staples	2.39	France
Allianz	Consumer Staples	2.15	Germany
Iberdrola	Utility	1.96	Spain
Sanofi	Health Care	1.87	France
BNP Paribas	Financial Services	1.81	France
Banco Santander	Financial Services	1.68	Spain
Hermes International	Consumer Discretionary	1.67	France
AXA	Financial Services	1.46	France
MUENCHENER Rueck	Financial Services	1.41	Germany
Anheuser Busch INBEV	Consumer Staples	1.40	Belgium

*Minor differences with "Schedule of Investments" might occur due to rounding and valuation differences in production systems.

What was the proportion of sustainability-related investments?

As per the end of the reference period the proportion of the investments used to meet the environmental and/or social characteristics promoted by the financial product was 99.88%. The proportion of sustainable investments of the financial product was 82.76%.

What was the asset allocation?

The proportions of investments of the financial product were calculated as per the end of the reference period, which is: 31 December 2023

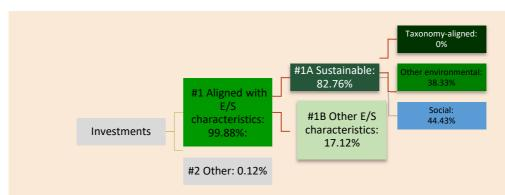
Asset allocation describes the share of investments in specific assets.

The list includes the investments constituting the greatest proportion of investments of the financial product during the reference

period which is:

2023





#1 Aligned with E/S characteristics includes the investments of the financial product used to attain the environmental or social characteristics promoted by the financial product.

#20ther includes the remaining investments of the financial product which are neither aligned with the environmental or social characteristics, nor are qualified as sustainable investments.

The category **#1 Aligned with E/S characteristics** covers:

- The sub-category **#1A Sustainable** covers environmentally and socially sustainable investments.
- The sub-category **#1B Other E/S characteristics** covers investments aligned with the environmental or social characteristics that do not qualify as sustainable investments.

In which economic sectors were the investments made?

Please refer to the section "Schedule of Investments" of the relevant sub-fund of this Annual report to review the breakdown of the economic sectors where the investments were made.

M

To what extent were the sustainable investments with an environmental objective aligned with the EU Taxonomy?

The financial product had 0% Taxonomy Aligned Investments.

Did the financial product invest in fossil gas and/or nuclear energy related activities complying with the EU Taxonomy¹?



EU Taxonomy, the criteria for fossil gas include limitations on emissions and switching to fully renewable power or low-carbon fuels by the end of 2035. For nuclear energy, the criteria include comprehensive safety and waste management rules.

To comply with the

Enabling activities

directly enable other activities to make a substantial contribution to an environmental objective.

Transitional activities are

activities for which low-carbon alternatives are not yet available and among others have greenhouse gas emission levels corresponding to the best performance.


¹ Fossil gas and/or nuclear related activities will only comply with the EU Taxonomy where they contribute to limiting climate change ("climate change mitigation") and do not significantly harm any EU Taxonomy objective see explanatory note in the left hand margin. The full criteria for fossil gas and nuclear energy economic activities that comply with the EU Taxonomy are laid down in Commission Delegated Regulation (EU) 2022/1214.

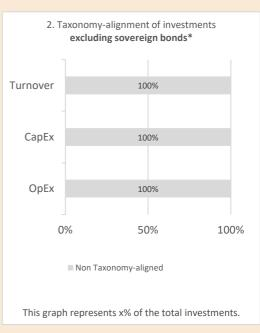
Taxonomy-aligned activities are expressed as a share of:

- turnover
 reflecting the
 share of revenue
 from green
 activities of
 investee
 companies.
- capital
 expenditure
 (CapEx) showing
 the green
 investments made
 by investee
 companies, e.g. for
 a transition to a
 green economy.
- operational expenditure (OpEx) reflecting green operational activities of investee companies.

are sustainable investments with an environmental objective that do not take into account the criteria for environmentally sustainable economic activities under Regulation (EU) 2020/852.

The graphs below show in green the percentage of investments that were aligned with the EU Taxonomy. As there is no appropriate methodology to determine the taxonomy-alignment of sovereign bonds*, the first graph shows the Taxonomy alignment in relation to all the investments of the financial product including sovereign bonds, while the second graph shows the Taxonomy alignment only in relation to the investments of the financial product other than sovereign bonds.





- * For the purpose of these graphs, 'sovereign bonds' consist of all sovereign exposures.
- What was the share of investments made in transitional and enabling activities?

 There were no investments in transitional and enabling activities.
- How did the percentage of investments that were aligned with the EU Taxonomy compare with previous reference periods?

No change. 0% Taxonomy Aligned Investments..



What was the share of sustainable investments with an environmental objective not aligned with the EU Taxonomy?

The financial product had a proportion of sustainable investment with an environmental objective not aligned with the EU Taxonomy as stated in the asset allocation section of this annex.



What was the share of socially sustainable investments? What was the share of socially sustainable investments?

The financial product had a proportion of socially sustainable investment as stated in the asset allocation section of this annex of 32.58%



What investments were included under "other", what was their purpose and were there any minimum environmental or social safeguards?

Included in "#2 Other" are cash and unrated instruments for the purpose of liquidity and portfolio risk management. Unrated instruments may also include securities for which data needed for the measurement of attainment of environmental or social characteristics is not available.



What actions have been taken to meet the environmental and/or social characteristics during the reference period?

The alignment of the investment strategy with the methodology of the index is ensured on a continuous basis as the index provider rebalances the index on a regular basis and the Investment Manager will tracks the Index in line with the limits set out in the investment policy of Fund.

The financial product has initially selected the reference benchmark for its relevance to its investment strategy and the attainment of the characteristics it seeks to promote.

The investment strategy of the fund is to track the benchmark's return and its characteristics, including ESG characteristics, as closely as reasonably possible.

The investment strategy is to fully replicate the index and to minimize the tracking error. The investment manager reviews the index methodology when the product is set up and the Index provider may be contacted if the Index methodology is no longer in line with the investment strategy of the financial product.





How did this financial product perform compared to the reference benchmark?

How does the reference benchmark differ from a broad market index?

The Index draws its constituents from the MSCI EMU Index (the "Parent Index"), being an equity index calculated, maintained and published by international index supplier MSCI® and denominated in Euro. The Index tracks the total return net dividend performance of large and mid-capitalisation companies across 10 Developed Markets (DM) in the EMU.

How did this financial product perform with regard to the sustainability indicators to determine the alignment of the reference benchmark with the environmental or social characteristics promoted? The ESG Score was 0.00% higher than that of the reference benchmark (MSCI EMU ESG Universal LCS 5% Issuer Capped Total Return Net) (8.13 vs. 8.13).

A combined weighted Scope 1 and 2 average carbon intensity was 0.23% higher than that of the reference benchmark (MSCI EMU ESG Universal LCS 5% Issuer Capped Total Return Net) (48.23 vs. 48.13).

How did this financial product perform compared with the reference benchmark?

The ESG Score was 0.00% higher than that of the reference benchmark (MSCI EMU ESG Universal LCS 5% Issuer Capped Total Return Net) (8.13 vs. 8.13).

A combined weighted Scope 1 and 2 average carbon intensity was 0.23% higher than that of the reference benchmark (MSCI EMU ESG Universal LCS 5% Issuer Capped Total Return Net) (48.23 vs. 48.13).

How did this financial product perform compared with the broad market index?

The ESG Score was 4.89% higher than that of the parent benchmark (MSCI EMU Index) (8.13 vs 7.75).

A combined weighted Scope 1 and 2 average carbon intensity was 53.06% lower than that of the parent benchmark (MSCI EMU Index) (48.23 vs. 102.77).