UBAM - TECH GLOBAL LEADERS EQUITY

Monthly Institutional Factsheet | 31.07.2024

Marketing Communication for Professional Investors in Switzerland or Professional Investors as defined by the relevant laws, Fund classification under the Sustainable Financial Disclosure Regulation (SFDR): Article 8

PERFORMANCE & KEY METRICS

PERFORMANCE					
	Fund ¹	Index ²			
July 2024	-2.30%	1.61%			
YTD	16.73%	13.10%			
1Y	24.81%	17.02%			
3Y	16.99%	18.27%			
5Y	115.52%	118.48%			
10Y	-	-			
Since inception*	120.41%	140.47%			
2023	43.28%	22.20%			
2022	-35.05%	-18.36%			
2021	26.84%	16.34%			



*Inception date : 09.07.2018

The fund is actively managed. Past performance is not a guide to current or future results. See the disclaimer at the end of this document.

1 YEAR-ROLLING VOLATILITY



KEY METRICS**

	Fund ¹	Index ²		Fund ¹	Index ²
Annualised Volatility %	23.99	18.75	Sharpe Ratio	0.55	0.74
Annualised Tracking Error %	11.57	•	Information Ratio	-0.06	-
Beta	1.13	•	Jensen's Alpha %	-2.45	-
Max Drawdown %	-41.58	-29.90	Active Share	76.77	-
Drawdown begins at	19.11.2021	14.02.2020	Dividend Yield %	0.55	-
Period to recover (number of weeks)	69	13	AUM (USD Mn)	42.11	-

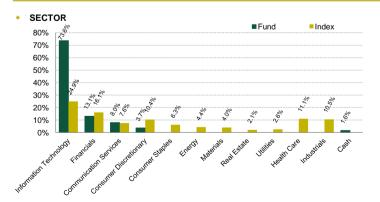
**Statistics computed over the last 5 years except Active share, Dividend Yield and AUM which are based on the current portfolio holdings

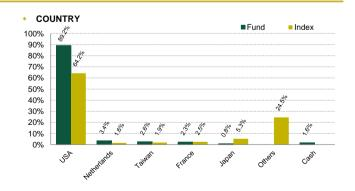
Source: UBP; data as at 31.07.2024

¹ Based on UBAM - Tech Global Leaders Equity IC-Share net of fees, USD, ISIN: LU1808465147

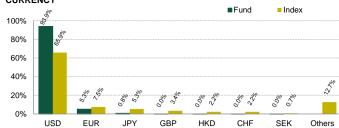
² The index is the MSCI AC World NR USD, provided for information purposes only. The investment objective does not aim to replicate the index. Prior to 01.05.2021, the index was the MSCI AC World IT NR. The performance presented is the composite performance of the former index from 09.07.2018 until 30.04.2021 and the MSCI AC World NR USD since 01.05.2021.

PORTFOLIO BREAKDOWNS









Source: UBP; data as at 31.07.2024

The index is the MSCI AC World NR USD, provided for information purposes only. The investment objective does not aim to replicate the index.

TOP 10 HOLDINGS

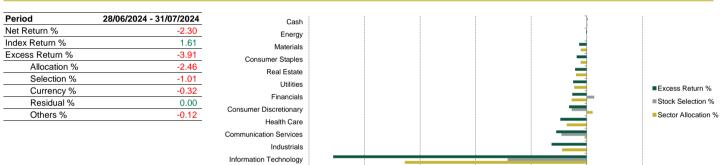
	Portfolio Weight	Index Weight		
Name	(end)	(end)	Country	Sector
MICROSOFT CORP	8.38%	3.94%	USA	Information Technology
NVIDIA CORP	6.02%	3.91%	USA	Information Technology
ALPHABET-C	5.89%	1.18%	USA	Communication Services
ORACLE CORP	4.83%	0.31%	USA	Information Technology
APPLE INC	4.74%	4.35%	USA	Information Technology
VISA-A	4.55%	0.56%	USA	Financials
MASTERCARD-A	4.09%	0.52%	USA	Financials
ARISTA NETWORKS	3.79%	0.12%	USA	Information Technology
AMAZON.COM INC	3.68%	2.34%	USA	Consumer Discretionary
INTUIT	3.54%	0.24%	USA	Information Technology
Total	49.5%	17.5%		

Source: UBP; data as at 31.07.2024

The index is the MSCI AC World NR USD, provided for information purposes only. The investment objective does not aim to replicate the index.

PERFORMANCE ATTRIBUTION

SECTOR PERFORMANCE ATTRIBUTION



-2.00

-1.50

-2.50



Period

Net Return %

Index Return %

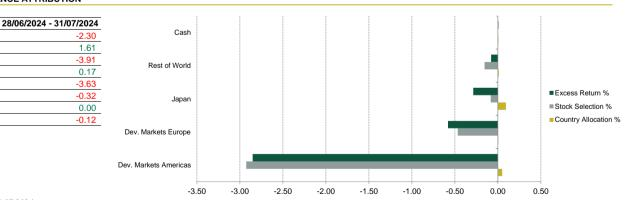
Excess Return %

Allocation %

Selection %

Currency %

Residual % Others %



-1.00

-0.50

0.00

0.50

Source: UBP; data as at 31.07.2024

Past performance is not a guide to current or future results. See the disclaimer at the end of this document.

TOP CONTRIBUTORS / DETRACTORS

MAIN RELATIVE CONTRIBUTORS

	Portfolio	Index	Portfolio	Portfolio	Excess Return		
Name	Weight (avg)	Weight (avg)	Return	Contribution	Contribution	Country	Sector
FISERV INC	3.06%	0.12%	9.75%	0.28%	0.24%	USA	Financials
ACCENTURE	2.36%	0.26%	9.44%	0.20%	0.16%	USA	Information Technology
MASTERCARD-A	3.80%	0.49%	5.22%	0.21%	0.13%	USA	Financials
ELI LILLY & CO.		0.96%			0.12%	USA	Health Care
META PLATFORMS-A		1.45%			0.11%	USA	Communication Services

MAIN RELATIVE DETRACTORS

	Portfolio	Index	Portfolio	Portfolio	Excess Return		
Name	Weight (avg)	Weight (avg)	Return	Contribution	Contribution	Country	Sector
CADENCE DESIGN SYST	2.53%	0.11%	-13.03%	-0.34%	-0.36%	USA	Information Technology
MICROSOFT CORP	8.68%	4.21%	-6.40%	-0.57%	-0.35%	USA	Information Technology
ALPHABET-C	6.03%	1.24%	-5.60%	-0.35%	-0.33%	USA	Communication Services
APPLIED MATERIALS	2.65%	0.25%	-9.62%	-0.28%	-0.30%	USA	Information Technology
ASML HLDG	2.77%	0.53%	-10.42%	-0.31%	-0.29%	Netherlands	Information Technology

Source: UBP; data as at 31.07.2024

The index is the MSCI AC World NR USD, provided for information purposes only. The investment objective does not aim to replicate the index. Past performance is not a guide to current or future results. See the disclaimer at the end of this document.

HISTORICAL ANALYSIS

PORTFOLIO DATA

	Jul-24	Jun-24	May-24	Apr-24	Mar-24	Feb-24	Jan-24
Top 10 holdings weight	49.5%	50.5%	50.7%	49.1%	48.3%	46.8%	47.0%
Number of holdings	32	32	32	32	31	31	31
Tracking Error (1 year)	11.9%	11.3%	10.9%	11.8%	11.5%	11.9%	11.7%
Beta (1 year)	1.31	1.26	1.24	1.22	1.13	1.07	1.09
Large Caps (> USD 10 billion)	100.0%	100.0%	100.0%	100.0%	100.0%	100.0%	100.0%
Mid Caps (USD 2-10 billion)	0.0%	0.0%	0.0%	0.0%	0.0%	0.0%	0.0%
Small Caps (< USD 2 billion)	0.0%	0.0%	0.0%	0.0%	0.0%	0.0%	0.0%

BETA AND TRACKING ERROR - TRAILING 52 WEEKS



Source: UBP: data as at 31.07.2024

ESG SECTION

• ESG Quality Score and Rating

	Fund	Index
ESG Quality Score	7.8	6.9
Environmental	6.4	6.1
Social	5.8	5.1
Governance	5.8	5.7
ESG Rating	AA	Α

Sources: UBP and MSCI ESG Research LLC – Reproduced by permission; data as at 31.07.2024 ESG Quality Score /10

Weighted Average Carbon Intensity (Tons CO2 / Sales in million of USD)

	Fund	Index
Weight Average Carbon Intensity	14.5	122.5

Source: @2024 MSCI ESG Research LLC – Reproduced by permission; data as at 31.07.2024

Although UBP SA's information providers, including without limitation, MSCI ESG Research LLC and its affiliates (the "ESG Parties"), obtain information from sources they consider reliable, none of the ESG Parties warrants or guarantees the originality, accuracy and/or completeness of any data herein. None of the ESG Parties makes any express or implied warranties of any kind, and the ESG Parties hereby expressly disclaim all warranties of merchantability and fitness for a particular purpose, with respect to any data herein. None of the ESG Parties shall have any liability for any errors or omissions in connection with any data herein. Further, without limiting any of the foregoing, in no event shall any of the ESG Parties have any liability for any direct, indirect, special, punitive, consequential or any other damages (including lost profits) even if notified of the possibility of such damages.

ESG Rating

The ESG Rating is derived from ESG Quality Score. The score is mapped to a seven-letter scale: best (AAA) to worst (CCC). The ESG Quality Score is mapped to a Letter Rating as follows: [8.6,10] - > AAA; [7.1, 8.6] -> AA; [5.7, 7.1] -> A; [4.3, 5.7] -> BBB; [2.9, 4.3] -> BB; [1.4, 2.9] -> B, [0; 1.4] -> CCC.

ESG Quality Score

The ESG Quality Score represents either the ESG Ratings Final Industry-Adjusted Score or Government Adjusted ESG Score of the issuer. ESG Ratings indicate how well an issuer manages its most material ESG risks relative to sector peers. Government Ratings indicates overall environmental, social, and governance (ESG) performance of a region. While the three underlying scores (Environmental, Social, Governance) are absolute scores, the ESG Quality Score is relative to industry/regional peers and thus cannot be easily deducted from the three underlying scores.

Environmental Score

The ESG Environmental Score represents either the Intangible Value Assessment (IVA) Environmental Pillar Score or Government Rating Environmental Pillar Score of the issuer. The score indicates how well an issuer manages its environmental issues. Score ranges from 0-10. The Environmental Pillar Score represents the weighted average of all Key Issues that fall under the Environment Pillar.

Social Score

The ESG Social Score represents either the Intangible Value Assessment (IVA) Social Pillar Score or Government Rating Social Pillar Score of the issuer. The score indicates how well an issuer manages its social issues. Score ranges from 0-10. The Social Pillar Score represents the weighted average of all Key Issues that fall under the Social Pillar.

Governance Score

The ESG Governance Score represents either the Intangible Value Assessment (IVA) Governance Pillar Score or Government Rating Governance Pillar Score of the issuer. The score indicates how well an issuer manages its governance issues. Score ranges from 0-10. The Governance Pillar Score represents the weighted average of all Key Issues that fall under the Governance Pillar.

GENERAL INFORMATION

Name	UBAM - Tech Global Leaders Equity	Applicable Management fee ¹	AC USD: 1.50% IC USD: 1.00% UC USD: 1.00%
Legal form	Sub-fund of UBAM, Luxembourg Incorporated SICAV, UCITS		
Base Currency	USD	Registered Countries ²	CH, DK, ES, FI, IT, LU, NO, PT, SE, UK, SG,
Currency Hedged Share Classes	CHF, EUR, GBP, SEK	ISIN	AC USD: LU1808464173 IC USD: LU1808465147 UC USD: LU1808466202
Cut-off time	13:00 (LU time)	Bloomberg Ticker	AC USD: UBTLAUC LX IC USD: UBTLIUC LX
Inception date	09/07/2018	Investment Manager	Union Bancaire Privée, UBP SA
Minimum Investment	None	Depositary Bank	BNP Paribas S.A. Luxembourg Branch
Liquidity	Daily	Administrator	CACEIS Bank, Luxembourg Branch

1 Main share classes mentioned. Other share classes are available. I: Institutional share class. U: RDR compliant share class. C: Capitalisation share class.

² We remind you that depending on the country, certain share classes may or may not be registered. Please inform yourself about them before any subscription. Subscriptions to shares of the Fund can only be made on the basis of the current Key Information Document (KID) or Key Investor Information Document (KID as appropriate), the full prospectus of the Fund, accompanied by the latest available audited annual report and the latest semi-annual report, if published thereafter and available from the fund's headquarters, the general distributor (Union Bancaire Privée, UBP SA, Geneva), or from the local representative for their country.

DISCLAIMER

This is a marketing document and is intended for informational and/or marketing purposes only. It is intended to be used only by the person(s) to whom it was delivered. It may not be reproduced (in whole or in part) or delivered, given, sent distribution only to persons who are Professional clients in Switzerland or Professional clients on a equivalent category of investor as defined by the relevant laws (all such persons together being referred to as in the date of issue. This document is for distribution, only at Relevant Persons. "In sum stort be acted on or relied on or by persons who are not Relevant Persons." In is on Linet of data for distribution, publication, or use would be unlawful, nor is it directed at any person or entity at which it would be unlawful to direct such a document. In particular, this document may not be distributed in the United States of America. This document has not been produced by UBP's financial analysis and is not been produced to UBP's financial analysis. Reasonable efforts have been made to ensure that the content of this document is based on information and data obtained from reliable sources. However, UBP has not verified the information from third sources in this document and does not guarantee its accuracy or completeness. UBP makes no representations, provides no warranty and gives no undertaking, express or implied, regarding any of the information role to correct any inaccuracies in it which may become apparent. This document may refer to the past performance of investorer lis subject to change without prior notice. UBP gives no undertaking to update the source commissions on missions or missions or missions or mission or missi advecting or provides to budgets; they are purely illustrivi

Dursuant to Repulsion (EU) 2019/2088 of the European Parliament and of the Council of 27 November 2019 on sustainability-related disclosures in the financial services sector (the "Disclosures Regulation" or "SEDR") funds are required to make certain Pursuant to Regulation⁷ (EU) 2019/2088 of the European Parliament and of the Council of 27 November 2019 on sustainability-related disclosures runds falling under the scope of Article 5 of the SFDR are those which have been deemed not to pursue an investment approach that explicitly promotes environmental or social characteristics or have been deemed not to pursue an investment approach that explicitly promotes environmental or social characteristics or have been deemed not to pursue an investment approach that explicitly promotes environmental or social characteristics or have been deemed not to pursue an investment approach that explicitly promotes environmental values and product do not take into account the EU criteria for environmentally sustainabile investment approach that explicitly promotes environmental and or social characteristics or have been deemed not be sustainability risks and principal adverse inpacts as stipulated in the SFDR are described in the fund's properties. Fund falling under the scope of Article 6 of the SFDR are been deemed not to pursue an investment approach that explicitly approves explicitly approace that explicitly approves explicitly approves explicitly approve and the prospectus. In addition, unless otherwise specified, all funds apply the UBP Responsible investment pdicy, which is available on thttps://www.ubp.com/ent/investment-expertise/responsible/investment-expertise/responsible/investment-expertise/responsible/investment-expertise/responsible/investment-expertise/responsible/investment expertise/responsible/investment expertise/responsible/investm

This content is being made available in the following countries:

Switzerland: UBP is authorised and regulated in Switzerland by the Swiss Financial Market Supervisory Authority (FINMA). The head office is Union Bancaire Privée, UBP SA, 96-98 rue du Rhône, P.O. Box 1320, 1211 Geneva 1, Switzerland. ubp@ubp.com | www.ubp.com

United Kingdom: UBP is authorised in the United Kingdom by the Prudential Regulation Authority (PRA) and is subject to regulation by the Financial Conduct Authority (FCA) and limited regulation by the PRA.

France: Sales and distribution are carried out by Union Bancaire Gestion Institutionnelle (France) SAS, a management company licensed by the French Autorité des Marchés Financiers, - licence n° AMF GP98041; 116, av. des Champs Elysées I 75008 Paris, France T +33 1 75 77 80 80 Fax +33 1 44 50 16 19 www.ubpamfrance.com

Luxembourg: through UBP Asset Management (Europe) S.A., a Management Company authorised under Chapter 15 of the Law of 17 December 2010 relating to undertakings for collective investment (the "2010 Law") and an Alternative Investment Fund Manager authorised under the Law of 12 July 2013 (the "AIFM Law"), which manages undertakings for collective investment subject to Part I of the 2010 law and other types of funds which qualify as alternative investment funds. 287-289, route d'Arlon P.O. Box 79 1150 Luxembourg T +352 228 007-1 F +352 228 007 221.

Hong Kong: UBP Asset Management Asia Limited (CE No.: AOB278) is licensed with the Securities and Futures Commission to carry on Type 1 – Dealing in Securities, Type 4 – Advising on Securities and Type 9 – Asset Management regulated nong top Asset Management Asia Limited (LE NO.: AOUZ/0) is licensed with the Securities and Futures Commission to carry on type 4 – Advising on Securities, type 4 – Advising on Securities, type 4 – Advising on Securities and Futures Commission though Kong. Investment involves risks. Past performance is not indicative of future performance. Investors should refer to the fund prospectus for further details, including the product features and risk factors. The document is intended only for Institutional Professional Investors and not for public distributions. The contents of this document are not advice. The information does not take into account your specific investment and any attachments/links contained in this document are not advice. The information does not take into account your specific investment objectives, financial situation and investment needs and is not designed as a substitute for professional advice. You should seek independent professional advice regarding the suitability of an investment needs and is not designed as a substitute for professional advice. You should seek independent professional advice regarding the suitability of an investment needs and is not designed as a substitute for professional advice. You should seek independent professional advice regarding the suitability of an investment needs and is not designed as a substitute for professional advice. You should seek independent professional advice regarding the suitability of an investment needs and is not designed as a substitute for professional advice. You should seek independent professional advice regarding the suitability of an investment needs and is not designed as a substitute (UBP AM Asia) and all of its adfiliates accept no liability for any errors or omissions. Please note that the information may also have become outdated since its publication. UBP AM Asia and set on the information in advice information is accurate, reliable or complete. In particular, any information sourced from third parties is not necessarily endor

Singapore: This document is intended only for accredited investors and institutional investors as defined under the Securities and Futur es Act (Cap. 289 of Singapore) ("SFA"). Persons other than accredited investors or institutional investors as defined under the Securities and Futur es Act (Cap. 289 of Singapore) ("SFA"). Persons other than accredited investors or institutional investors and institutional investors and institutional investors and unst not act upon or rely upon any of the information in this document. The financial products or services to which this material relates will only be made available to clients who are accredited investors or institutional investors under the SFA. This document has not been registered as a prospectus with the MAS. Accoundingly, this document or material relates will in connection with the offer or sale, or invitation for subscription or purchase, of this product may not be circulated or distributed, nor may the product be offered or sold, or be made the subject of an invitation for subscription or purchase, whether directly or indirectly, to persons in Singapore other t han (i) to institutional investors specified in Section 274 or 304 of the Securities Act (Cap. 289) of Singapore ("SFA"), (iii) to relevant persons pursuant to Section 275(1) or 305(1), or any person pursuant to Section 276(1) and 305(2) of the SFA, and in accordance with the conditions of, any other applicable provision of the SFA. This documental pursuant to, and in accordance with the conditions of any other securities pursuant to. Section 276(1) and 205(1), or any person pursuant to Section 276(1) and 305(2) of the SFA, and in accordance with the conditions of, any other applicable provision of the SFA. This document by the flower securities pursuant to. Action 205(1) and 205(1) of any person pursuant to Section 276(1) and 205(1) of any person pursuant to Section 276(1) and 205(1) of any person pursuant to Section 276(1) and 205(1) of any person pursuant to Section 276(1) any approximation of the Authority of Singapore

Any subscriptions not based on the funds' latest prospectuses, KIDs or KIIDs (as appropriate), annual or semi-annual reports or other relevant legal documents (the "Funds' Legal Documents") shall not be acceptable. The KID is also available in the local Any subscriptions not based on the funds takes prospectates, hits of KNUDS (as appropriate); antitional destination and activation and activatis and activates and activata