Monthly Institutional Factsheet



UBAM - EM Responsible Local Bond

Monthly Institutional Factsheet | | 30.08.2024

Marketing Communication for Professional Investors in Switzerland or Professional Investors as defined by the relevant laws, Fund classification under the Sustainable Financial Disclosure Regulation (SFDR): Article 8

PERFORMANCE & KEY METRICS

PERFORMANCE				
	Fund ¹	Index ²		
August 2024	3.91%	3.17%		
YTD	1.41%	-		
1Y	7.82%	-		
3Y	-	-		
5Y	-	-		
10Y	-	-		
Since inception*	4.09%	-		
2023	14.78%	-		
2022	-8.92%	-		
2021	-	-		

*Inception date : 10.11.2021

Past performance is not a guide to current or future results. See the disclaimer at the end of this document.

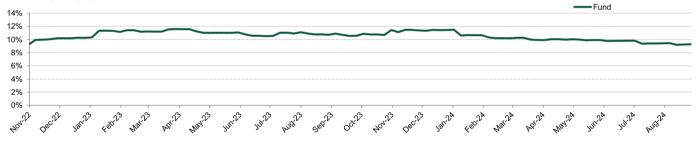


ISIN : LU2351016709 (IC - Share USD)

The index, JPM ESG GBI EM Global Diversified, has been in place since 01.03.2024, prior to that only the fund's performance was shown. Provided for information purposes only, the investment objective does not aim to replicate the index. * rebased at 100

NAV: 104.09 USD

• 1 YEAR-ROLLING VOLATILITY



KEY METRICS

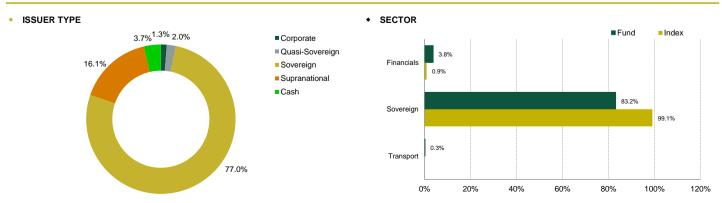
	Fund ¹	Index ²		Fund ¹	Index ²
Annualised Volatility** (%)	9.89	-	Modified Duration	5.34	5.11
Annualised Tracking Error** (%)	-		Average Coupon (%)	6.24	5.57
Sharpe Ratio** (%)	-0.18	-	Average Rating	A-	BBB+
Yield to Worst (%)	8.01	6.59	Average Life, in year	7.20	7.36
Current Yield (%)	5.39	5.49	Number of EM issuers	33	26
Active Share	87.78		AUM (USD Mn)	130.11	-
**Statistics computed since inception			i		

Source: UBP; data as at 30.08.2024

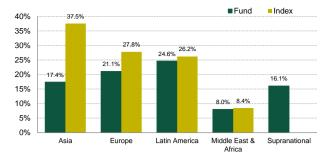
¹ Based on UBAM - EM Responsible Local Bond IC-Share net of fees, USD, ISIN: LU2351016709

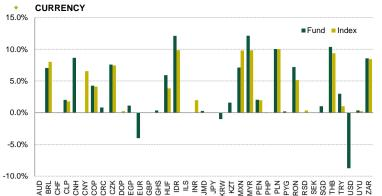
² The index is the JP Morgan ESG GBI EM Global Diversified, provided for information purposes only, it has been in place since 01.03.2024. The investment objective does not aim to replicate the index.

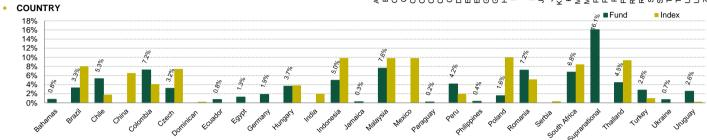
PORTFOLIO BREAKDOWNS

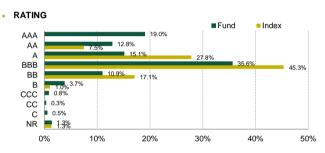














Source: UBP; data as at 30.08.2024

Issuer Type, Currency and credit rating breakdowns are based on the full portfolio holdings. Sector, Region, Country and Maturity breakdowns are based on EM holdings only. The index is the JP Morgan ESG GBI EM Global Diversified, provided for information purposes only. The investment objective does not aim to replicate the index.

TOP 10 HOLDINGS*

Name	Weight (%)	Coupon (%)	Currency	Maturity	Rating	Country	Sector
INDONESIA (REPUBLIC OF)	3.81	7.13	IDR	15/06/2043	BBB	Indonesia	Sovereign
EUROPEAN INVESTMENT BANK MTN RegS	3.52	2.60	CNH	29/09/2026	AAA	Supranational	Sovereign
BRAZIL FEDERATIVE REPUBLIC OF (GOV	3.30	0.00	BRL	01/01/2026	BB	Brazil	Sovereign
MALAYSIA (GOVERNMENT)	3.23	4.70	MYR	15/10/2042	А	Malaysia	Sovereign
HUNGARY (GOVERNMENT)	3.00	7.00	HUF	24/10/2035	BBB	Hungary	Sovereign
ASIAN DEVELOPMENT BANK MTN	2.91	2.50	CNH	15/02/2027	AAA	Supranational	Sovereign
CHILE (REPUBLIC OF)	2.85	7.00	CLP	01/05/2034	А	Chile	Sovereign
COLOMBIA (REPUBLIC OF)	2.75	13.25	COP	09/02/2033	BBB-	Colombia	Sovereign
THAILAND KINGDOM OF (GOVERNMENT)	2.69	1.60	THB	17/06/2035	BBB+	Thailand	Sovereign
MALAYSIA (GOVERNMENT)	2.65	3.76	MYR	22/05/2040	А	Malaysia	Sovereign
Total	30.70						

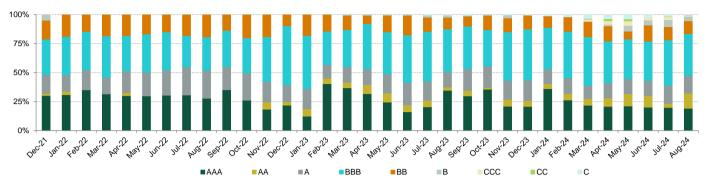
Source: UBP; data as at 30.08.2024

*Top 10 holdings are based on EM Holdings only.

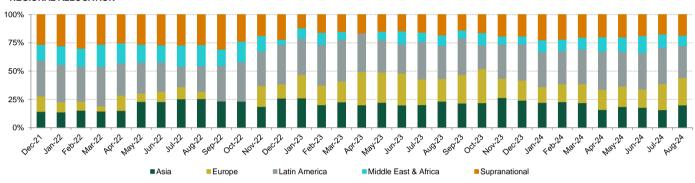
HISTORICAL ANALYSIS

PORTFOLIO DATA							
	Aug-24	Jul-24	Jun-24	May-24	Apr-24	Mar-24	Feb-24
Top 10 EM holdings weight	30.7%	31.1%	31.5%	30.1%	34.6%	32.5%	29.9%
Number of holdings	66	65	60	66	63	67	70
Yield to Worst	8.0%	10.0%	10.4%	11.1%	9.9%	8.1%	7.3%
Average Rating	A-						

PORTFOLIO CREDIT QUALITY



REGIONAL ALLOCATION



Source: UBP; data as at 30.08.2024

ESG SECTION

	Fund	Index *
ESG Quality Score	5.5	4.5
Environmental	5.7	5.5
Social	6.3	6.0
Governance ESG Rating	6.2 BBB	5.7 BBB

Source: @2024 MSCI ESG Research LLC – Reproduced by permission; data as at 30.08.2024 ESG Quality Score /10

	Fund	Index *
Weight Average Carbon Intensity**	2.7	0.0
Weighted Average Carbon Intensity Coverage	17.0%	0.0%
Weight Average GHG Intensity***	642.1	774.7
Weighted Average GHG Intensity Coverage	78.6%	99.1%

Source: @2024 MSCI ESG Research LLC - Reproduced by permission; data as at 30.08.2024

* The index is the JP Morgan GBI EM Global Diversified, provided for information purposes only. The investment objective does not aim to replicate the Index.

**(tons CO2e/\$M Sales) - Corporate issuers

***(tons CO2e/\$M GDP) - Sovereign issuers

Although UBP SA's information providers, including without limitation, MSCI ESG Research LLC and its affiliates (the "ESG Parties"), obtain information from sources they consider reliable, none of the ESG Parties warrants or guarantees the originality, accuracy and/or completeness of any data herein. None of the ESG Parties makes any express or implied warranties of any kind, and the ESG Parties hereby expressly disclaim all warranties of merchantability and fitness for a particular purpose, with respect to any data herein. None of the ESG Parties shall have any liability for any errors or omissions in connection with any data herein. Further, without limiting any of the foregoing, in no event shall any of the ESG Parties have any liability for any direct, indirect, special, punitive, consequential or any other damages (including lost profits) even if notified of the possibility of such damages.

ESG Rating

The ESG Rating is derived from ESG Quality Score. The score is mapped to a seven-letter scale: best (AAA) to worst (CCC). The ESG Quality Score is mapped to a Letter Rating as follows: [8.6, 10] -> AAA; [7.1, 8.6] -> AA; [5.7, 7.1] -> A; [4.3, 5.7] -> BBB; [2.9, 4.3] -> BB; [1.4, 2.9] -> B, [0; 1.4] -> CCC.

ESG Quality Score

The ESG Quality Score represents either the ESG Ratings Final Industry-Adjusted Score or Government Adjusted ESG Score of the issuer. ESG Ratings indicate how well an issuer manages its most material ESG risks relative to sector peers. Government Ratings indicates overall environmental, social, and governance (ESG) performance of a region. While the three underlying scores (Environmental, Social, Governance) are absolute scores, the ESG Quality Score is relative to industry/regional peers and thus cannot be easily deducted from the three underlying scores. The net exposure of ESG rating positive trend, ESG rating negative trend and ESG tail risk (specifically holdings with CCC and B ESG Ratings) are applied as a multiplier to the weighted average score to calculate the ESG Quality Score.

Environmental Score

The ESG Environmental Score represents either the Intangible Value Assessment (IVA) Environmental Pillar Score or Government Rating Environmental Pillar Score of the issuer. The score indicates how well an issuer manages its environmental issues. Score ranges from 0-10. The Environmental Pillar Score represents the weighted average of all Key Issues that fall under the Environment Pillar.

Social Score

The ESG Social Score represents either the Intangible Value Assessment (IVA) Social Pillar Score or Government Rating Social Pillar Score of the issuer. The score indicates how well an issuer manages its social issues. Score ranges from 0-10. The Social Pillar Score represents the weighted average of all Key Issues that fall under the Social Pillar.

Governance Score

The ESG Governance Score represents either the Intangible Value Assessment (IVA) Governance Pillar Score or Government Rating Governance Pillar Score of the issuer. The score indicates how well an issuer manages its governance issues. Score ranges from 0-10. The Governance Pillar Score represents the weighted average of all Key Issues that fall under the Governance Pillar.

GENERAL INFORMATION

Name	UBAM - EM Responsible Local Bond	Applicable Management fee ¹	AC USD: 1.30% IC USD: 0.50% UC USD: 0.65%
Legal form	Sub-fund of UBAM, Luxembourg Domiciled SICAV, UCITS	Registered Countries ²	AT, CH, DE, DK, ES, FI, FR, IT, LU, NL, NO, PT, SE, UK, SG,
Base Currency	USD	ISIN	AC USD LU2351007468 IC USD: LU2351016709 UC USD: LU2351013789
Currency Hedged Share Classes	AUD, CHF, EUR, GBP, SEK, SGD	Bloomberg Ticker	AC USD UBSLBAU LX
Cut-off time	13:00 (LU time)		IC USD: UBSLBIU LX UC USD: UBSLBUU LX
Inception date	10/11/2021	Investment Manager	Union Bancaire Privée, UBP SA
Minimum Investment	None	Depositary Bank	BNP Paribas S.A. Luxembourg Branch
Liquidity	Daily	Administrator	CACEIS Bank, Luxembourg Branch

¹ Main share classes mentioned. Other share classes are available. I: Institutional share class. U: RDR compliant share class. C: Capitalisation share class.

²We remind you that depending on the country, certain share classes may or may not be registered. Please inform yourself about them before any subscription. Subscriptions to shares of the Fund can only be made on the basis of the current Key Information Document (KID) or Key Investor Information Document (KIID as appropriate), the full prospectus of the Fund, accompanied by the latest available audited annual report and the latest semi-annual report, if published thereafter and available from the fund's headquarters, the general distributor (Union Bancaire Privée, UBP SA, Geneva), or from the local representative for their country.

DISCLAIMER

This is a marketing document and is intended for informational and/or marketing purposes only. It is intended to be used only by the person(s) to whom it was delivered. It may not be reproduced (in whole or in part) or delivered, given, sent or in any other way made accessible, to any other person withour the prior written approval of Union Bancaire Privée, UBP SA or any entity of the UBP Group (UBP). This document is for distribution only to persons who are Professional Clients or an equivalent category of investors as defined to its is. This document is for distribution, publication, or use, in whole or in part, in any jurisdiction where such distribution, publication, or use would be unlawful, nor is it directed at any person who are not Relevant Persons. It is not intended for distribution, publication, or use, in whole or in part, in any jurisdiction where such distribution, publication, or use would be unlawful, nor is it directed at any person entity at which it would be unlawful to direct such a document. In particular, this document may not be distributed in the United States of America and/or to US persons (including US citizens residing outside the United States of America). This document thas not been produced by UBP's financial analysis. Reasonable efforts have been motion addita obtained from reliable sources. However, UBP has not verified the information and information and does not age rante to any variance in its subject to any guidelines on financial research and independence of financial analysis. Reasonable efforts have been may liability whatsoever for any errors, omissions or missitatements. The information contained herein is subject to change without prior notice. UBP gives on undertaking to update this document to to correct any linaccuracies in it which may become apparent. This document may role back some or all of their original capital. Any performance is not a guide to current or future results. The value of investment interests and effect ant inis document and does not take indo a

assimilation by calling this hallber, you consent to this recording. Pursuant to Regulation (EU) 2019/2088 of the European Parliament and of the Council of 27 November 2019 on sustainability-related disclosures in the financial services sector (the "Disclosures Regulation" or "SFDR"), funds are required to make certain disclosures. Funds falling under the scope of Article 6 of the SFDR are those which have been deemed not to pursue an investment approach that explicitly promotes environmental or social characteristics or has sustainable investment as its objective. The investments underlying such financial products do not take into account the EU criteria for environmentally sustainable economic activities. Notwithstanding this classification, the Investment Managers may take account of certain sustainability risks as further described in the fund's prospectus. Funds falling under the scope of Articles 8 or 9 of the SFDR are those subject to sustainability risks within the meaning of the SFDR. The sustainability risks and principal adverse impacts (PAIs) as stipulated in the SFDR are described in the prospectus. In addition, unless otherwise specified, all funds apply the UBP Responsible Investment Policy, which is available on <u>https://www.ubp.com/en/investment-expertise/responsible-investment</u>

UBP relies on information and data collected from third-party ESG data providers (the "ESG Parties"). Although UBP applies a proven process for selecting ESG Parties, this data may prove to be incorrect or incomplete. UBP's processes and proprietary ESG methodology may not necessarily appropriately capture ESG risks. Indeed, to date, data related to sustainability risks or PAIs are either not available or not yet systematically and fully disclosed by issuers, may be incomplete and may follow various differing methodologies. Most of the information on ESG factors is based on historical data that may not reflect the future ESG performance or risks of the investments.

Although UBP's ESG Parties obtain information from sources they consider reliable, none of the ESG Parties warrants or guarantees the originality, accuracy and/or completeness of any data herein. None of the ESG Parties makes any express or implied warranties of any kind, and the ESG Parties hereby expressly disclaim all warranties of merchantability and fitness for a particular purpose, with respect to any data herein. None of the ESG Parties shall accept any liability for any errors or omissions in connection with any data herein. Further, without limiting any of the foregoing, in no event shall any of the ESG Parties accept any liability for any errors or omissions in connection with any data herein. Further, without limiting any of the foregoing, in no event shall any of the ESG Parties accept any liability for any errors or omissions in connection with any data herein.

Indirect, Any subscriptions not based on the funds' latest prospectuses, KIDs or KIIDs (as appropriate), annual or semi-annual reports or other relevant legal documents (the "Funds' Legal Documents") shall not be acceptable. The KID is also available in the local language of each country where the share class is registered and available on UBP Website: https://www.ubp.com/en/funds.html. The Funds' Legal Documents may be obtained free of charge from Union Bancaire Privée, UBP SA, 96-98 rue du Rhône, P.O. Box 1320, 1211 Geneva 1, Switzerland (UBP), from UBP Asset Management (Europe) S.A., 287–289 route d'Arlon, 1150 Luxembourg, Grand Duchy of Luxembourg, and from Union Bancaire Gestion Institutionnelle (France) SAS, 116 avenue des Champs–Elysées, 75008 Paris, France. The English version of the prospectus of the Fund as well as a summary of investor rights associated with an investment in the Fund are available on www.ubp.com. The fund's management company may decide to terminate or cause to terminate the arrangements made for the marketing of its collective investment undertakings in accordance with Article 93a of Directive 2009/65/EC. The Swiss representative and paying agent of the foreign funds mentioned herein is UBP. The Funds' Legal Documents may be obtained free of charge from UBP, as indicated above.

This content is being made available in the following countries:

Switzerland: UBP is authorised and regulated in Switzerland by the Swiss Financial Market Supervisory Authority (FINMA). The head office is Union Bancaire Privée, UBP SA, 96-98 rue du Rhône, P.O. Box 1320, 1211 Geneva 1, Switzerland. ubp@ubp.com | www.ubp.com

United Kingdom: UBP is authorised in the United Kingdom by the Prudential Regulation Authority (PRA) and is subject to regulation by the Financial Conduct Authority (FCA) and limited regulation by the PRA. France: Sales and distribution are carried out by Union Bancaire Gestion Institutionnelle (France) SAS, a management company licensed by the French Autorité des Marchés Financiers, - licence n° AMF GP98041; 116, av. des Champs Elysées I 75008 Paris, France T +33 1 75 77 80 80 Fax +33 1 44 50 16 19 www.ubpamfrance.com

Luxembourg: through UBP Asset Management (Europe) S.A., a Management Company authorised under Chapter 15 of the Law of 17 December 2010 relating to undertakings for collective investment (the "2010 Law") and an Alternative Investment

Fund Manager authorised under the Law of 12 July 2013 (the "AIFM Law"), which manages undertakings for collective investment subject to Part I of the 2010 law and other types of funds which qualify as alternative investment funds. 287-289, route d'Arlon P.O. Box 79 1150 Luxembourg T +352 228 007-1 F +352 228 007 221.

investment funds. 287-289, route d'Arlon P.O. Box 79 1150 Luxembourg T +352 228 0071 F +352 228 007 221. Hong Kong: UBP Asset Management Asia Limited (CE No.: AOB278) is licensed with the Securities and Futures Commission to carry on Type 1 – Dealing in Securities, Type 4 – Advising on Securities and Type 9 – Asset Management regulated activities. The document is intended only for Institutional or Corporate Professional Investor and not for public distribution. The contents of this document have not been reviewed by the Securities and Futures Commission in Hong Kong. Investment involves risks. Past performance is not indicative of future performance. Investors should refer to the fund prospectus for further details, including the product features and risk factors. The document is intended only for Institutional Professional Investor and not for public distribution. The contents of this document and any attachments/links contained in this document are for general information only and are not advice. The information does not take into account your specific investment objectives, financial situation and investment needs and is not designed as a substitute for professional advice. You should seek independent professional advice regarding the suitability of an investment product, taking into account your specific investment objectives, financial situation and investment needs before making an investment. The contents of this document nave any attachments/links contained in this document have been prepared in good faith. UBP Asset Management Asia Limited (UBP AM Asia) and I of its affiliates accept no liability for any errors or omissions. Please note that the information may also have become outdated since its publication. UBP AM Asia makes no representation that such information is accurate, reliable or complete. In particular, any information sourced from third parties is not necessarily endorsed by UBP AM Asia, and UBP AM Asia has not checked the accuracy or completeness of such third-party information.

Singapore: This document is intended only for accredited investors and institutional investors as defined under the Securities and Futures Act (Cap. 289 of Singapore) ("SFA"). Persons other than accredited investors or institutional investors (as defined in the SFA) are not the intended recipients of this document and must not act upon or rely upon any of the information in this document. The financial products or services to which this material relates will only be made available to clients who are accredited investors or institutional investors under the SFA. This document has not been registered as a prospectus with the MAS. Accordingly, this document and any other document or material in connection with the differ or sale, or invitation for subscription or purchase, of this product may not be circulated or distributed, nor may the product be offered or sold, or be made the subject of an invitation for subscription or purchase, whether directly or indirectly, to persons in Singapore (ther than (i) to institutional investors under Section 274 or 304 of the Securities and Futures Act (Cap. 289) of Singapore (tSFA"). (ii) to relevant persons pursuant to Section 275(1) or 305(2) of the SFA, and in accordance with the conditions of, any other applicable provision of the SFA. This advertisement has not been reviewed by the Monetary Authority of Singapore.