# Monthly Institutional Factsheet



## **UBAM - Global Equity**

#### Monthly Institutional Factsheet | 30.08.2024

Marketing Communication for Professional Investors in Switzerland or Professional Investors as defined by the relevant laws, Fund classification under the Sustainable Financial Disclosure Regulation (SFDR): Article 8

#### PERFORMANCE & KEY METRICS

PERFORMANCE					
	Fund <sup>1</sup>	Index <sup>2</sup>			
August 2024	2.72%	2.54%			
YTD	19.57%	15.97%			
1Y	26.59%	23.44%			
3Y	2.75%	18.32%			
5Y	72.48%	77.35%			
10Y	-	-			
Since inception*	130.48%	142.50%			
2023	16.94%	22.20%			
2022	-26.79%	-18.36%			
2021	16.94%	18.54%			

<sup>\*</sup>Inception date : 31.01.2015

The fund is actively managed. Past performance is not a guide to current or future results. See the disclaimer at the end of this document

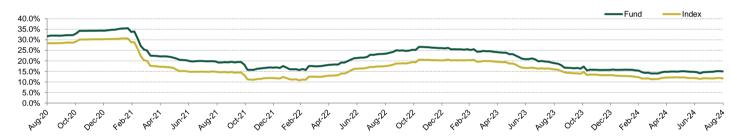
# \*\* HISTORICAL TRACK RECORD \*\* 260 240 220 200 180 160 140

ISIN: LU1088697633 (IC - Share USD)

\* rebased at 100

NAV: 230.48 USD





san hay sept so

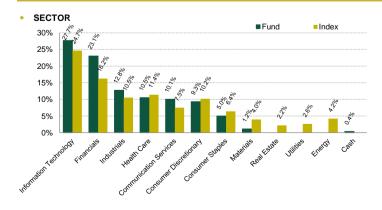
100

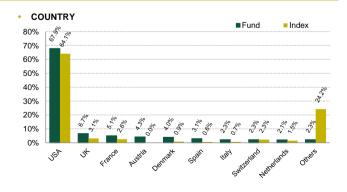
#### **KEY METRICS\*\***

	Fund <sup>1</sup>	Index <sup>2</sup>		Fund <sup>1</sup>	Index <sup>2</sup>
Annualised Volatility %	22.49	18.52	Sharpe Ratio	0.41	0.53
Annualised Tracking Error %	6.82	-	Information Ratio	-0.09	-
Beta	1.17	-	Jensen's Alpha %	-2.29	-
Max Drawdown %	-37.55	-31.39	Active Share	74.56	-
Drawdown begins at	12.11.2021	14.02.2020	Dividend Yield %	1.28	-
Period to recover (number of weeks)	≥ 98	23	AUM (USD Mn)	19.37	-

<sup>\*\*</sup>Statistics computed over the last 5 years except Active share, Dividend Yield and AUM which are based on the current portfolio holdings

#### PORTFOLIO BREAKDOWNS





Source: UBP; data as at 30.08.2024

<sup>&</sup>lt;sup>1</sup> Based on UBAM - Global Equity IC-Share net of fees, USD, ISIN: LU1088697633

<sup>&</sup>lt;sup>2</sup> The index is the MSCI AC World NR USD, provided for information purposes only. The investment objective does not aim to replicate the index.

#### CURRENCY Index 9. 80% 60% 40% 20% 0% USD EUR GBP DKK CHF HKD RUB SEK Others

Source: UBP; data as at 30.08.2024

The index is the MSCI AC World NR USD, provided for information purposes only. The investment objective does not aim to replicate the index.

#### **TOP 10 HOLDINGS**

	Portfolio Weight	Index Weight		·
Name	(end)	(end)	Country	Sector
NVIDIA CORP	6.35%	3.89%	USA	Information Technology
ALPHABET-C	4.52%	1.10%	USA	Communication Services
MICROSOFT CORP	4.42%	3.84%	USA	Information Technology
META PLATFORMS-A	3.68%	1.49%	USA	Communication Services
ELI LILLY & CO.	3.08%	1.01%	USA	Health Care
AMAZON.COM INC	3.05%	2.18%	USA	Consumer Discretionary
NOVO NORD BR/RG-B	2.96%	0.59%	Denmark	Health Care
APPLE INC	2.42%	4.38%	USA	Information Technology
SALESFORCE.COM	2.36%	0.32%	USA	Information Technology
QUANTA SERVICES	2.30%	0.05%	USA	Industrials
Total	35.1%	18.9%		

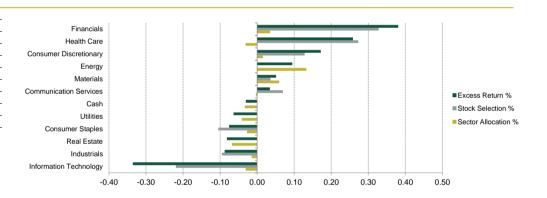
Source: UBP; data as at 30.08.2024

The index is the MSCI AC World NR USD, provided for information purposes only. The investment objective does not aim to replicate the index.

### PERFORMANCE ATTRIBUTION

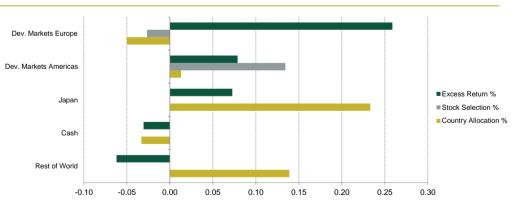
#### SECTOR PERFORMANCE ATTRIBUTION

Period	31/07/2024 - 30/08/2024
Net Return %	2.72
Index Return %	2.54
Excess Return %	0.18
Allocation %	-0.01
Selection %	0.42
Currency %	-0.09
Residual %	0.00
Others %	-0.14



#### **COUNTRY PERFORMANCE ATTRIBUTION**

31/07/2024 - 30/08/2024
2.72
2.54
0.18
0.30
0.11
-0.09
0.00
-0.14



Source: UBP; data as at 30.08.2024

Past performance is not a guide to current or future results. See the disclaimer at the end of this document.

#### TOP CONTRIBUTORS / DETRACTORS

#### MAIN RELATIVE CONTRIBUTORS

	Portfolio	Index	Portfolio	Portfolio	Excess Return		
Name	Weight (avg)	Weight (avg)	Return	Contribution	Contribution	Country	Sector
ELI LILLY & CO.	2.99%	0.97%	19.48%	0.55%	0.32%	USA	Health Care
HALEON RG	1.94%	0.04%	12.40%	0.23%	0.19%	UK	Consumer Staples
INDITEX	2.02%	0.07%	11.69%	0.23%	0.18%	Spain	Consumer Discretionary
META PLATFORMS-A	3.77%	1.52%	9.79%	0.38%	0.17%	USA	Communication Services
ALPHABET-A		1.30%			0.09%	USA	Communication Services

#### MAIN RELATIVE DETRACTORS

	Portfolio	Index	Portfolio	Portfolio	Excess Return		
Name	Weight (avg)	Weight (avg)	Return	Contribution	Contribution	Country	Sector
ALPHABET-C	4.70%	1.14%	-4.64%	-0.26%	-0.23%	USA	Communication Services
APPLIED MATERIALS	2.36%	0.22%	-6.91%	-0.17%	-0.20%	USA	Information Technology
SALESFORCE.COM	2.47%	0.33%	-2.28%	-0.05%	-0.09%	USA	Information Technology
AMAZON.COM INC	3.05%	2.20%	-4.54%	-0.18%	-0.06%	USA	Consumer Discretionary
UNITED RENTALS	1.52%	0.06%	-1.93%	-0.04%	-0.06%	USA	Industrials

Source: UBP; data as at 30.08.2024

The index is the MSCI AC World NR USD, provided for information purposes only. The investment objective does not aim to replicate the index.

Past performance is not a guide to current or future results. See the disclaimer at the end of this document.

#### **HISTORICAL ANALYSIS**

#### **PORTFOLIO DATA**

	Aug-24	Jul-24	Jun-24	May-24	Apr-24	Mar-24	Feb-24
Top 10 holdings weight	35.1%	35.4%	37.0%	35.5%	34.4%	34.5%	35.9%
Number of holdings	60	60	58	58	59	57	53
Tracking Error (1 year)	5.5%	5.2%	5.3%	5.3%	4.8%	4.9%	5.6%
Beta (1 year)	1.22	1.18	1.18	1.17	1.18	1.18	1.18
Large Caps (> USD 10 billion)	97.7%	97.7%	98.1%	97.9%	97.3%	97.2%	96.6%
Mid Caps (USD 2-10 billion)	2.3%	2.3%	1.9%	2.1%	2.7%	2.8%	3.4%
Small Caps (< USD 2 billion)	0.0%	0.0%	0.0%	0.0%	0.0%	0.0%	0.0%

#### BETA AND TRACKING ERROR - TRAILING 52 WEEKS



#### 300,000. 32, , data do at 30,000.2

## **ESG SECTION**

	Fund	Index
ESG Quality Score	7.5	6.9
Environmental	6.5	6.0
Social	5.3	5.1
Governance	5.9	5.7
ESG Rating	AA	Α

Sources: UBP and MSCI ESG Research LLC – Reproduced by permission; data as at 30.08.2024 ESG Quality Score /10

	Fund	Index
Weight Average Carbon Intensity	35.0	122.2

Source: @2024 MSCI ESG Research LLC – Reproduced by permission; data as at 30.08.2024

Although UBP SA's information providers, including without limitation, MSCI ESG Research LLC and its affiliates (the "ESG Parties"), obtain information from sources they consider reliable, none of the ESG Parties warrants or guarantees the originality, accuracy and/or completeness of any data herein. None of the ESG Parties makes any express or implied warranties of any kind, and the ESG Parties hereby expressly disclaim all warranties of merchantability and fitness for a particular purpose, with respect to any data herein. None of the ESG Parties shall have any liability for any errors or omissions in connection with any data herein. Further, without limiting any of the foregoing, in no event shall any of the ESG Parties have any liability for any direct, indirect, special, punitive, consequential or any other damages (including lost profits) even if notified of the possibility of such damages.

#### ESG Rating

The ESG Rating is derived from ESG Quality Score. The score is mapped to a seven-letter scale: best (AAA) to worst (CCC). The ESG Quality Score is mapped to a Letter Rating as follows: [8.6,10] -> AAA; [7.1, 8.6] -> AA; [5.7, 7.1] -> A; [4.3, 5.7] -> BBB; [2.9, 4.3] -> BB; [1.4, 2.9] -> B, [0; 1.4] -> CCC.

#### ESG Quality Score

The ESG Quality Score represents either the ESG Ratings Final Industry-Adjusted Score or Government Adjusted ESG Score of the issuer. ESG Ratings indicate how well an issuer manages its most material ESG risks relative to sector peers. Government Ratings indicates overall environmental, social, and governance (ESG) performance of a region. While the three underlying scores (Environmental, Social, Governance) are absolute scores, the ESG Quality Score is relative to industry/regional peers and thus cannot be easily deducted from the three underlying scores.

#### Environmental Score

The ESG Environmental Score represents either the Intangible Value Assessment (IVA) Environmental Pillar Score or Government Rating Environmental Pillar Score of the issuer. The score indicates how well an issuer manages its environmental issues. Score ranges from 0-10. The Environmental Pillar Score represents the weighted average of all Key Issues that fall under the Environment Pillar.

#### Social Score

The ESG Social Score represents either the Intangible Value Assessment (IVA) Social Pillar Score or Government Rating Social Pillar Score of the issuer. The score indicates how well an issuer manages its social issues. Score ranges from 0-10. The Social Pillar Score represents the weighted average of all Key Issues that fall under the Social Pillar.

#### Governance Score

The ESG Governance Score represents either the Intangible Value Assessment (IVA) Governance Pillar Score or Government Rating Governance Pillar Score of the issuer. The score indicates how well an issuer manages its governance issues. Score ranges from 0-10. The Governance Pillar Score represents the weighted average of all Key Issues that fall under the Governance Pillar.

**UBAM** - Global Equity Applicable Management AC USD: 1.50% APC USD: 1.00% Name IC USD: 1.00% IPC USD: 0.63% UC USD: 1.00% UPC USD: 0.63% Sub-fund of UBAM, Luxembourg Domiciled SICAV, Performance fee 10% above MSCI AC World Net Return Legal form UCITS (applicable only to P-shares) **Base Currency** LISD AT, CH, ES, FI, IT, LU, NL, SE, SG, Registered Countries<sup>2</sup> AC USD: LU1088691354 APC USD: LU1088694457 Currency Hedged Share Classes CHF, EUR, GBP, SEK ISIN IC USD: LU1088697633 IPC USD: LU1088700791 UPC USD: LU1088702730 UC USD: LU1088702227 AC USD: UGBEACU LX APC: UGEAPUC LX Cut-off time 13:00 (LU time) **Bloomberg Ticker** IC USD: UGBEICU LX IPC: UGEIPUC LX 31/01/2015 Union Bancaire Privée, UBP SA Inception date Investment Manager None BNP Paribas S.A. Luxembourg Branch Minimum Investment Depositary Bank Liquidity Daily **Administrator** CACEIS Bank, Luxembourg Branch

#### DISCLAIMER

This is a marketing document and is intended for informational and/or marketing purposes only. It is intended to be used only by the person(s) to whom it was delivered. It may not be reproduced (in whole or in part) or delivered, given, sent or in any other way made accessible, to any other person without the prior written approval of Union Bancaire Privée, UBP SA or any entity of the UBP Group (UBP). This document reflects the opinion of UBP as of the date of issue. This document is for distribution, only to persons who are Professional clients in Switzerland or Professional clients or an equivalent category of investor as defined by the relevant laws (all such persons together being referred to as "Relevant Persons."). This document must not be acted on or relied on by persons when are Person it is not intended for distribution, publication, or use would be unlawful, nor is it directed at any person or entity at which it would be unlawful to direct such a document. In particular, this document may not be distributed in the United States of America. This document has not been produced by UBPs, and is not to be considered financial areasersh. It is not subject to any guidelines on financial research and independence of financial analysis. Reasonable efforts have been made to ensure that the content of this document is based on information and data obtained from reliable sources. However, UBP has not verified the information from third sources in this document and does not guarantee its accuracy or completeness. UBP makes no representations, provides no warranty and gives no undertaking, express or implied, regarding any of the information, projections or opinions contained herein, nor does it accept any liability what the provides of the programment or interests or all as well as fiss. Any capital invested may be at risk and investors may not get the total past performance of investment interests. Past performance is not a guide to current or future results. The value of investment interests can fall as well as sume that, by calling this number, you consent to this recording.

Pursuant to Regulation (FU) 2019/2088 of the European Parliament and of the Council of 27 November 2019 on sustainability-related disclosures in the financial services sector (the "Disclosures Regulation" or "SEDR"), funds are required to make certain Pursuant to Regulation (EU) 2019/2088 of the European Parliament and of the Council of 27 November 2019 on sustainability-related disclosures. Funds falling under the scope of Article 6 of the SFDR are those which have been deemed not to pursue an investment approach that explicitly promotes environmental or social characteristics or hot sustainability risks as further described in the fund's prospectus. Funds falling under the scope of Article 8 of 9 of the SFDR are those which have subject to sustainability risks as further described in the fund's prospectus. Funds falling under the scope of Article 8 or 9 of the SFDR are those subject to sustainability risks within the meaning of the SFDR. The sustainability risks as further described in the prospectus. In addition, unless otherwise specified, all funds apply the UBP Responsible investment policy, which is available on <a href="https://www.ubp.com/en/investment-expertise/responsible-investm

#### This content is being made available in the following countries:

Switzerland: UBP is authorised and regulated in Switzerland by the Swiss Financial Market Supervisory Authority (FINMA). The head office is Union Bancaire Privée, UBP SA, 96-98 rue du Rhône, P.O. Box 1320, 1211 Geneva 1, Switzerland.

United Kingdom: UBP is authorised in the United Kingdom by the Prudential Regulation Authority (PRA) and is subject to regulation by the Financial Conduct Authority (FCA) and limited regulation by the PRA.

France: Sales and distribution are carried out by Union Bancaire Gestion Institutionnelle (France) SAS, a management company licensed by the French Autorité des Marchés Financiers, - licence n° AMF GP98041; 116, av. des Champs Elysées I 75008 Paris, France T +33 1 75 77 80 80 Fax +33 1 44 50 16 19 <a href="https://www.ubpamfrance.com">www.ubpamfrance.com</a>

Luxembourg: through UBP Asset Management (Europe) S.A., a Management Company authorised under Chapter 15 of the Law of 17 December 2010 relating to undertakings for collective investment (the "2010 Law") and an Alternative Investment Fund Manager authorised under the Law of 12 July 2013 (the "Alf Law"), which manages undertakings for collective investment subject to Part I of the 2010 law and other types of funds which qualify as alternative investment funds. 287-289, route d/Arion P.O. Box 79 1150 Luxembourg T = 352 228 007 215 Law 2017 E = 352 228 007 221.

Hong Kong: UBP Asset Management Asia Limited (CE No.: AOB278) is licensed with the Securities and Futures Commission to carry on Type 1 – Dealing in Securities, Type 4 – Advising on Securities and Type 9 – Asset Management regulated Hong Kong: UBP Asset Management Asia Limited (CE No.: AOUS278) is licensed with the Securities and Futures Commission to carry on Type 1 – Dealing in Securities, Type 4 – Advising on Securities and Type 9 – Asset Management regulated activities. The document is intended only for Institutional or Corporate Professional Investors and not for this document have not been reviewed by the Securities and Futures Commission in Hong Kong. Investment involves risks. Past performance is not indicative of future performance. Investors should refer to the fund prospectus for further details, including the product features and risk factors. The document is intended only for Institutional Professional Investor and not for public distribution. The contents of this document and any attachments/links contained in this document are for general information only and are not advice. The information does not take into account your specific investment objectives, financial situation and investment needs and is not designed as a substitute for professional advice. You should seek independent professional advice regarding the suitability of an investment product, taking into account your specific investment objectives, financial situation and investment needs before making an investment. The contents of this document and any attachments/links contained in this document have been prepared in good faith. UBP Asset Management Asia Limited (UBP AM Asia) and all of its affiliates accept no liability for any errors or omissions. Please note that the information may also have become outdated since its publication. UBP AM Asia makes no representation that such information is accurate, reliable or complete. In particular, any information sourced from third parties is not necessarily endorsed by UBP AM Asia and as not checked the accuracy or completeness of such third-party information.

Singapore: This document is intended only for accredited investors and institutional investors as defined under the Securities and Future es Act (Cap. 289 of Singapore) ("SFA"). Persons other than accredited investors or institutional investors under the SFA. This document has not been registered as a prospectus with the MAS. Accordingly, this document or material relates will only be made available to clients who are accredited investors or institutional investors under the SFA. This document has not been registered as a prospectus with the MAS. Accordingly, this document or material in connection with the offer or sale, or invitation for subscription or purchase, of this product may not be circulated or distributed, nor may the product be offered or sold, or be made the subject of an invitation for subscription or purchase, whether directly or indirectly, to persons in Singapore other t han (i) to institutional investors under Section 274 or 304 of the Securities and Futures Act (Cap. 289) of Singapore ("SFA"), (iii) to relevant persons pursuant to Section 275 (1) or 305(1), or any persons pursuant to Section 275 (1) or 305(1) or

Any subscriptions not based on the funds' latest prospectuses, KIDs or KIIDs (as appropriate), annual or semi-annual reports or other relevant legal documents (the "Funds' Legal Documents") shall not be acceptable. The KID is also available in the local angluage of each country where the share class is registered and available on UBP Website https://www.ubp.com/enfunds.html. The Funds' Legal Documents must be obtained free of charge from Union Bancaire Device. UPP SA, 96-98 rue du Rhône, P.O. Box 1320, 1211 Geneva 1, Switzerland (UBP), from UBP Asset Managemus (Europe) S.A., 267-289 route of Arlon, 1150 Luxembourg, Grand Duchy of Luxembourg, and Torm Union Bancaire Gestion Institutionnelle (Far avenue des Charps-Enysées, 75008 Paris, France. The English version of the prospectus of the Fund as well as a summary of investor right associated with an investment in the Fund are available on www.ubp.com. The funds' Legal Documents may be obtained free of charge from the prospectus of the Fund as well as a summary of investor right associated with an investment in the Fundar available on www.ubp.com. The funds management company may decide to terminate or cause to terminate the arrangements made for the marketing of its collective investment undertakings in accordance with Article 93a of Directive 2009/65/EC. The Swiss representative and paying agent of the foreign funds mentioned herein is UBP. The Funds' Legal Documents may be obtained free of charge from UBPs, as indicated above.

<sup>1</sup> Main share classes mentioned. Other share classes are available. I: Institutional share class. U: RDR compliant share class. C: Capitalisation share class. P: Performance-fee share class.

<sup>&</sup>lt;sup>2</sup> We remind you that depending on the country, certain share classes may or may not be registered. Please inform yourself about them before any subscription. Subscriptions to shares of the Fund can only be made on the basis of the current Key Information Document (KID) or Key Investor Information Document (KID as appropriate), the full prospectus of the Fund, accompanied by the latest available audited annual report and the latest semi-annual report, if published thereafter and available from the fund's headquarters, the general distributor (Union Bancaire Privée, UBP SA, Geneva), or from the local representative for their country.