# Monthly Institutional Factsheet

Union Bancaire Privée

# **UBAM - Absolute Return Fixed Income**

# Monthly Institutional Factsheet | 30.08.2024

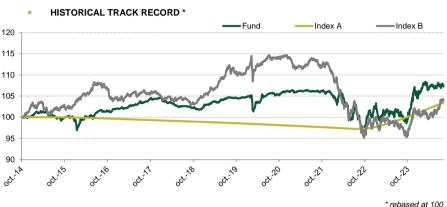
Marketing communication for Professional Investors in Switzerland or Professional Investors as defined by the relevant laws, Fund classification under the Sustainable Financial Disclosure Regulation (SFDR): Article 8

# **PERFORMANCE & KEY METRICS**

#### ISIN : LU1088686941 (IPC - Share EUR) NAV : 107.19 EUR

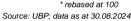
#### PERFORMANCE

Fund <sup>1</sup>	Index A <sup>2</sup>	Index B <sup>3</sup>
-0.48%	0.31%	0.93%
0.37%	2.65%	1.92%
5.79%	3.97%	5.57%
1.00%	5.81%	-8.42%
2.35%	4.82%	-7.28%
-	-	-
7.19%	3.43%	3.94%
6.73%	3.28%	4.67%
-5.81%	-0.03%	-13.02%
0.08%	-0.49%	-2.24%
	-0.48% 0.37% 5.79% 1.00% 2.35% - 7.19% 6.73% -5.81%	-0.48%         0.31%           0.37%         2.65%           5.79%         3.97%           1.00%         5.81%           2.35%         4.82%           -         -           7.19%         3.43%           6.73%         3.28%           -5.81%         -0.03%



\*Inception date : 30.10.2014

The fund is actively managed. Past performance is not a guide to current or future results. See the disclaimer at the end of this document.



Source: UBP; data as at 30.08.2024



-Fund 7.00% 6.00% 5 00% 4 00% 3.00% 2.00% 1.00% 0.00% 19922 OCTR AUGILS AUG20 Dearly forl? OCtr23 000000 Febril AUG-2A Ŷ Ŷ

# **KEY METRICS**

	Fund		Fund
Modified duration, in years	3.4	Size, in M EUR	111.1
Credit spread duration, in years	2.6	Volatility (260 days), in %	4.8
Yield in EUR, in %	5.5	Number of holdings (bond portfolio)	92
Yield (USD hedged share class), in %	7.1	Top 10 holdings (bond portfolio), %	35.5
Average rating	A	Average coupon, in %	2.9
Average spread, in bps	62		

Source: Bloomberg Finance L.P., UBP; data as at 30.08.2024

<sup>1</sup> Based on IPC-Share class (LU1088686941, UGCIPCE LX), net of fees. The name UBAM – Global Credit Opportunities was changed to UBAM - Absolute Return Fixed Income as of 22.05.2018. <sup>2</sup> The index is Ester, given for information and comparison purposes only. The euro unsecured overnight borrowing cost from euro area banks transitioned from Eonia to Ester as of 1st January 2022. Eonia methodology was modified to become Ester.

<sup>3</sup>Bloomberg Global Aggregate Index Hedged EUR: LEGATREH index. Index given for comparative and illustrative purpose only.

# PORTFOLIO BREAKDOWN

<ul> <li>REGION</li> </ul>
----------------------------

REGION				CURRENCY				
	Weight	Weighted Modified Duration	Weighted Credit Spread Duration		Weight after hedging	Weight before hedging	Weighted Modified Duration	Weighted Credit Spread Duration
North America	-2.9%	0.6	0.7	EUR	100.1%	54.2%	1.2	1.8
Europe	47.6%	1.6	1.8	USD	-9.3%	23.1%	0.3	0.7
Latin America	9.1%	0.4	0.0	JPY	-0.1%	9.2%	0.9	0.0
Asia	10.2%	0.9	0.0	GBP	0.1%	3.4%	0.4	0.0
Others	1.0%	0.0	0.0	CHF	0.0%	0.0%	0.0	0.0
Cash	3.8%	0.0	0.0	AUD	0.0%	0.0%	0.0	0.0
Derivative offset	31.1%	0.0	0.0	Others	9.2%	10.1%	0.6	0.0
Total	100.0%	3.4	2.6	Total	100.0%	100.0%	3.4	2.6

Source: UBP; data as at 30.08.2024

#### SECTOR

	Weight	Weighted Modified Duration	Weighted Credit Spread Duration
Governments	-1.2%	3.0	1.1
Agencies	0.0%	0.0	0.0
Banks Senior	24.5%	0.1	0.2
Banks Tierl	0.0%	0.0	0.0
Banks Tierll	0.0%	0.0	0.0
Additional Tier 1	5.2%	0.1	0.2
Insurance Senior	0.5%	0.0	0.0
Insurance Sub	0.0%	0.0	0.0
Autos	0.0%	0.0	0.0
Consumer	6.1%	0.0	0.0
Industrials	2.9%	0.0	0.0
Tmt	0.7%	0.0	0.0
Utilities	3.5%	0.0	0.0
Hybrids	0.0%	0.0	0.0
Indices IG	0.0%	0.0	0.0
Indices HY	15.1%	0.0	0.6
Other	7.8%	0.1	0.3
Cash	3.8%	0.0	0.0
Derivative offset	31.1%	0.0	0.0
Total	100.0%	3.4	2.6

			~
ĸ	АΤ	IN	G

• RATING	Weight	Weighted Modified Duration	Weighted Credit Spread Duration
AAA	-37.9%	0.4	0.0
AA	11.1%	0.2	0.1
A	31.4%	1.0	0.2
BBB	30.0%	1.5	1.3
HY	30.4%	0.4	1.1
Cash	3.8%	0.0	0.0
Derivative offset	31.1%	0.0	0.0
Total	100.0%	3.4	2.6

Source: UBP; data as at 30.08.2024

# **TOP 10 ISSUERS / POSITIONS**

Name	Weight	Average Maturity	Weighted Credit Spread Duration
Germany	22.5%	3.3	0.0
Japan Treasury bonds	9.2%	10.4	0.0
iTraxx Xover	8.5%	4.8	0.3
UBAM - Strategic Income	7.8%	1.5	0.3
CDX High Yield	6.6%	4.8	0.3
Mexico Government	4.5%	6.7	0.0
Brazil Government	3.5%	4.3	0.0
United Kingdom	3.0%	11.3	0.0
UBAM - Hybrid Bond	1.9%	0.6	0.1
Societe Generale	1.9%	1.2	0.0
Total	69.3%		1.0

Weighted

Source: UBP; data as at 30.08.2024

# **PERFORMANCE ATTRIBUTION\***

Period	Total return before fees	Duration	FX	Credit Bonds	Credit Index	Other
MTD	-74	-53	-39	3	12	3
YTD	-187	-263	-129	111	64	30

Source: UBP; data as at 30.08.2024, excess return over the Index

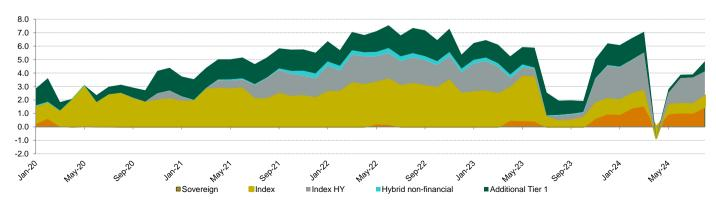
\*in bps

Past performance is not a guide to current or future results. See the disclaimer at the end of this document.

# HISTORICAL ANALYSIS

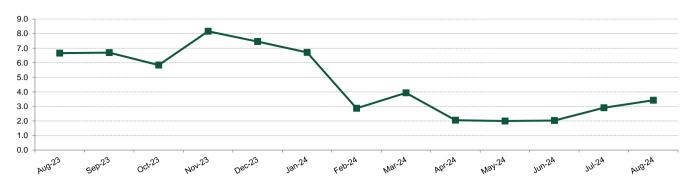
	Aug-24	Jul-24	Jun-24	May-24	Apr-24	Mar-24	Feb-24
Yield in EUR, in %	5.5	5.1	5.1	4.9	4.8	6.6	6.7
Yield (USD hedged share class), in %	7.1	6.9	6.9	6.6	6.4	8.1	8.2
Credit spread duration	2.6	2.0	2.0	1.6	-1.6	3.2	2.9
Average rating	А	А	А	A+	A+	BBB	BBB

# CREDIT EXPOSURE IN RASD\*



Source: UBP; data as at 30.08.2024 \* RASD. Risk Adjusted Spread Duration: a measure of the credit exposure of a position relative to the overall credit exposure of the portfolio

#### INTEREST RATE DURATION EXPOSURE \*



Source: UBP; data as at 30.08.2024 \* In modified duration

# ESG SECTION

	Fund	
ESG Quality Score	7.0	
Environmental	6.8	
Social	5.8	
Governance	6.8	
ESG Rating	Α	

Source: @2024 MSCI ESG Research LLC – Reproduced by permission; data as at 30.08.2024 ESG Quality Score /10

	Fund
Weight Average Carbon Intensity*	58.7
Weighted Average Carbon Intensity Coverage	49.4%
Weight Average GHG Intensity**	299.2
Weighted Average GHG Intensity Coverage	47.5%

Source: @2024 MSCI ESG Research LLC – Reproduced by permission; data as at 30.08.2024 \*(tons CO2e/\$M Sales) - Corporate issuers

\*\*(tons CO2e/\$M GDP) - Sovereign issuers

Source: @2024 MSCI ESG Research LLC - Reproduced by permission; data as at 30.08.2024

Although UBP SA's information providers, including without limitation, MSCI ESG Research LLC and its affiliates (the "ESG Parties"), obtain information from sources they consider reliable, none of the ESG Parties warrants or guarantees the originality, accuracy and/or completeness of any data herein. None of the ESG Parties makes any express or implied warranties of any kind, and the ESG Parties hereby expressly disclaim all warranties of merchantability and fitness for a particular purpose, with respect to any data herein. None of the ESG Parties makes any express or implied warranties of any have any liability for any errors or omissions in connection with any data herein. Further, without limiting any of the foregoing, in no event shall any of the ESG Parties have any liability for any direct, indirect, special, punitive, consequential or any other damages (including lost profits) even if notified of the possibility of such damages.

# APPENDIX

#### • ESG Rating

The ESG Rating is derived from ESG Quality Score. The score is mapped to a seven-letter scale: best (AAA) to worst (CCC). The ESG Quality Score is mapped to a Letter Rating as follows: [8.6,10] -> AAA; [7.1, 8.6] -> AA; [5.7, 7.1] -> A; [4.3, 5.7] -> BBB; [2.9, 4.3] -> BB; [1.4, 2.9] -> B, [0; 1.4] -> CCC.

#### ESG Quality Score

The ESG Quality Score represents either the ESG Ratings Final Industry-Adjusted Score or Government Adjusted ESG Score of the issuer. ESG Ratings indicate how well an issuer manages its most material ESG risks relative to sector peers. Government Ratings indicates overall environmental, social, and governance (ESG) performance of a region. While the three underlying scores (Environmental, Social, Governance) are absolute scores, the ESG Quality Score is relative to industry/regional peers and thus cannot be easily deducted from the three underlying scores.

#### Environmental Score

The ESG Environmental Score represents either the Intangible Value Assessment (IVA) Environmental Pillar Score or Government Rating Environmental Pillar Score of the issuer. The score indicates how well an issuer manages its environmental issues. Score ranges from 0-10. The Environmental Pillar Score represents the weighted average of all Key Issues that fall under the Environment Pillar.

#### Social Score

The ESG Social Score represents either the Intangible Value Assessment (IVA) Social Pillar Score or Government Rating Social Pillar Score of the issuer. The score indicates how well an issuer manages its social issues. Score ranges from 0-10. The Social Pillar Score represents the weighted average of all Key Issues that fall under the Social Pillar.

#### Governance Score

The ESG Governance Score represents either the Intangible Value Assessment (IVA) Governance Pillar Score or Government Rating Governance Pillar Score of the issuer. The score indicates how well an issuer manages its governance issues. Score ranges from 0-10. The Governance Pillar Score represents the weighted average of all Key Issues that fall under the Governance Pillar.

# GENERAL INFORMATION

Name	UBAM - Absolute Return Fixed Income	Applicable Management fee <sup>1</sup>	AC EUR: 0.75% IC EUR: 0.40% UC EUR: 0.40%	APC EUR: 0.50% IPC EUR: 0.30% UPC EUR: 0.30%
Legal form	Sub-fund of UBAM, Luxembourg Domiciled SICAV, UCITS	Performance fee <sup>1</sup>	20% above Euro Short Term Rate (€STR) + 2% (applicable only to P-shares)	
Base Currency	EUR	Registered Countries <sup>2</sup>	AT, CH, DE, ES, FI, FR, IT, LU, NL, SE, UK, SG,	
Currency Hedged Share Classes	AUD, CHF, GBP, SEK, USD	ISIN	AC EUR: LU1315123684 IC EUR: LU1315124732 UC EUR: LU1315125895	APC EUR: LU1088683765 IPC EUR: LU1088686941 UPC EUR: LU1088689457
Cut-off time	13:00 (LU time)	Bloomberg Ticker	APC EUR: UGCAPCE LX IPC EUR: UGCIPCE LX	
Inception date	30/10/2014	Investment Manager	Union Bancaire Privée, UBP SA	
Minimum Investment	None	Depositary Bank	BNP Paribas S.A. Luxembourg Branch	
Liquidity	Daily	Administrator	CACEIS Bank, Luxembourg Branch	

<sup>1</sup> Main share classes mentioned. Other share classes are available. I: Institutional share class. U: RDR compliant share class. C: Capitalisation share class. P: Performance-fee share class.

<sup>2</sup> We remind you that depending on the country, certain share classes may or may not be registered. Please inform yourself about them before any subscription. Subscriptions to shares of the Fund can only be made on the basis of the current Key Information Document (KID) or Key Investor Information Document (KIID as appropriate), the full prospectus of the Fund, accompanied by the latest available audited annual report and the latest semi-annual report, if published thereafter and available from the fund's headquarters, the general distributor (Union Bancaire Privée, UBP SA, Geneva), or from the local representative for their country.

# DISCLAIMER

This is a marketing document and is intended for informational and/or marketing purposes only. It is intended to be used only by the person(\$) to whom it was delivered. It may not be reproduced (in whole or in part) or delivered, given, sent or in any other way made accessible, to any other person without the prior written approval of luion Bancaire Privée, LIPS A or any entity of the UBP Group (UBP). This document reflects the opnion of UBP as of the date of issue. This document is directed only at Relevant Persons and must not be acted on or relied on by persons who are not Relevant Persons. It is not intended for distribution, publication, or use, in whole or in part, in any jurisdiction where such distribution, publication, or use would be unlawful, nor is it directed at any person or entity at which it would be unlawful to direct such a document. In particular, this document may not be distributed in the United States of America. This document has not been produced by UBP's financial analysis and is not to be considered financial research and independence of luancial analysis. Reasonable efforts have been madelo representations, provides no warranty and gives no undertaking, express or implied, regarding any of the information projections or opinions contained herein, nor does it accept any liability whatsever for any error os, missions and expresses that and investores may not get bas some or all of their original capital. The yolue or investment interests as at performance is not a guide to current or future results. The value of investment interests and leaders on insuccaracies in the whole market and persons included in this document to excert any interest and yeal were the asset on information and data stratements of nestinge and the value of an excertange on sustance and redevents of this document are reaver. This document is directed any event or intra-directed and year events of the past performance or instand there in the original tape and the defined for and there strate and the post or and tage

Pursuant to Regulation (EU) 2019/2088 of the European Parliament and of the Council of 27 November 2019 on sustainability-related disclosures in the financial services sector (the "Disclosures Regulation" or "SFDR"), funds are required to make cetain disclosures. Funds falling under the scope of Article 6 of the SFDR are those which have been deemed not to pursue an investment approach that explicitly promotes environmental or social characteristics or has sustainabile investment as its objective. The investment sunderlying such financial products do not take into account the EU criteria for environmentally sustainable economic activities. Notwithstanding this classification, the Investment Managers may take account of certain sustainability risks as further described in the fund's prospectus. Funds falling under the scope of Article 8 or 9 of the SFDR are those subject to sustainability risks within the meaning of the SFDR. The sustainability risks and principal adverse impacts (PAIs) as stipulated in the SFDR are described in the prospectus. In addition, unless otherwise specified, all funds apply the UBP Responsible Investment Policy, which is available on <a href="https://www.ubp.com/en/investment-seperilse/responsible-investment\_texperilse

UBP relies on information and data collected from third-party ESG data providers (the "ESG Parties"). Although UBP applies a proven process for selecting ESG Parties, this data may prove to be incorrect or incomplete. UBP's processes and proprietary ESG methodology may not necessarily appropriately capture ESG risks. Indeed, to date, data related to sustainability risks or PAs are either not available or not yet systematically and fully disclosed by issuers, may be incomplete and may follow various differing methodologies. Most of the information on ESG factors is based on historical data that may not reflect the future ESG Parties of the investments. Although UBP's ESG Parties obtain information from sources they consider reliable, none of the ESG Parties QP arties are the originality, accuracy and/or completeness of any data herein. None of the ESG Parties makes any express or implied warrantes or inks with respect to any data herein. None of the ESG Parties shall accept any liability for any errors or omissions in connection with any data herein. Further, without limiting any of the foregoing, in no event shall any of the ESG Parties accept any liability for any direct, indirect,

Any subscriptions not based on the funds' latest prospectuses, KIDs or KIIDs (as appropriate), annual or semi-annual reports or other relevant legal documents (the "Funds' Legal Documents") shall not be acceptable. The KID is also available in the local language of each country where the share class is registered and available on UBP Webstie: https://www.ubp.com/en/funds.html. The Funds' Legal Documents may be obtained free of charge from Union Bancaire Privée, UBP 3A, 96-98 rue du Rhône, P.O. Box 1320, 1211 Geneva 1, Switzerland (UBP), from UBP Asset Management (Europe) SA, 287–289 route d'Adnon, 1150 Luxembourg, Cardin Duchy of Luxembourg, Cardin Control Institutionnelle (France) SAS, 116 avenue des Charge 5, 75008 Paris, France. The English version of the prospectus of the Fund as well as a summary of investor rights associated with an investment in the Fund are available on www.ubp.com. The fund's management company may decide to terminate or cause to terminate the arrangements made for the marketing of its collective investment undertakings in accordance with Article 93a of Directive 2009/65/EC. The Swiss representative and paying agent of the foreign funds mentioned herein is UBP. The Funds' Legal Documents may be obtained free of charge from UBP, as indicated above.

#### This content is being made available in the following countries:

Switzerland: UBP is authorised and regulated in Switzerland by the Swiss Financial Market Supervisory Authority (FINMA). The head office is Union Bancaire Privée, UBP SA, 96-98 rue du Rhône, P.O. Box 1320, 1211 Geneva 1, Switzerland. ubp@ubp.com | www.ubp.com | www.ub

United Kingdom: UBP is authorised in the United Kingdom by the Prudential Regulation Authority (PRA) and is subject to regulation by the Fina ncial Conduct Authority (FCA) and limited regulation by the PRA. France: Sales and distribution are carried out by Union Bancaire Gestion Institutionnelle (France) SAS, a management company licensed by the French Autorité des Marchés Financiers, - licence n° AMF GP98041; 116, av. des Champs Elysées I 75008 Paris, France T-431 175 77 78 08 07 av +331 144 50 16 19 www.ubpamfrance.com

Luxembourg: through UBP Asset Management (Europe) S.A., a Management Company authorised under Chapter 15 of the Law of 17 December 2010 relating to undertakings for collective investment (the "2010 Law") and an Alternative Investment Fund Manager authorised under the Law of 12 July 2013 (the "AIFM Law"), which manages undertakings for collective investment subject to Part I of the 2010 law and other types of funds which qualify as alternative investment funds. 287-289, route d'Arlon P.O. Box 79 1150 Luxembourg 1+532 228 007-11 F-435 28 007-11 F-435 28 007-11 F-455 88 007-11 F-455 88

Hong Kong: UBP Asset Management Asia Limited (CE No.: AOB278) is licensed with the Securities and Futures Commission to carry on Type 1 – Dealing in Securities, Type 4 – Advising on Securities and Type 9 – Asset Management regulated activities. The document is intended only for Institutional or Corporate Professional Investor and not for public distribution. The contents of this document have not been reviewed by the Securities and Futures Commission in Hong Kong. Investment involves risks, Pas t performance is not indicative of future performance. Investors should refer to the fund prospectus for further details, including the product features and risk factors. The document is intended only for Institutional Professional Investor and not for public distribution only and are not advice. The contents of this document and any attachments/links contained in this document refores general information only and are not advice. The information desound to account your specific investment objectives, financial situation and investment needs and is not designed as a substitute for professional advice. You should seek independent professional advice regarding the suitability of an investment product, taking into account your specific investment objectives, financial situation and investment needs before making an investment. The contents of this document and any attachments/links contained in this document have been prepared in good faith. UBP AM Asia) and all of its affiliates accept no liability for any errors or omissions. Please note that the information may also have become outdated since its publication. UBP AM Asia makes no representation that such information is accurate, reliable or complete. In particular, any information sourced from third parties is not necessarily endorsed by UBP AM Asia, and UBP AM Asia has not checked the accuracy or completeness of such thirdparty information.

Singapore: This document is intended only for accredited investors and institutional investors as defined under the Securities and Futures Act (Cap. 289 of Singapore) ("SFA"). Persons other than accredited investors or institutional investors (as defined in the SFA) are not the intended recipients of this document and must not act upon or rely upon any of the information in this document. The financial products or services to which this material relates will only be made available to clients who are accredited investors or institutional investors under the SFA. This document thas not been registered as a prospectus with the MAS. Accordingly, this document and any other document or material in connection with the offer or sale, or invitation for subscription or purchase, other the SFA. This advectment material in connection with the offer or sale, or invitation of subscription or purchase, whether directly or indirectly, to persons in Singapore of SFA"). (ii) to relave the subject of an invitation for subscription or purchase, whether directly or indirectly, to persons in Singapore with the conditions specified in 276 or 305 of the SFA, and in accordance with the conditions of, any other applicable provision of the SFA. This advertisement has not been reviewed by the Monetary Authority of Singapore