Monthly Institutional Factsheet



UBAM - Global Convertible Bond

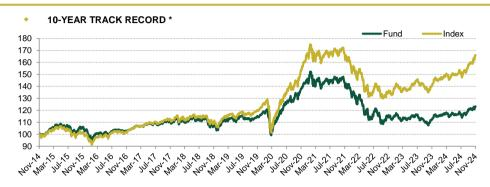
Monthly Institutional Factsheet | 27.11.2024

Marketing Communication for Professional Investors in Switzerland or Professional Investors as defined by the relevant laws, Fund classification under the Sustainable Financial Disclosure Regulation (SFDR): Article 8

PERFORMANCE & KEY METRICS

ISIN: LU0940717126 (IC - Share EUR), NAV: 136.21 EUR

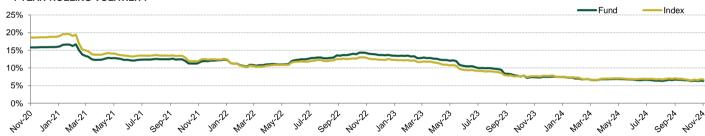
PERFORMANCE		
	Fund 1	Index 2
November 2024	2.54%	4.54%
YTD	5.88%	12.88%
1Y	9.43%	17.81%
3Y	-12.85%	0.65%
5Y	7.13%	38.28%
10Y	23.19%	66.02%
Since 31.12.2012**	52.48%	110.86%
2023	3.33%	10.39%
2022	-20.45%	-18.90%
2021	-0.77%	2.07%



The fund is actively managed. Past performance is not a guide to current or future results. See the disclaimer at the end of this document.

*rebased at 100

1 YEAR-ROLLING VOLATILITY



KEY METRICS

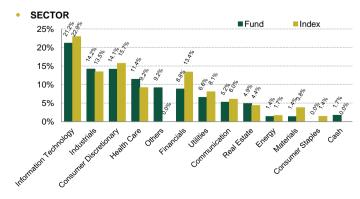
	Fund	Index
Annualised Volatility*	11.7%	12.4%
Equity Sensitivity	47.8%	45.6%
Duration	3.18	3.65
Interest Rate Sensitivity	1.35	1.37
Current Yield	1.3%	1.7%
Distance to Bond Floor****	18.6%	24.9%

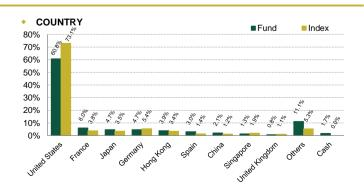
	Fund	Index
Convexity +20%	11.0%	9.9%
Convexity -20%	-8.5%	-8.3%
Spread (in bps)	163	236
Active share	69.1	-
A.U.M. (EUR Mn)	149.17	-

Source: UBP Asset Management (France)** and Refinitiv as at 27.11.2024

The performance presented includes the past performance of the former master fund, UBAM Convertibles Global since its inception on 30/11/2012 until the launch of the sub-fund UBAM - Global Convertible Bond on 23/08/2013. The sub-fund UBAM - Global Convertible Bond , part of the Luxembourg-domiciled UBAM SICAV, has gone through a series of changes leading to its restructuring from a feeder sub-fund of UBAM Convertibles Global (launched on 23/08/2013) into a sub-fund that invests directly and follows a similar management policy to that of its master sub-fund, UBAM Convertibles Global.

PORTFOLIO BREAKDOWNS





^{**}The chart represents the performance of the strategy starting 31.12.2012 as before that date, the portfolio (officially launched on 30.11.2012) was in its ramp-up phase.

^{*}Statistic computed over the last 5 years

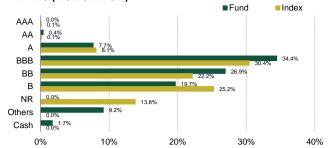
^{**}UBP Asset Management (France), is a subsidiary of Union Bancaire Privée, UBP SA.

^{****} normalised distance to bond floor, including mandatories and options

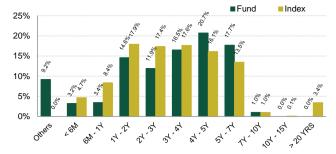
¹ Based on UBAM - Global Convertible Bond IC-Share net of fees, EUR, ISIN: LU0940717126.

² The index is the Refinitiv Convertible Global Hedged (EUR), provided for information purposes only. The investment objective does not aim to replicate the index.

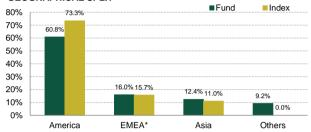
RATING (INCL. SHADOW)



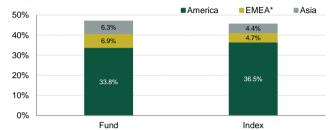
MATURITY STRUCTURE



GEOGRAPHICAL SPLIT



EQUITY SENSITIVITY PER REGION



Source: UBP Asset Management (France) and Refinitiv as at 27.11.2024

The index is the Refinitiv Convertible Global Hedged (EUR), provided for information purposes only. The investment objective does not aim to replicate the index.

TOP 10 HOLDINGS

		Equity			
Name	Weight	Sensitivity	Country	Sector	Rating
AKAMAI TECHNOLOGIES INC AKAM 0.375 01-Sep-2027	2.2%	41.1%	United States	Information Technology	BBB
MTU AERO ENGINES AG MTXGR 0.05 18-Mar-2027	2.2%	36.0%	Germany	Industrials	BBB
SCHNEIDER ELECTRIC SE SUFP 1.97 27-Nov-2030	2.2%	57.5%	France	Industrials	Α
BENTLEY SYSTEMS INCORPORATED BSY 0.125 15-Jan-2026	2.1%	27.8%	United States	Information Technology	BB
CATHAY PACIFIC FINANCE III LTD CATHAY 2.75 05-Feb-2026	2.0%	80.3%	Hong Kong	Financials	BB
CELLNEX TELECOM SA CLNXSM 0.5 05-Jul-2028	1.9%	40.6%	Spain	Communication Services	BBB
PING AN INSURANCE GROUP CO OF CHINA LTD PINGRP 0.8	1.9%	61.7%	Hong Kong	Financials	BBB
LEG PROPERTIES BV LEGGR 1 04-Sep-2030	1.8%	34.6%	Germany	Real Estate	BBB
ALIBABA GROUP HOLDING LTD BABA 0.5 01-Jun-2031	1.7%	51.5%	United States	Consumer Discretionary	Α
SNOWFLAKE INC SNOW 01-Oct-2027	1.6%	64.1%	United States	Information Technology	В

Total 19.6%

Source: UBP Asset Management (France) and Refinitiv as at 27.11.2024

PERFORMANCE CONTRIBUTION

Period	Return (gros of fees)	Fixed Income	Underlying Equity	Forex	Others
MTD	2.61%	-0.40%	2.21%	-0.05%	0.84%
YTD	6.75%	4.49%	2.24%	-0.74%	0.77%

Source: UBP Asset Management (France) and Refinitiv as at 27.11.2024

Past performance is not a guide to current or future results. See the disclaimer at the end of this document.

PERFORMANCE ATTRIBUTION*

Period	Excess Return	Fixed Income	Underlying Equity	Forex	Others
MTD	-1.92%	-0.58%	-2.08%	-0.06%	0.79%
YTD	-6.13%	-0.76%	-5.06%	-0.73%	0.42%

^{*} Relative gross peformance versus the Refinitiv Convertible Global Hedged (EUR)

Source: UBP Asset Management (France) and Refinitiv as at 27.11.2024

Past performance is not a guide to current or future results. See the disclaimer at the end of this document.

^{*} Europe, Middle East and Africa

TOP CONTRIBUTORS / DETRACTORS

MAIN CONTRIBUTORS	
	Impact
COINBASE GLOBAL INC CLASS A	0.44%
MICROSTRATEGY INC CLASS A	0.39%
CATHAY PACIFIC AIRWAYS LTD	0.32%
SOFI TECHNOLOGIES INC	0.27%
LIVE NATION ENTERTAINMENT INC	0.24%

MAIN DETRACTORS	
	Impact
PARSONS CORP	-0.08%
ALIBABA GROUP HOLDING ADR REPRESEN	-0.07%
PING AN INSURANCE (GROUP) CO OF CH	-0.06%
LENOVO GROUP LTD	-0.06%
LANTHEUS HOLDINGS INC	-0.05%

Source: UBP Asset Management (France) and Refinitiv as at 27.11.2024

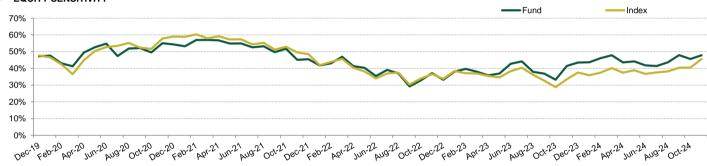
Past performance is not a guide to current or future results. See the disclaimer at the end of this document.

HISTORICAL ANALYSIS

PORTFOLIO DATA

1 OKT OLIO DATA							
	Nov-24	Oct-24	Sep-24	Aug-24	Jul-24	Jun-24	May-24
Top 10 holdings weight	23.3%	22.5%	22.2%	21.1%	20.7%	21.9%	21.5%
Number of convertible bond-like holdings	119	126	131	130	135	125	129
Average rating (incl. shadow)	BB						
Investment Grade & Cash	44.2%	48.5%	47.1%	45.2%	45.4%	46.7%	47.3%
Convexity +20%	11.0%	10.3%	10.7%	9.7%	9.0%	9.1%	9.6%
Convexity -20%	-8.5%	-7.9%	-8.2%	-7.3%	-6.8%	-6.9%	-7.4%
Implied Volatility	34.2%	35.2%	33.4%	32.6%	33.4%	35.5%	34.0%

EQUITY SENSITIVITY

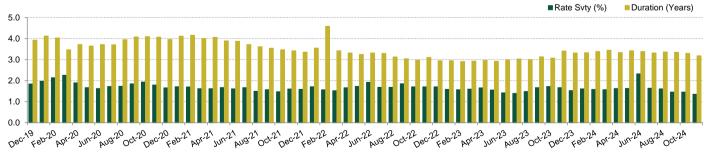


DISTANCE TO BOND FLOOR*



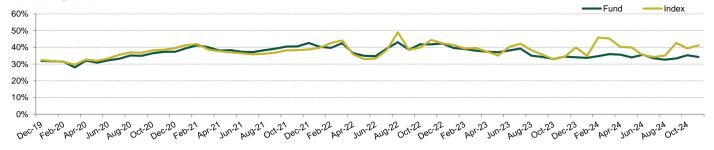
*Important notice: adjustment made in the distance to bond floor metric calculation, to take into account mandatories and listed option holdings. The historic chart has been reviewed accordingly.

DURATION & INTEREST RATE SENSITIVITY

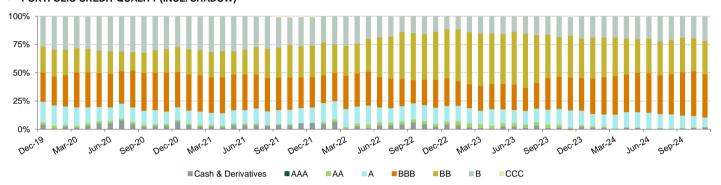


Source: UBP Asset Management (France) and Refinitiv as at 27.11.2024

IMPLIED VOLATILITY



PORTFOLIO CREDIT QUALITY (INCL. SHADOW)



Source: UBP Asset Management (France) and Refinitiv as at 27.11.2024

The index is the Refinitiv Convertible Global Hedged (EUR), provided for information purposes only. The investment objective does not aim to replicate the index.

ESG SECTION

ESG Quality Score and Rating

	Fund	Index
ESG Quality Score	6.6	6.0
Environmental	5.9	5.7
Social	4.9	4.7
Governance	6.0	5.6
ESG Rating	Α	Α

Sources: UBP and MSCI ESG Research LLC – Reproduced by permission; data as at 27.11.2024 ESG Quality Score /10

Weighted Average Carbon Intensity (Tons CO2 / Sales in million of USD)

	Fund	Index
Weight Average Carbon Intensity	201.5	233.7

Source: @2024 MSCI ESG Research LLC - Reproduced by permission; data as at 27.11.2024

Although UBP SA's information providers, including without limitation, MSCI ESG Research LLC and its affiliates (the "ESG Parties"), obtain information from sources they consider reliable, none of the ESG Parties warrants or guarantees the originality, accuracy and/or completeness of any data herein. None of the ESG Parties makes any express or implied warranties of any kind, and the ESG Parties hereby expressly disclaim all warranties of merchantability and fitness for a particular purpose, with respect to any data herein. None of the ESG Parties shall have any liability for any errors or omissions in connection with any data herein. Further, without limiting any of the foregoing, in no event shall any of the ESG Parties have any liability for any direct, indirect, special, punitive, consequential or any other damages (including lost profits) even if notified of the possibility of such damages.

APPENDIX

ESG Rating

The ESG Rating is derived from ESG Quality Score. The score is mapped to a seven-letter scale: best (AAA) to worst (CCC). The ESG Quality Score is mapped to a Letter Rating as follows: [8.6,10] -> AAA; [7.1, 8.6] -> AA; [5.7, 7.1] -> A; [4.3, 5.7] -> BBB; [2.9, 4.3] -> BB; [1.4, 2.9] -> B, [0; 1.4] -> CCC.

ESG Quality Score

The ESG Quality Score represents either the ESG Ratings Final Industry-Adjusted Score or Government Adjusted ESG Score of the issuer. ESG Ratings indicate how well an issuer manages its most material ESG risks relative to sector peers. Government Ratings indicates overall environmental, social, and governance (ESG) performance of a region. While the three underlying scores (Environmental, Social, Governance) are absolute scores, the ESG Quality Score is relative to industry/regional peers and thus cannot be easily deducted from the three underlying scores.

Environmental Score

The ESG Environmental Score represents either the Intangible Value Assessment (IVA) Environmental Pillar Score or Government Rating Environmental Pillar Score of the issuer. The score indicates how well an issuer manages its environmental issues. Score ranges from 0-10. The Environmental Pillar Score represents the weighted average of all Key Issues that fall under the Environment Pillar.

Social Score

The ESG Social Score represents either the Intangible Value Assessment (IVA) Social Pillar Score or Government Rating Social Pillar Score of the issuer. The score indicates how well an issuer manages its social issues. Score ranges from 0-10. The Social Pillar Score represents the weighted average of all Key Issues that fall under the Social Pillar.

Governance Score

The ESG Governance Score represents either the Intangible Value Assessment (IVA) Governance Pillar Score or Government Rating Governance Pillar Score of the issuer. The score indicates how well an issuer manages its governance issues. Score ranges from 0-10. The Governance Pillar Score represents the weighted average of all Key Issues that fall under the Governance Pillar.

GENERAL INFORMATION

Name	UBAM - Global Convertible Bond	Applicable Management fee ¹	AC EUR: 1.00% IC EUR: 0.65%
Legal form	Sub-fund of UBAM, Luxembourg Domiciled SICAV, UCITS	Registered Countries ²	UC EUR: 0.65% AT, CH, DE, ES, FI, FR, IT, LU, NL, PT, SE, UK, KR, SG
Base Currency	EUR	ISIN	AC EUR LU0940716078 IC EUR: LU0940717126 UC EUR: LU0940718447
Currency Hedged Share Classes	CHF, GBP, USD, SEK	Bloomberg Ticker	AC EUR UGCBAEC LX IC EUR: UBGCBIC LX
Cut-off time	13:00 (LU time)	Investment Manager	Union Bancaire Gestion Institutionnelle (France) SAS
Inception date	30/11/2012	Depositary Bank	BNP Paribas S.A. Luxembourg Branch
Minimum Investment	None	Administrator	CACEIS Bank, Luxembourg Branch
Liquidity	Daily		

Main share classes mentioned. Other share classes are available. U: RDR compliant share class. C: Capitalisation share class.

DISCLAIMER

This is a marketing document and is intended for informational and/or marketing purposes only. It is intended to be used only by the person(s) to whom it was delivered. It may not be reproduced (in whole or in part) or delivered, given, sent, or in any other way made accessible, to any other person without the prior written approval of Union Bancaire Privée, UBP SA or any entity of the UBP Group (UBP). In particular, this document does not constitute an offer or solicitation to any person in Jersey. This document reflects the opinion of UBP as of the date of issue. This document is of reflect the opinion of UBP as of the date of issue. This document is of reflect the opinion of UBP as of the date of issue. This document is directed only at Relevant Persons and must not be acted on or relied on by persons who are not Relevant Persons.) It is not intended for distribution, publication, or use, in whole or in part, in any jurisdiction where such distribution, publication, or use would be unlawful, nor is it directed at any person or entity at which it would be uniformation to use would be unlawful, nor is it directed at any person or entity at which it would be uniformation to be considered financial research. It is not subject to any guidelines on financial research and independence of financial analysis. Reasonable efforts have been made to ensure that the content of this document is based on information and data obtained from reliable sources. However, UBP has not verified the information from third sources in this document and does not guarantee its accuracy or completeness. UBP makes no representations, provides no warranty, and gives no undertaking, express or implied, regarding any of the information or misstatements. The information contained herein is subject to change without prior notice. UBP gives no undertaking to update this document or to correct any inaccuracies in it which may become apparent. This document may refer to the past performance of investment interests. Past performance is not a guide

fund or from UBP. The opinions herein do not take into account individual investors' circumstances, objectives, or needs.
Each investor must make their own independent decision regarding any securities or financial instruments mentioned herein and should independently determine the merits or suitability of any investment.

Each investor must make their own independent decision regarding any securines of minarioal instruments mentioned nerian and should independently determine the ments or suitability of any investment.

Investors are invited to carefully read the product features, risk warnings and the regulations set out in the prospectus or other legal documents and are advised to seek professional counsel from their financial, legal and tax advisors. In addition, the tax treatment of any investment in the fund(s) mentioned herein depends on each individual investor's circumstances. The tax treatment of any investment in a fund depends on the investor's individual circumstances and may be subject to change in the future. This document should not be deemed an offer or a solicitation to buy, subscribe to, or sell any currency, funds, products, or financial instruments, to make any investment, or to participate in any particular trading strategy in any jurisdiction where such an offer or solicitation would not be authorised, or to any person to whom it would be unlawful to make such an offer or solicitation. Telephone calls to the telephone number stated in this document may be recorded. UBP will assume that callers to this number consent to this recording.
Pursuant to Regulation (EU) 2019/2088 of the European Parliament and of the Council of 27 November 2019 on sustainability-related disclosures in the financial services sector (the "Disclosures Regulation" or "SFDR"), funds are required to make

Pursuant to Regulation (EU) 2019/2088 of the European Parliament and of the Council of 27 November 2019 on sustainability-related disclosures in the financial services sector (the "Disclosures Regulation" or "SFDR"), funds are required to make certain disclosures. Funds falling under the scope of Articles 8 of the SFDR are those switch have been deemed not to pursue an investment approach that explicitly promotes environmental or social characteristics or aim sustainable investment. The investments underlying such financial products do not take into account the EU criteria for environmentally sustainable economic activities. Notwithstanding this classification, the Investment Managers may take account of certain sustainability risks as further described in the fund's prospectus. Funds falling under the scope of Articles 8 or 9 of the SFDR are those subject to sustainability risks within the meaning of the SFDR. The sustainability risks and Principal Adverses Impacts (PAIs) as stipulated in the SFDR are described in the prospectus. In addition, unless otherwise specified, all funds apply the UBP Responsible Investment policy, which is available on https://www.ubp.com/en/asset-management/responsible-investments. UBP relies on information and data collected from third-party ESG data providers (the "ESG Parties"). Although UBP applies a proven process for selecting such ESG Parties, this data may prove to be incorrect or incomplete. UBP's processes and proprietary ESG methodology may not necessarily appropriately experiment ESG rest. Indeed, to data related to sustainability risks or PAIs are either not available or not yet systematically and fully disclosed by issuers, may be incomplete and may follow various differing methodologies. Most of the information on ESG factors is based on historical data that may not reflect the future ESG performance or risks of the investments.

Although the ESG Parties swature and alternative processes of any kind, and the ESG Parties swatures or guarantees of any kind, and the ESG

notified of the possibility of such damages.

This content is being made available in the following countries:

Switzerland: UBP is authorised and regulated in Switzerland by the Swiss Financial Market Supervisory Authority (FINMA). The head office is Union Bancaire Privée, UBP SA, 96-98 rue du Rhône, P.O. Box 1320, 1211 Geneva 1, Switzerland.

United Kingdom: UBP is authorised in the United Kingdom by the Prudential Regulation Authority (PRA) and is subject to regulation by the Financial Conduct Authority (FCA) and limited regulation by the PRA.

France: Sales and distribution are carried out by Union Bancaire Gestion Institutionnelle (France) SAS, a management company licensed by the French Autorité des Marchés Financiers, licence n° AMF GP98041. 116, av. des Champs Elysées I 75008 Paris, France I T +33 1 75 77 80 80 I Fax +33 1 44 50 16 19 www.ubpamfrance.com

Luxembourg: through UBP Asset Management (Europe) S.A., a Management Company authorised under Chapter 15 of the Law of 17 December 2010 relating to undertakings for collective investment (the "2010 Law") and an Alternative Investment Fund Manager authorised under the Law of 12 July 2013 (the "AIFM Law"), which manages undertakings for collective investment subject to Part I of the 2010 law and other types of funds which qualify as alternative investment funds. 287-289, route d'Arlon P.O. Box 79 1150 Luxembourg T +352 228 007-1 F +352 228 007 221.

Hong Kong: UBP Asset Management Asia Limited ("UBP AM Asia") is licensed with the Securities and Futures Commission (CE No.: AOB278) to carry out Type 1 – Dealing in Securities, Type 4 – Advising on Securities and Type 9 – Asset Management regulated activities. The document is intended only for institutional, Corporate or Individual Professional Investors and not for public distribution. The contents of this document have not been reviewed by the Securities and Futures Commission ("SFC") in Hong Kong. This product is not authorized by the SFC. The contents of this document and any attachments/links contained in it are for general information only and are not advice. The information does not take into account your specific investment objectives, financial situation and investment needs and is not designed as a substitute for professional advice. You should seek independent professional advice regarding the suitability of an investment product, taking into account your specific investment objectives, financial situation and investment needs before making an investment. The contents of this document and any attachments/links contained in it have been obtained from sources believed to be reliable, but

Singapore: This document is intended only for (a) accredited investors as defined under section 4A(1)(a) of the SFA read with regulation 2 of the Securities and Futures (Classes of Investors) Regulations 2018, and (b) institutional investors as defined under section 4A(1)(c) of the SFA read with regulation 3 of the Securities and Futures (Classes of Investors) Regulations 2018 and the Securities and Futures (Prescribed Specific Classes of Investors) Regulations 2018. Notwithstanding that the relevant income or wealth criteria prescribed under the definition of "accredited investor" in section 4A(1)(a) of the SFA and regulation 2 of the Securities and Futures (Classes of Investors) Regulations 2018 may be satisfied, only persons who have expressly consented (or are deemed to under the definition of "accredited investor" in section 4A(1)(a) of the SFA and regulation 2 of the Securities and Futures (Classes of Investors) Regulations 2018 may be satisfied, only persons who have expressly consented (or are deemed to under the definition of "accredited investor" in section 4A(1)(a) of the SFA and regulation 2 of the SECurities and Futures (Classes of Investors) Regulations 2018 may be satisfied, only persons who have expressly consented (or are deemed to under the decident of "accredited investor" in section 4A(1)(a) of the SFA and regulation 2 of the SEA and equation 2 of the securities and Futures (Classes of Investors) Regulations 2 of the SEA, (a) to relevant the securities and Futures (Classes of Investors) Regulations 2 of the SEA, (a) to relevant the securities and Futures (Classes of Investors) Regulations 2 of the SEA, (a) to relevant the securities and Futures (Classes of Investors) Regulations 2 of the SEA, (a) to relevant the securities and Futures (Classes of Investors) Regulations 2 of the SEA, (a) to relevant the securities and Futures (Classes of Investors) Regulations 2 of the SEA, (a) to relevant the securities and Futures (Classes of Investors) Regulations 2 of the SEA, (a) to relevant the securiti

Jersey: Union Bancaire Privée, UBP SA, Jersey Branch is regulated by the Jersey Financial Services Commission for the conduct of banking, funds and investment business. Union Bancaire Privée, UBP SA, Jersey Branch is a branch of Union Bancaire Privée, UBP SA, whose registered offices are at Rue du Rhône 96-98, P.O. Box 1320, 1211 Geneva 1, Switzerland, with its principal place of business in Jersey at 3rd Floor, Lime Grove House, St Helier, Jersey, JE1 2ST

Any subscriptions to funds not based on the funds' latest prospectuses, Pre-Contractual Template (PCT) (when applicable), KIDs or KIIDs (as appropriate), annual or semi-annual reports or other relevant legal documents (the "Funds' Legal Documents") shall not be acceptable. The KIDs are also available on UBP's website, https://www.ubp.com/en/asset-management/funds in the local language of each country where the share class is registered. The Funds' Legal Documents may be obtained free of charge from Union Bancaire Privée, UBP SA, 96-98 rue du Rhône, P.O. Box 1320, 1211 Geneva 1, Switzerland, from UBP Asset Management (Europe) S.A., 287–289 route d'Arion, 1150 Luxembourg, and from Union Bancaire Gestion Institutionnelle (France) SAS, 116 avenue des Champs-Elysées, 75008 Paris, France. The English version of fund prospectuses as well as a summary of investor rights associated with an investment in a fund available on www.ubp.com. The fund's management company may decide to terminate or cause to terminate the arrangements made for the marketing of its collective investment undertakings in accordance with Article 93a of Directive 2009/65/EC. The Swiss representative and paying agent of the foreign funds mentioned herein is UBP. The Funds' Legal Documents may be obtained free of charge from UBP, as indicated above.

² We remind you that depending on the country, certain share classes may or may not be registered. Please inform yourself about them before any subscription. Subscriptions to shares of the Fund can only be made on the basis of the current Key Information Document (KID) or Key Investor Information Document (KID as appropriate), the full prospectus of the Fund, accompanied by the latest available audited annual report and the latest semi-annual report, if published thereafter and available from the fund's headquarters, the general distributor (Union Bancaire Privée, UBP SA, Geneva), or from the local representative for their country.