# Monthly Institutional Factsheet



## **UBAM - EM Responsible Corporate Bond**

Monthly Institutional Factsheet | | 31.10.2024

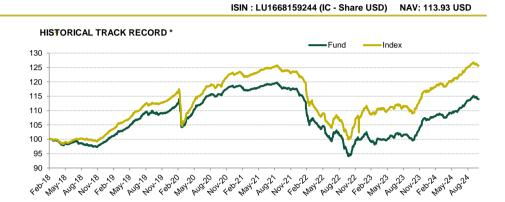
Marketing Communication for Professional Investors in Switzerland or Professional Investors as defined by the relevant laws, Fund classification under the Sustainable Financial Disclosure Regulation (SFDR): Article 8

## PERFORMANCE & KEY METRICS

PERFORMANCE		
	Fund <sup>1</sup>	Index <sup>2</sup>
October 2024	-0.95%	-0.80%
YTD	6.08%	7.52%
1Y	14.11%	14.96%
3Y	-3.42%	1.39%
5Y	4.17%	11.56%
10Y	-	-
Since inception*	13.93%	25.64%
2023	7.53%	8.53%
2022	-15.10%	-12.92%
2021	-0.70%	0.53%

\*Inception date : 28.02.2018

Past performance is not a guide to current or future results. See the disclaimer at the end of this document.



rebased at 100

NAV: 113.93 USD





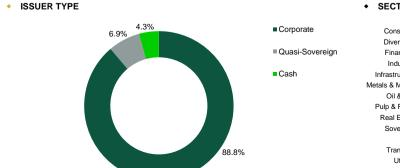
## **KEY METRICS**

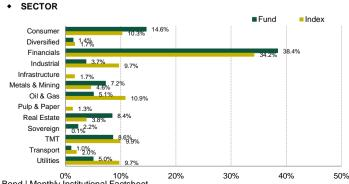
	Fund 1	Index <sup>2</sup>
Annualised Volatility** (%)	5.13	5.50
Annualised Tracking Error** (%)	1.59	
Sharpe Ratio** (%)	-0.29	-0.02
Yield to Worst (%)	6.88	6.44
Current Yield (%)	6.18	5.51
Active Share	92.78	

	Fund 1	Index <sup>2</sup>
Modified Duration	4.38	4.15
Average Coupon (%)	5.88	5.22
Average Rating	BB+	BBB
Average Life, in year	6.08	6.03
Number of EM issuers	81	638
AUM (USD Mn)	80.01	-

Source: UBP: data as at 31.10.2024

## PORTFOLIO BREAKDOWNS



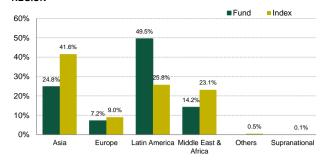


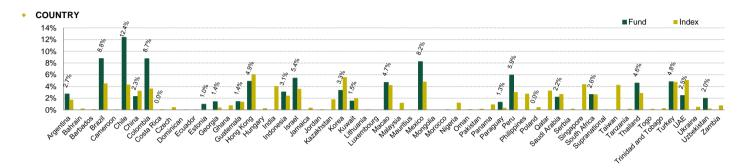
<sup>\*\*</sup>Statistics computed over the last 5 years

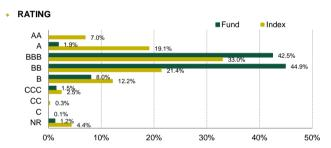
<sup>&</sup>lt;sup>1</sup> Based on UBAM - EM Responsible Corporate Bond IC-Share net of fees, USD, ISIN: LU1668159244

<sup>&</sup>lt;sup>2</sup> The index is the JPM ESG CEMBI Broad Diversified from 01.03.2024, provided for information purposes only. (Prior: JP Morgan CEMBI Diversified). The performance presented includes the past performance of the previous indices, JPM Morgan CEMBI Diversified High Grade, from 28.02.2018 until 08.06.2020 and JP Morgan CEMBI Diversified from 09.06.2020 to 29.02.2024. The investment objective does not aim to replicate the index.

## REGION









Source: UBP; data as at 31.10.2024

Issuer Type and credit rating breakdowns are based on the full portfolio holdings. Sector, Region, Country and Maturity breakdowns are based on EM holdings only. The index is the JPM ESG CEMBI Broad Diversified, provided for information purposes only. The investment objective does not aim to replicate the index.

## TOP 10 HOLDINGS\*

Name	Weight (%)	Coupon (%)	Currency	Maturity	Rating	Country	Sector
BBVA MEXICO SA INSTITUCION DE BANC MTN RegS	1.98	8.13	USD	08/01/2039	BBB-	Mexico	Financials
ANTOFAGASTA PLC RegS	1.74	6.25	USD	02/05/2034	BBB+	Chile	Metals & Mining
BANCO DE OCCIDENTE SA RegS	1.68	10.88	USD	13/08/2034	BB	Colombia	Financials
BANGKOK BANK PUBLIC CO LTD (HONG K MTN RegS	1.61	3.73	USD	25/09/2034	BBB-	Thailand	Financials
NBK TIER 1 FINANCING (2) LTD RegS	1.50	4.50	USD	31/12/2079	BBB-	Kuwait	Financials
KASIKORNBANK PCL (HONG KONG BRANCH MTN RegS	1.50	3.34	USD	02/10/2031	BB+	Thailand	Financials
WE SODA INVESTMENTS HOLDING PLC RegS	1.48	9.38	USD	14/02/2031	BB-	Turkey	Industrial
KRUNG THAI BANK PCL (CAYMAN ISLAND RegS	1.48	4.40	USD	31/12/2079	BB-	Thailand	Financials
WYNN MACAU LTD RegS	1.47	5.13	USD	15/12/2029	BB-	Macau	Consumer
EMBOTELLADORA ANDINA SA RegS	1.46	3.95	USD	21/01/2050	BBB+	Chile	Consumer
Total	15.90						

Source: UBP; data as at 31.10.2024

\*Top 10 holdings are based on EM Holdings only.

## PERFORMANCE ATTRIBUTION

## MONTHLY ATTRIBUTION SUMMARY

	Fund (%)	Index (%)	Difference (%)
Total Return (gross of fees)	-0.88	-0.80	-0.08
Carry Rate Effect	0.30	0.31	-0.01
Carry Spread Effect	0.24	0.23	0.01
Duration Parallel Shift Effect	-2.10	-1.94	-0.17
Duration Reshaping Effect	-0.06	-0.03	-0.02
Spread Effect	0.77	0.65	0.11
FX Effect	0.00	0.00	0.00
Residual	0.00	0.00	0.00

## COUNTRY AND SECTOR CONTRIBUTION

## Country: Top 5 Spread Effect Contributors

	Portfolio	Index	Difference	Portfolio	Index	Spread
Country	Weight (avg) (%)	Weight (%)	Weight (%)	Return (%)	Return (%)	Effect (%)
Colombia	6.18	3.16	3.02	-0.21	-1.23	0.05
Mexico	9.39	3.58	5.81	-1.47	-1.95	0.05
Israel	4.06	2.98	1.08	0.43	-0.59	0.03
Estonia	0.96	0.00	0.96	2.74	0.00	0.02
Korea	3.24	5.55	-2.31	0.06	-0.73	0.02

## **Country: Top 5 Spread Effect Detractors**

	Portfolio	Index	Difference	Portfolio	Index	Spread
Country	Weight (avg) (%)	Weight (%)	Weight (%)	Return (%)	Return (%)	Effect (%)
Brazil	7.17	4.04	3.13	-1.97	-1.41	-0.04
Peru	5.97	2.93	3.04	-1.54	-1.03	-0.02
Thailand	4.47	3.46	1.01	-0.40	-1.35	-0.01
Philippines	0.00	2.58	-2.58	0.00	-0.65	-0.01
United States	0.24	1.86	-1.63	-5.31	-1.31	-0.01

## Sector: Spread Effect

	Portfolio	Index	Difference	Portfolio	Index	Spread
Sector	Weight (avg) (%)	Weight (%)	Weight (%)	Return (%)	Return (%)	Effect (%)
Oil & Gas	2.51	8.18	-5.67	-0.37	-1.35	-0.01
Industrials	12.05	13.87	-1.82	-1.83	-1.34	0.07
Consumer Products	11.96	8.32	3.64	-1.77	-1.03	0.01
Utilities	4.45	5.52	-1.07	-1.52	-1.31	-0.04
Telecom	6.29	9.65	-3.36	-1.30	-1.32	0.02
Sovereign	0.42	0.00	0.42	-3.70	0.00	0.00
Metals & Mining	0.89	2.35	-1.46	-4.20	-1.48	0.00
Banks	32.33	30.41	1.92	-0.42	-0.58	0.09

Source: UBP; data as at 31.10.2024

The index is the JPM ESG CEMBI Broad Diversified, provided for information purposes only. The investment objective does not aim to replicate the index.

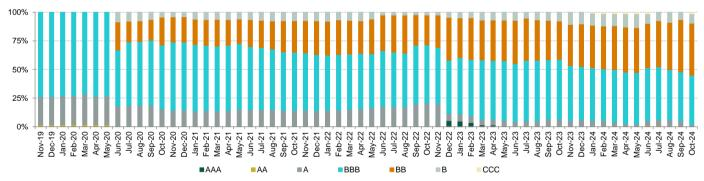
Past performance is not a guide to current or future results. See the disclaimer at the end of this document.

## HISTORICAL ANALYSIS

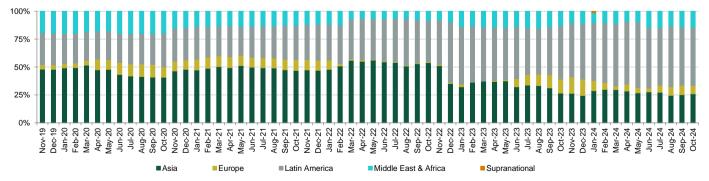
P	0	R	T	F	o	Ш	О	D.	Α	т	Α	
---	---	---	---	---	---	---	---	----	---	---	---	--

	Oct-24	Sep-24	Aug-24	Jul-24	Jun-24	May-24	Apr-24
Top 10 EM holdings weight	15.9%	15.7%	15.8%	16.9%	17.1%	18.0%	18.2%
Number of holdings	93	95	95	93	91	88	85
Yield to Worst	6.9%	6.6%	6.7%	7.0%	7.1%	7.3%	7.3%
Average Rating	BB+	BBB-	BB+	BBB-	BB+	BB+	BBB-

## PORTFOLIO CREDIT QUALITY



## REGIONAL ALLOCATION



Source: UBP; data as at 31.10.2024

## **ESG SECTION**

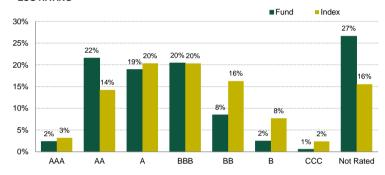
	Fund	Index *
ESG Quality Score	6.0	5.3
Environmental	5.1	5.0
Social	5.2	5.2
Governance	5.1	4.5
ESG Rating	Α	BBB

Source: @2024 MSCI ESG Research LLC – Reproduced by permission; data as at 31.10.2024 ESG Quality Score /10

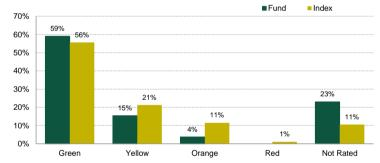
	Fund	Index *	
Weight Average Carbon Intensity**	169.9	465.7	
Weighted Average Carbon Intensity Coverage	84.0%	88.7%	
Weight Average GHG Intensity***	0.0	0.0	
Weighted Average GHG Intensity Coverage	0.0%	0.0%	

Source: @2024 MSCI ESG Research LLC – Reproduced by permission; data as at 31.10.2024

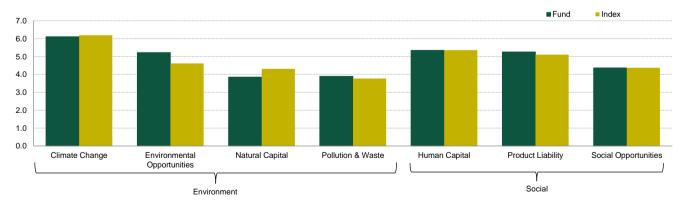
## ESG RATING



## • ESG CONTROVERSIES FLAG



## ESG THEME SCORES



Source: @2024 MSCI ESG Research LLC – Reproduced by permission; data as at 31.10.2024

The index is the JPM CEMBI Broad Diversified, provided for information purposes only. The investment objective does not aim to replicate the Index.

Although UBP SA's information providers, including without limitation, MSCI ESG Research LLC and its affiliates (the "ESG Parties"), obtain information from sources they consider reliable, none of the ESG Parties warrants or guarantees the originality, accuracy and/or completeness of any data herein. None of the ESG Parties makes any express or implied warranties of any kind, and the ESG Parties hereby expressly disclaim all warranties of merchantability and fitness for a particular purpose, with respect to any data herein. None of the ESG Parties shall have any liability for any errors or omissions in connection with any data herein. Further, without limiting any of the foregoing, in no event shall any of the ESG Parties have any liability for any direct, indirect, special, punitive, consequential or any other damages (including lost profits) even if notified of the possibility of such damages.

<sup>\*</sup> The index is the JPM CEMBI Broad Diversified, provided for information purposes only. The investment objective does not aim to replicate the Index.

<sup>\*\*(</sup>tons CO2e/\$M Sales) - Corporate issuers

<sup>\*\*\*(</sup>tons CO2e/\$M GDP) - Sovereign issuers

#### ESG Rating

The ESG Rating is derived from ESG Quality Score. The score is mapped to a seven-letter scale: best (AAA) to worst (CCC). The ESG Quality Score is mapped to a Letter Rating as follows: [8.6, 10] -> AAA; [7.1, 8.6] -> AA; [5.7, 7.1] -> A; [4.3, 5.7] -> BBB; [2.9, 4.3] -> BB; [1.4, 2.9] -> B, [0; 1.4] -> CCC.

#### ESG Quality Score

The ESG Quality Score represents either the ESG Ratings Final Industry-Adjusted Score or Government Adjusted ESG Score of the issuer. ESG Ratings indicate how well an issuer manages its most material ESG risks relative to sector peers. Government Ratings indicates overall environmental, social, and governance (ESG) performance of a region. While the three underlying scores (Environmental, Social, Governance) are absolute scores, the ESG Quality Score is relative to industry/regional peers and thus cannot be easily deducted from the three underlyling scores. The net exposure of ESG rating positive trend, ESG rating negative trend and ESG tail risk (specifically holdings with CCC and B ESG Ratings) are applied as a multiplier to the weighted average score to calculate the ESG Quality Score.

#### Environmental Score

The ESG Environmental Score represents either the Intangible Value Assessment (IVA) Environmental Pillar Score or Government Rating Environmental Pillar Score of the issuer. The score indicates how well an issuer manages its environmental issues. Score ranges from 0-10. The Environmental Pillar Score represents the weighted average of all Key Issues that fall under the Environment Pillar.

#### Social Score

The ESG Social Score represents either the Intangible Value Assessment (IVA) Social Pillar Score or Government Rating Social Pillar Score of the issuer. The score indicates how well an issuer manages its social issues. Score ranges from 0-10. The Social Pillar Score represents the weighted average of all Key Issues that fall under the Social Pillar.

## Governance Score

The ESG Governance Score represents either the Intangible Value Assessment (IVA) Governance Pillar Score or Government Rating Governance Pillar Score of the issuer. The score indicates how well an issuer manages its governance issues. Score ranges from 0-10. The Governance Pillar Score represents the weighted average of all Key Issues that fall under the Governance Pillar.

Name

Base Currency

UBAM - EM Responsible Corporate Bond Applicable Management AC USD: 1.30%

IC USD: 0.58%

UC USD: 0.65%

Legal form Sub-fund of UBAM. Luxembourg Domiciled SICAV. AT, CH, DE, DK, ES, FI, FR, IT, LU, NL, NO, SE, UK, Registered Countries<sup>2</sup>

UCITS

ISIN AC USD LU1668157388

IC USD: LU1668159244 UC USD: LU1668160929

**Currency Hedged Share Classes** AUD, CHF, EUR, GBP, SEK, SGD

USD

AC USD UBSHGAC LX **Bloomberg Ticker** 

IC USD: UBSHGIC LX

Cut-off time 13:00 (LU time)

Inception date 28/02/2018 **Investment Manager** Union Bancaire Privée, UBP SA

Minimum Investment None Depositary Bank BNP Paribas S.A. Luxembourg Branch

Daily Liquidity Administrator CACEIS Bank, Luxembourg Branch

## DISCLAIMER

This is a marketing document and is intended for informational and/or marketing purposes only, it is intended to be used only by the person(s) to whom it was delivered. It may not be reproduced (in whole or in part) or delivered, given, sent, or in any other way made accessible, to any other person without the prior written approval of Union Bancaire Privée, UBP SA or any entity of the UBP Group (UBP). In particular, this document does not constitute an offer or solicitation to any person in Jersey. This document reflects the opinion of UBP as of the date of issue. This document is for distribution, only to persons who are Professional Clients in Switzerland or Professional Clients or an equivalent category of investor in any other jurisdiction as defined by the relevant laws (all such persons together being referred to as "Relevant Persons").

This document is directed only at Relevant Persons and must not be acted on or relief on by persons who are not Relevant Persons. It is not intended for distribution, publication, or use, in whole or in part, in any jurisdiction where such distribution, publication, or use would be unlawful and it directed at any person or entity at which it would be unlawful or in a tild direct such a document. In particular, this document may not be distributed in the United States of America, and any state and independence of financial analysis. Reasonable efforts have been made to ensure that the content of this document and does not guarantee it as accurately or completeness. UBP makes no representations, provides on ovarranty, and gives no undertaking, express or implied, regarding any of the information, projections or opinions contained herein, nor does it accept any liability whatsoever for any errors, omissions, or misstatements. The information contained herein is subject to change without prior notice. UBP gives no undertaking to update this document or to correct any inaccuracies in it which may become apparent. This document may refer to the past performance in versor that

this number consent to this recording.

Pursuant to Regulation (EU) 2019/2088 of the European Parliament and of the Council of 27 November 2019 on sustainability-related disclosures in the financial services sector (the "Disclosures Regulation" or "SFDR"), funds are required to make certain

Pursuant to Regulation (EU) 2019/2088 of the European Parliament and of the Council of 27 November 2019 on sustainability-related disclosures. Funds falling under the scope of Article 6 of the SFDR are those which have been deemed not to pursue an investment approach that explicitly promotes environmental or social characteristics or aims at sustainable investment. The investments underlying such financial products do not take into account the EU criteria for environmentally sustainable economic activities. Notwithstanding this classification, the Investment Managers may take account of certain sustainability risks as further described in the fund's prospectus. Funds falling under the scope of Articles 8 or 9 of the SFDR are those subject to sustainability risks within the meaning of the SFDR. The sustainability risks and Principal Adverse Impacts (PAIs) as stipulated in the SFDR are described in the fund's prospectus. In addition, unless otherwise specified, all funds apply the UBP Responsible Investments policy, which is a variable on their cylindry-investments. Place is a subject to sustainability risks within the meaning of the SFDR. The sustainability risks and Principal Adverse Impacts (PAIs) as stipulated in the SFDR are described in the fund's prospectus. In addition, unless otherwise specified, all funds apply the UBP Responsible Investments. UBP relies on information and data collected from third-party ESG data providers (the "ESG Parties"). Although UBP applies a proven process for selecting such ESG Parties, this data may prove to be incorrect or incomplete. UBP's processes and follow various differing methodologies. Most of the information on ESG factors is based on historical data that may not reflect the future ESG performance or risks of the investments.

Although the ESG Parties obtain information from sources they consider reliable, none of the ESG Parties warrants or guarantees the originality, accuracy and/or completeness of any data herein. None of the ESG Parties shall have any prover or o

of the possibility of such damages

## This content is being made available in the following countries:

Switzerland: UBP is authorised and regulated in Switzerland by the Swiss Financial Market Supervisory Authority (FINMA). The head office is Union Bancaire Privée, UBP SA, 96-98 rue du Rhône, P.O. Box 1320, 1211 Geneva 1, Switzerland.

United Kingdom: UBP is authorised in the United Kingdom by the Prudential Regulation Authority (PRA) and is subject to regulation by the Financial Conduct Authority (FCA) and limited regulation by the PRA

France: Sales and distribution are carried out by Union Bancaire Gestion Institutionnelle (France) SAS, a management company licensed by the French Autorité des Marchés Financiers, licence n° AMF GP98041. 116, av. des Champs Elysées I 75008 Paris, France I T +33 1 75 77 80 80 I Fax +33 1 44 50 16 19 www.ubpamfrance.com

Luxembourg: through UBP Asset Management (Europe) S.A., a Management Company authorised under Chapter 15 of the Law of 17 December 2010 elating to undertakings for collective investment (the "2010 Law") and an Alternative Investment Fund Manager authorised under the Law of 12 July 2013 (the "AIFM Law"), which manages undertakings for collective investment subject to Part I of the 2010 law and other types of funds which qualify as alternative investment funds. 287-289, route d'Arlon P.O. Box 79 1150 Luxembourg T +352 228 007-1 F +352 228 007 221.

Hong Kong: UBP Asset Management Asia Limited ("UBP AM Asia") is licensed with the Securities and Futures Commission (CE No.: AOB278) to carry out Type 1 – Dealing in Securities, Type 4 – Advising on Securities and Type 9 – Asset Management regulated activities. The document is intended only for Institutional, Corporate or Individual Professional Investors and not for public distribution. The contents of this document have not been reviewed by the Securities and Futures Commission ("SFC") in Hong Kong. This product is not authorized by the SFC. The contents of this document and any attachments/links contained in it are for general information only and are not advice. The information does not take into account your specific investment objectives, financial situation and investment needs and is not designed as a substitute (for professional device regarding the suitability of an investment product, taking into account your specific investment objectives, financial situation and investment needs and is not designed as a substitute of the contents of this document and any attachments/links contained in it have been obtained from sources believed to be reliable, but not guaranteed.

Singapore: This document is intended only for (a) accredited investors as defined under section 4A(1)(a) of the Securities and Futures A ct 2001 of Singapore ("SFA") read with regulation 2 of the Securities and Futures (Classes of Investors) Regulations 2018, and (b) institutional investors as defined under section 4A(1)(a) of the SFA read with regulation 3 of the Securities and Futures (Classes of Investors) Regulations 2018 and the Securities and Futures (Prescribed Specific Classes of Investors) Regulations 2018 and the SFA must now of the SFA and regulations 2018 and the Securities and Futures (Classes of Investors) Regulations 2018 and the SFA and regulation 2 of the SFA and regulation 2 of the SFA read with regulation 2 of the SFA read with regulation 2 of the SFA and regulations 2018 and the SFA and regulations 2018 and the SFA and regulations 2 of the SFA read with regulation 2 of the SFA read regulations 2018 and the SFA read regulations 2 of the SFA read regul

Jersey: Union Bancaire Privée, UBP SA, Jersey Branch is regulated by the Jersey Financial Services Commission for the conduct of bank ing, funds and investment business. Union Bancaire Privée, UBP SA, Jersey Branch is a branch of Union Bancaire Privée, UBP SA, whose registered offices are at Rue du Rhône 96-98, P.O. Box 1320, 1211 Geneva 1, Switzerland, with its principal place of business in Jersey at 3rd Floor, Lime Grove House, St Helier, Jersey, JE1 2ST

Any subscriptions to funds not based on the funds' latest prospectuses, Pre-Contractual Template (PCT) (when applicable), KIDs or KIIDs (as appropriate), annual or semi-annual reports or other relevant legal documents (the "Funds' Legal Documents") shall not be acceptable. The KIDs are also available on UBP's website, https://www.ubp.com/en/asset-management/funds in the local language of each country where the share class is registered. The Funds' Legal Documents may be obtained free of charge from Union Bancaire Privée, UBP SA, 96-98 ne du Rhône, P.O. Box 1320, 1211 Geneva 1, Switzerland, from UBP Asset Management (Europe) S.A., 287–289 route d'Arion, 1150 Luxembourg, Grand Duchy of Luxembourg, and from Union Bancaire Gestion Institutionnelle (France) SAS, 116 avenue des Champs-Elysées, 75008 Paris, France. The English version of fund prospectuses as well as a summany of investor rights associated with an investment in a fund are audiable on www.ubp.com. The fund's management company may decide to terminate or cause to terminate the arrangements made for the marketing of its collective investment undertakings in accordance with Article 93a of Directive 2009/65/EC. The Swiss representative and paying agent of the foreign funds mentioned herein is UBP. The Funds' Legal Documents may be obtained free of charge from

LIBP as indicated above

<sup>1</sup> Main share classes mentioned. Other share classes are available. I: Institutional share class. U: RDR compliant share class. C: Capitalisation share class.

<sup>&</sup>lt;sup>2</sup> We remind you that depending on the country, certain share classes may or may not be registered. Please inform yourself about them before any subscription. Subscriptions to shares of the Fund can only be made on the basis of the current Key Information Document (KID) or Key Investor Information Document (KID as appropriate), the full prospectus of the Fund, accompanied by the latest available audited annual report and the latest semi-annual report, if published thereafter and available from the fund's headquarters, the general distributor (Union Bancaire Privée, UBP SA, Geneva), or from the local representative for their country.