# Monthly Institutional Factsheet



ISIN: LU1668154799 (IC - Share USD) NAV: 112.19 USD

## UBAM - EM Responsible Sovereign Bond

80

## Monthly Institutional Factsheet | | 30.08.2024

Marketing Communication for Professional Investors in Switzerland or Professional Investors as defined by the relevant laws, Fund classification under the Sustainable Financial Disclosure Regulation (SFDR): Article 8

#### PERFORMANCE & KEY METRICS

PERFORMANCE							
	Fund <sup>1</sup>	Index <sup>2</sup>					
August 2024	2.34%	2.55%					
YTD	3.83%	6.89%					
1Y	12.60%	13.65%					
3Y	-4.75%	-4.82%					
5Y	6.94%	2.28%					
10Y	-	-					
Since inception*	12.19%	12.45%					
2023	13.03%	11.09%					
2022	-16.36%	-17.78%					
2021	-1.67%	-1.69%					

\*Inception date : 31.08.2017

Past performance is not a guide to current or future results. See the disclaimer at the end of this document.



\* rebased at 100





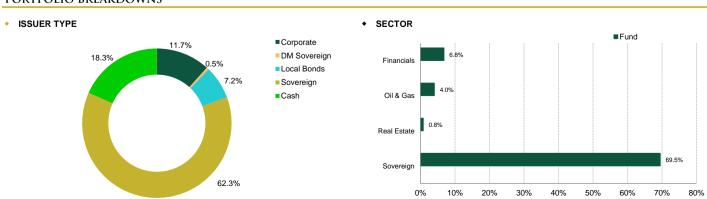
## **KEY METRICS**

	Fund <sup>1</sup>	Index <sup>2</sup>
Annualised Volatility** (%)	11.01	10.26
Annualised Tracking Error** (%)	2.51	
Sharpe Ratio** (%)	-0.08	-0.18
Yield to Worst (%)	8.57	6.32
Current Yield (%)	7.93	5.87
Active Share	96.68	

	Fund 1	Index <sup>2</sup>
Modified Duration	7.00	7.07
Average Coupon (%)	9.92	5.27
Average Rating	BB+	BBB-
Average Life, in year	10.71	11.64
Number of EM issuers	23	120
AUM (USD Mn)	83.05	-

Source: UBP; data as at 30.08.2024

#### PORTFOLIO BREAKDOWNS

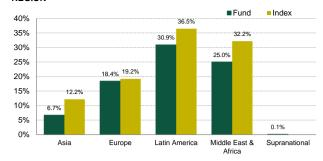


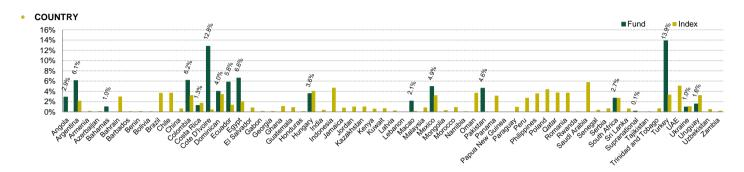
<sup>\*\*</sup>Statistics computed over the last 5 years

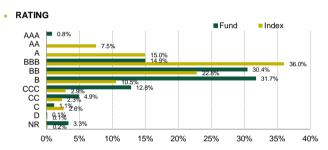
<sup>&</sup>lt;sup>1</sup> Based on UBAM - EM Responsible Sovereign Bond IC-Share net of fees, USD, ISIN: LU1668154799

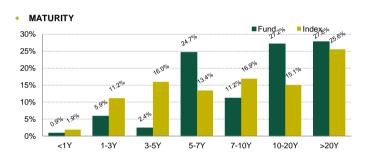
<sup>&</sup>lt;sup>2</sup> The index is the JPM ESG EMBI Global Diversified from 01.03.2024, provided for information purposes only. (Prior: JP Morgan EMBI Global Diversified). The performance presented includes the past performance of this former index from 31.08.2017 until 29.02.2024. The investment objective does not aim to replicate the index.

#### REGION









Source: UBP; data as at 30.08.2024

Issuer Type and credit rating breakdowns are based on the full portfolio holdings. Sector, Region, Country and Maturity breakdowns are based on EM holdings only. The index is the JPM ESG EMBI Global Diversified, provided for information purposes only. The investment objective does not aim to replicate the index.

## TOP 10 HOLDINGS\*

Name	Weight (%)	Coupon (%)	Currency	Maturity	Rating	Country	Sector
TURKEY (REPUBLIC OF)	6.97	9.13	USD	13/07/2030	В	Turkey	Sovereign
ECUADOR REPUBLIC OF (GOVERNMENT) RegS	5.81	6.90	USD	31/07/2030	CCC	Ecuador	Sovereign
COTE D IVOIRE (REPUBLIC OF) RegS	4.65	8.25	USD	30/01/2037	BB-	Cote D'Ivoire	Sovereign
COTE D IVOIRE (REPUBLIC OF) RegS	4.20	6.63	EUR	22/03/2048	BB-	Cote D'Ivoire	Sovereign
BBVA MEXICO SA INSTITUCION DE BANC RegS	4.14	8.45	USD	29/06/2038	BBB-	Mexico	Financials
ECOPETROL SA	4.04	8.38	USD	19/01/2036	BB+	Colombia	Oil & Gas
DOMINICAN REPUBLIC (GOVERNMENT) RegS	4.03	6.60	USD	01/06/2036	BB-	Dominican Republic	Sovereign
EGYPT (ARAB REPUBLIC OF) MTN RegS	4.03	7.50	USD	16/02/2061	В	Egypt	Sovereign
ARGENTINA REPUBLIC OF GOVERNMENT	3.99	4.13	USD	09/07/2035	CC	Argentina	Sovereign
COTE D IVOIRE (REPUBLIC OF) MTN RegS	3.97	7.63	USD	30/01/2033	BB-	Cote D'Ivoire	Sovereign
· · · · · · · · · · · · · · · · · · ·							
Total	45.83						

Source: UBP; data as at 30.08.2024

\*Top 10 holdings are based on EM Holdings only.

## PERFORMANCE ATTRIBUTION

## MONTHLY ATTRIBUTION SUMMARY

	Fund (%)	Index (%)	Difference (%)
Total Return (gross of fees)	2.41	2.55	-0.14
Carry Rate Effect	0.28	0.33	-0.04
Carry Spread Effect	0.50	0.23	0.27
Duration Parallel Shift Effect	0.93	0.97	-0.04
Duration Reshaping Effect	0.05	0.04	0.00
Spread Effect	0.47	0.95	-0.48
FX Effect	0.15	0.00	0.15
Residual	0.00	0.00	0.01

#### COUNTRY AND SECTOR CONTRIBUTION

#### Country: Top 5 Spread Effect Contributors

	Portfolio	Index	Difference	Portfolio	Index	Spread
Country	Weight (avg) (%)	Weight (%)	Weight (%)	Return (%)	Return (%)	Effect (%)
Argentina	6.77	2.10	4.66	7.47	5.86	0.22
Ivory Coast	15.02	0.48	14.54	3.40	3.23	0.15
Ecuador	6.54	1.34	5.20	5.97	5.51	0.15
South Africa	3.06	2.72	0.34	5.04	3.37	0.04
Sri Lanka	0.00	0.53	-0.53	0.00	-5.82	0.04

#### **Country: Top 5 Spread Effect Detractors**

	Portfolio	Index	Difference	Portfolio	Index	Spread
Country	Weight (avg) (%)	Weight (%)	Weight (%)	Return (%)	Return (%)	Effect (%)
United States	11.28	0.11	11.17	0.46	2.97	-0.11
Turkey	14.16	3.45	10.71	1.61	1.69	-0.09
Pakistan	5.44	0.06	5.38	1.47	-1.94	-0.07
Dominican Republic	4.68	3.46	1.22	2.66	3.47	-0.03
El Salvador	0.00	0.84	-0.84	0.00	5.17	-0.02

#### Sector: Spread Effect

	Portfolio	Index	Difference	Portfolio	Index	Spread
Sector	Weight (avg) (%)	Weight (%)	Weight (%)	Return (%)	Return (%)	Effect (%)
Oil & Gas	4.70	1.57	3.13	2.70	3.19	-0.01
Industrials	0.00	0.76	-0.76	0.00	2.79	0.00
Consumer Products	0.00	1.06	-1.06	0.00	2.62	0.00
Utilities	0.00	0.61	-0.61	0.00	1.26	0.01
Telecom	0.00	0.07	-0.07	0.00	2.19	0.00
Sovereign	73.12	88.51	-15.39	3.18	2.57	0.29
Metals & Mining	0.00	1.31	-1.31	0.00	3.09	-0.01
Banks	8.08	4.19	3.88	4.35	1.93	0.14

Source: UBP; data as at 30.08.2024

The index is the JPM ESG EMBI Global Diversified, provided for information purposes only. The investment objective does not aim to replicate the index

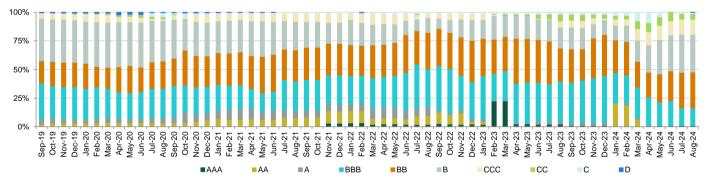
Past performance is not a guide to current or future results. See the disclaimer at the end of this document.

#### HISTORICAL ANALYSIS

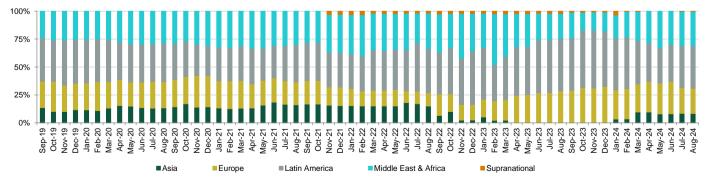
$\neg$	ът	 	DΔ	T 4

	Aug-24	Jul-24	Jun-24	May-24	Apr-24	Mar-24	Feb-24
Top 10 EM holdings weight	45.8%	46.1%	50.1%	49.9%	50.4%	47.1%	43.4%
Number of holdings	35	35	35	36	41	45	39
Yield to Worst	8.6%	10.9%	10.7%	10.7%	9.7%	8.8%	8.3%
Average Rating	BB+	BB+	BB	BB	BB-	BB-	BB+

## PORTFOLIO CREDIT QUALITY



## REGIONAL ALLOCATION



Source: UBP; data as at 30.08.2024

	Fund	Index *
ESG Quality Score	4.1	3.8
Environmental	5.2	5.0
Social	5.4	5.5
Governance	5.2	5.2
ESG Rating	ВВ	ВВ

Source: @2024 MSCI ESG Research LLC – Reproduced by permission; data as at 30.08.2024 ESG Quality Score /10

	Fund	Index *
Weight Average Carbon Intensity**	202.7	751.8
Weighted Average Carbon Intensity Coverage	12.1%	15.0%
Weight Average GHG Intensity***	655.0	757.7
Weighted Average GHG Intensity Coverage	84.5%	72.5%

Source: @2024 MSCI ESG Research LLC - Reproduced by permission; data as at 30.08.2024

Although UBP SA's information providers, including without limitation, MSCI ESG Research LLC and its affiliates (the "ESG Parties"), obtain information from sources they consider reliable, none of the ESG Parties warrants or guarantees the originality, accuracy and/or completeness of any data herein. None of the ESG Parties makes any express or implied warranties of any kind, and the ESG Parties hereby expressly disclaim all warranties of merchantability and fitness for a particular purpose, with respect to any data herein. None of the ESG Parties shall have any liability for any errors or omissions in connection with any data herein. Further, without limiting any of the foregoing, in no event shall any of the ESG Parties have any liability for any direct, indirect, special, punitive, consequential or any other damages (including lost profits) even if notified of the possibility of such damages.

#### **APPENDIX**

#### ESG Rating

The ESG Rating is derived from ESG Quality Score. The score is mapped to a seven-letter scale: best (AAA) to worst (CCC). The ESG Quality Score is mapped to a Letter Rating as follows: [8.6,10] -> AAA; [7.1, 8.6] -> AA; [5.7, 7.1] -> A; [4.3, 5.7] -> BBB; [2.9, 4.3] -> BB; [1.4, 2.9] -> B, [0; 1.4] -> CCC.

#### ESG Quality Score

The ESG Quality Score represents either the ESG Ratings Final Industry-Adjusted Score or Government Adjusted ESG Score of the issuer. ESG Ratings indicate how well an issuer manages its most material ESG risks relative to sector peers. Government Ratings indicates overall environmental, social, and governance (ESG) performance of a region. While the three underlying scores (Environmental, Social, Governance) are absolute scores, the ESG Quality Score is relative to industry/regional peers and thus cannot be easily deducted from the three underlying scores. The net exposure of ESG rating positive trend, ESG rating negative trend and ESG tail risk (specifically holdings with CCC and B ESG Ratings) are applied as a multiplier to the weighted average score to calculate the ESG Quality Score.

#### Environmental Score

The ESG Environmental Score represents either the Intangible Value Assessment (IVA) Environmental Pillar Score or Government Rating Environmental Pillar Score of the issuer. The score indicates how well an issuer manages its environmental issues. Score ranges from 0-10. The Environmental Pillar Score represents the weighted average of all Key Issues that fall under the Environment Pillar.

#### Social Score

The ESG Social Score represents either the Intangible Value Assessment (IVA) Social Pillar Score or Government Rating Social Pillar Score of the issuer. The score indicates how well an issuer manages its social issues. Score ranges from 0-10. The Social Pillar Score represents the weighted average of all Key Issues that fall under the Social Pillar.

#### Governance Score

The ESG Governance Score represents either the Intangible Value Assessment (IVA) Governance Pillar Score or Government Rating Governance Pillar Score of the issuer. The score indicates how well an issuer manages its governance issues. Score ranges from 0-10. The Governance Pillar Score represents the weighted average of all Key Issues that fall under the Governance Pillar.

<sup>\*</sup> The index is the JPM EMBI Global Diversified, provided for information purposes only. The investment objective does not aim to replicate the Index.

<sup>\*\*(</sup>tons CO2e/\$M Sales) - Corporate issuers

<sup>\*\*\*(</sup>tons CO2e/\$M GDP) - Sovereign issuers

UBAM - EM Responsible Sovereign Bond Applicable Management AC USD: 1.30% Name

IC USD: 0.40%

UC USD: 0.65%

Legal form Sub-fund of UBAM, Luxembourg Domiciled SICAV, AT, CH, DE, DK, ES, FI, FR, IT, LU, NL, NO, PT, SE, Registered Countries<sup>2</sup>

AC USD LU1668152827

USD ISIN Base Currency

IC USD: LU1668154799 UC USD: LU1668156224

**Currency Hedged Share Classes** CHF, EUR, GBP, SEK, SGD

UCITS

Bloomberg Ticker

AC USD UBEMSAU LX IC USD: UEMSIUC LX UC USD: UEMSUUC LX

Cut-off time 13:00 (LU time)

Inception date 31/08/2017 **Investment Manager** Union Bancaire Privée, UBP SA

**Minimum Investment** None Depositary Bank BNP Paribas S.A. Luxembourg Branch

Daily Liquidity Administrator CACEIS Bank, Luxembourg Branch

#### DISCLAIMER

This is a marketing document and is intended for informational and/or marketing purposes only. It is intended to be used only by the person(s) to whom it was delivered. It may not be reproduced (in whole or in part) or delivered, given, sent or in any other way made accessible, to any other person without the prior written approval of Union Bancaire Privée, UBP SA or any entity of the UBP Group (UBP). This document reflects the opinion of UBP as of the date of issue. This document is for distribution only to persons who are Professional Clients in Switzerland or Professional Clients or an equivalent category of investor as defined by the relevant laws (all such persons together being referred to as "Relevant Persons"). This document is directed only at Relevant Persons and must not be acted on or relied on by persons who are not Relevant Persons. It is not intended for distribution, publication, or use, in whole or in part, in any jurisdiction where such distribution, or use would be unlawful, nor is it directed at any person or entity at which it would be unlawful to direct such a document. In particular, this document may not be distributed in the United States of America). This document has not been recluded by URPs it in control application, and in a person by the person of the person by the person of the p intended for distribution, publication, or use, in whole or in part, in any jurisdiction where such distribution, publication, or use would be unlawful, nor is it directed at any person or entity at which it would be unlawful to direct such a document. In particular, this document may not be distributed in the United States of America. This document may not be USP's financial analysts and is not to be considered financial research. It is not subject to any guidelines on financial research and independence of financial analysis. Reasonable efforts have been made to ensure that the content of this document is based on information and data obtained from reliable sources. However, USP has not verified the information from third sources in this document and does not guarantee its accuracy or completeness. UBP makes no representations, provides no warranty and gives no undertaking, express or implied, regarding any of the information, projections or opinions contained herein is subject to change without prior notice. USP gives no undertaking to update this document and herein, nor does it accept any liability whatsoever for any errors, omissions or misstatements. The information contained herein is subject to change without prior notice. USP gives no undertaking to update this document may refer to the past performance of investment interests. Past performance is not a guide to current or future results. The value of investment interests can fall as well as rise. Any capital invested may be at risk and investors may not get back some or all of their original capital. Any performance data included in this document does not take into account fees, commissions, and expenses charged on issuance and redemption of securities, nor any taxes that may be levied. Changes in exchange rates may cause increases or investors" returns. All statements of historical fact in this document are "forward-looking statements". Forward-looking statements of historical fact in this document are "forward-looking statements". Forward-looking s

Pursuant to Regulation (EU) 2019/2088 of the European Parliament and of the Council of 27 November 2019 on sustainability-related disclosures in the financial services sector (the "Disclosures Regulation" or "SFDR"), funds are required to make certain disclosures. Funds falling under the scope of Article 6 of the SFDR are those which have been deemed not to pursue an investment approach that explicitly promotes environmental or social characteristics or has sustainable investment as its objective. The investments underlying such financial products do not take into account the EU criteria for environmentally sustainable economic activities. Notwithstanding this classification, the Investment Managers may take account of certain sustainability risks as further described in the fund's prospectus. Funds falling under the scope of Articles 8 or 9 of the SFDR are those subject to sustainability risks within the meaning of the SFDR. The sustainability risks and principal adverse impacts (PAIs) as stipulated in the SFDR are described in the prospectus. In addition, unless otherwise specified, all funds apply the UBP Responsible Investment Policy, which is available on <a href="https://www.ubp.com/en/investment-expertise/responsible-investment">https://www.ubp.com/en/investment-expertise/responsible-investment</a>

UBP relies on information and data collected from third-party ESG data providers (the "ESG Parties"). Although UBP applies a proven process for selecting ESG Parties, this data may prove to be incorrect or incomplete. UBP's processes and proprietary ESG methodology may not necessarily appropriately capture ESG risks. Indeed, to date, data related to sustainability risks or PAIs are either not available or not yet systematically and fully disclosed by issuers, may be incomplete and may follow various differing methodologies. Most of the information on ESG factors is based on historical data that may not reflect the future ESG performance or risks of the

Although UBP's ESG Parties obtain information from sources they consider reliable, none of the ESG Parties warrants or guarantees the originality, accuracy and/or completeness of any data herein. None of the ESG Parties makes any express or implied warranties of any kind, and the ESG Parties hereby expressly disclaim all warranties of merchantability and fitness for a particular purpose, with respect to any data herein. None of the ESG Parties shall accept any liability for any errors or omissions in connection with any data herein. Further, without limiting any of the foregoing, in no event shall any of the ESG Parties accept any liability for any errors or omissions in connection with any data herein.

Any subscriptions not based on the funds' latest prospectuses, KIDs or KIIDs (as appropriate), annual or semi-annual reports or other relevant legal documents (the "Funds' Legal Documents") shall not be acceptable. The KID is also available in the local language of each country where the share class is registered and available on UBP Website: https://www.ubp.com/en/funds.html. The Funds' Legal Documents may be obtained free of charge from Union Bancaire Privée, UBP SA, 96-98 rue du Rhône, P.O. Box 1320, 1211 Geneva 1, Switzerland (UBP), from UBP Asset Management (Europe) S.A., 287-289 route d'Arlon, 1150 Luxembourg, Grand Duchy of Luxembourg, and from Union Bancaire Gestion Institutionnelle (France) SAS, 116 avenue des Champs-Elysées, 75008 Paris, France. The English version of the prospectus of the Fund as well as a summary of investor rights associated with an investment in the Fund are available on www.ubp.com. The fund's management company may decide to terminate or cause to terminate the arrangements marketing of its collective investment undertakings in accordance with Article 93a of Directive 2009/65/EC. The Swiss representative and paying agent of the foreign funds mentioned herein is UBP. The Funds' Legal Documents may be obtained free of charge from UBP, as indicated above.

#### This content is being made available in the following countries:

Switzerland: UBP is authorised and regulated in Switzerland by the Swiss Financial Market Supervisory Authority (FINMA). The head office is Union Bancaire Privée, UBP SA, 96-98 rue du Rhône, P.O. Box 1320, 1211 Geneva 1, Switzerland. ubp@ubp.com | www.ubp.com

United Kingdom: UBP is authorised in the United Kingdom by the Prudential Regulation Authority (PRA) and is subject to regulation by the Financial Conduct Authority (FCA) and limited regulation by the PRA.

France: Sales and distribution are carried out by Union Bancaire Gestion Institutionnelle (France) SAS, a management company licensed by the French Autorité des Marchés Financiers, - licence n° AMF GP98041; 116, av. des Champs Elysées I 75008 Paris, France T +33 1 75 77 80 80 Fax +33 1 44 50 16 19 <a href="https://www.ubpamfrance.com">www.ubpamfrance.com</a>

Luxembourg: through UBP Asset Management (Europe) S.A., a Management Company authorised under Chapter 15 of the Law of 17 December 2010 relating to undertakings for collective investment (the "2010 Law") and an Alternative Investment

and an Alternative Investment

Fund Manager authorised under the Law of 12 July 2013 (the "AIFM Law"), which manages undertakings for collective investment subject to Part I of the 2010 law and other types of funds which qualify as alternative investment funds. 287-289, route d'Arlon P.O. Box 79 1150 Luxembourg T +352 228 007-21.

Hong Kong: UBP Asset Management Asia Limited (CE No. AOB278) is licensed with the Securities and Futures Commission to carry on Type 1 – Dealing in Securities, Type 4 – Advising on Securities and Type 9 – Asset Management regulated activities. The document is intended only for Institutional or Corporate Professional Investor and not for public distribution. The contents of this document have not been reviewed by the Securities and Futures Commission in Hong Kong. Investment involves risks. Past performance is not indicative of future performance. Investors should refer to the fund prospectus for further details, including the product features and risk factors. The document is intended only for Institutional Professional Investor and not for public distribution. The contents of this document and any attachments/links contained in this document are for general information only and are not advice. The information does not take into account your specific investment objectives, financial situation and investment needs and is not designed as a substitute for professional advice. You should seek independent professional advice regarding the suitability of an investment objectives, financial situation and investment needs and is not designed as a substitute for professional advice. You specific investment objectives, financial situation and investment needs and is not designed as a substitute for professional advice. You specific investment objectives, financial situation and investment needs and is not designed as a substitute for professional advice. You specific investment objectives, financial situation and investment needs and is not designed as a substitute for professional advice. You

Singapore: This document is intended only for accredited investors and institutional investors as defined under the Securities and Futures Act (Cap. 289 of Singapore) ("SFA"). Persons other than accredited investors or institutional investors (as defined in the SFA) are not the intended recipients of this document and must not act upon or rely upon any of the information in this document. The financial products or services to which this material relates will only be made available to clients who are accredited investors or institutional investors under the SFA. This document has not been registered as a prospectus with the MAS. Accordingly, this document and any other document or material in connection with the offer or sale, or invitation for subscription or purchase, of this product may not be circulated or distributed, nor may the product be offered or sold, or be made the subject of an invitation for subscription or purchase, whether directly or indirectly, to persons in Singapore other than (i) to institutional investors under Section 274 or 304 of the Securities and Futures Act (Cap. 289) of Singapore (SFAT), (iii) or relevant persons pursuant to Section 275(1) or 305(1), or any person pursuant to Section 275(1) or 305(1), or any person pursuant to Section 275(1) or 305 of the SFA, or (iii) otherwise pursuant to, and in accordance with the conditions of, any other applicable provision of the SFA. This advertisement has not been reviewed by the Monetary Authority of Singapore.

<sup>1</sup> Main share classes mentioned. Other share classes are available. I: Institutional share class. U: RDR compliant share class. C: Capitalisation share class.

<sup>&</sup>lt;sup>2</sup>We remind you that depending on the country, certain share classes may or may not be registered. Please inform yourself about them before any subscription. Subscriptions to shares of the Fund can only be made on the basis of the current Key Information Document (KID) or Key Investor Information Document (KID as appropriate), the full prospectus of the Fund, accompanied by the latest available audited annual report and the latest semi-annual report, if published thereafter and available from the fund's headquarters, the general distributor (Union Bancaire Privée, UBP SA, Geneva), or from the local representative for their country.