NAV · 246 25 USD

Source: UBP; data as at 27.11.2024

# UBAM - Global High Yield Solution

#### Monthly Institutional Factsheet | 27.11.2024

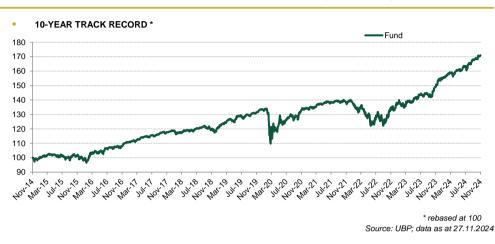
Marketing communication for Professional Investors in Switzerland or Professional Investors as defined by the relevant laws, Fund classification under the Sustainable Financial Disclosure Regulation (SFDR): Article 8

### **PERFORMANCE & KEY METRICS**

PERFORMANCE		
	Fund	
November 2024	1.62%	
YTD	10.49%	
1Y	14.09%	
3Y	24.56%	
5Y	29.97%	
10Y	71.00%	
Since inception*	146.25%	
2023	15.64%	
2022	-4.38%	
2021	4.06%	
*Inception date : 03.12.2010	)	

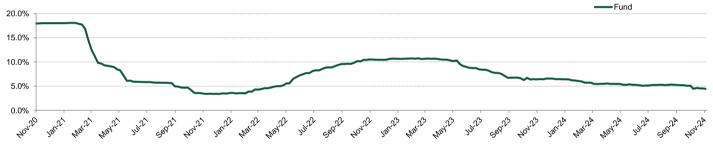
IC-Share class (LU0569863243, UBGICUS LX), net of fees

The fund is actively managed. Past performance is not a guide to current or future results. See the disclaimer at the end of this document



ISIN : LU0569863243 (IC - Share USD)

#### 1 YEAR-ROLLING VOLATILITY



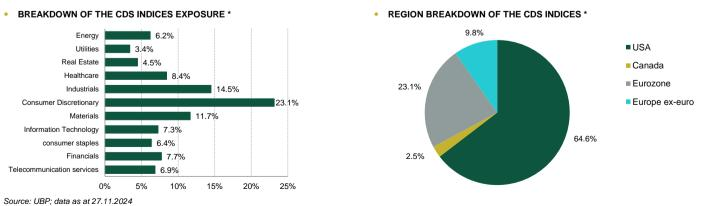
#### **KEY METRICS**

	Fund		Fund
Modified duration, in years	1.4	Average rating (bond portfolio)	AAA
Yield, in %*	8.6	Average rating (CDS index)	BB-
High yield exposure, in %	100.1	Time to maturity (bond portfolio), in years	1.4
US HY exposure, in %	66.8	Time to maturity (CDS index), in years	5.1
Euro HY exposure, in %	33.3	Number of holdings (bond portfolio)	45
Credit spread, in bps	299	Top 10 holdings (bond portfolio), %	33.7
Size, in M USD	5,769.7	Number of HY constituents (CDS index)	175
Volatility (260 days), in %	4.1	Average coupon, in %	5.7

Source: Bloomberg Finance L.P., UBP; data as at 27.11.2024

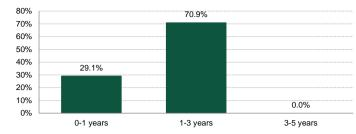
The CDS exposure neutral point: 100% high yield spread exposure with 67% US high yield CDS Index and 33% European high yield CDS Index.

#### PORTFOLIO BREAKDOWN



\*The CDS exposure neutral point: 100% high yield spread exposure with 67% US high yield CDS Index and 33% European high yield CDS Index.

#### MATURITY BREAKDOWN OF THE BOND PORTFOLIO



Source: UBP; data as at 27.11.2024

### TOP 10 HOLDINGS OF THE BOND PORTFOLIO\*

Name	Weight	Coupon	Currency	Maturity
UNITED STATES TREASURY	4.0%	0.25%	USD	31/05/2025
UNITED STATES TREASURY	3.7%	0.50%	USD	30/04/2027
UNITED STATES TREASURY	3.6%	0.38%	USD	31/07/2027
UNITED STATES TREASURY	3.5%	0.63%	USD	31/03/2027
UNITED STATES TREASURY	3.4%	0.38%	USD	30/04/2025
UNITED STATES TREASURY	3.4%	0.50%	USD	31/08/2027
UNITED STATES TREASURY	3.2%	0.25%	USD	30/06/2025
UNITED STATES TREASURY	3.1%	1.50%	USD	31/01/2027
UNITED STATES TREASURY	2.9%	0.25%	USD	30/09/2025
UNITED STATES TREASURY	2.9%	0.75%	USD	31/03/2026

Total

33.7%

\*Only bonds, not including High Yield CDS indices

Source: UBP; data as at 27.11.2024

### **PERFORMANCE CONTRIBUTION\***

Period	Total return before fees	Credit: carry	Credit: spread	Total credit**	Interest rate	Active management
MTD	166	34	104	138	22	6
YTD	1102	417	244	661	420	21

Source: UBP; data as at 27.11.2024

\*in bps

\*\* Total credit= credit: carry+ credit: spread

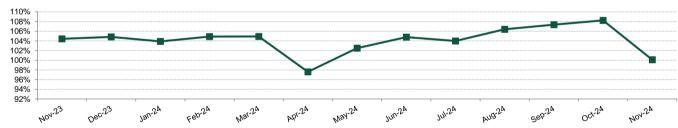
Past performance is not a guide to current or future results. See the disclaimer at the end of this document.

#### HISTORICAL ANALYSIS

PORTFOLIO DATA							
	Nov-24	Oct-24	Sep-24	Aug-24	Jul-24	Jun-24	May-24
Yield	8.6%	9.4%	9.1%	8.9%	9.1%	9.6%	9.5%
Modified Duration	14	0.6	0.5	0.5	04	04	04

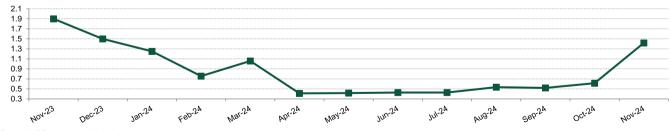
## CREDIT EXPOSURE

- - - -



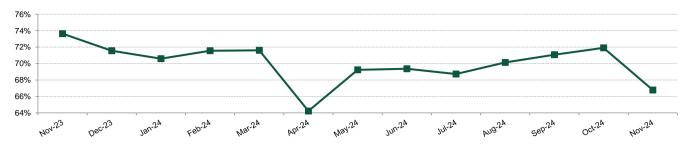
Source: UBP; data as at 27.11.2024





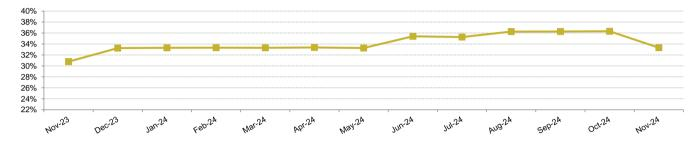
Source: UBP; data as at 27.11.2024

#### US HIGH YIELD EXPOSURE



Source: UBP; data as at 27.11.2024

#### EUROPE HIGH YIELD EXPOSURE



Source: UBP; data as at 27.11.2024

### **ESG SECTION**

	Fund	
ESG Quality Score	6.2	
Environmental	6.1	
Social	7.2	
Governance	6.7	
ESG Rating	Α	

Source: @2024 MSCI ESG Research LLC – Reproduced by permission; data as at 27.11.2024 ESG Quality Score /10

	Fund	
Weight Average Carbon Intensity*	2.3	
Weighted Average Carbon Intensity Coverage	8.9%	
Weight Average GHG Intensity**	236.3	
Weighted Average GHG Intensity Coverage	82.6%	

Source: @2024 MSCI ESG Research LLC – Reproduced by permission; data as at 27.11.2024 \*(tons CO2e/\$M Sales) - Corporate issuers \*\*(tons CO2e/\$M GDP) - Sovereign issuers

(IONS COZE/\$W GDF) - Sovereign issuers

Source: @2024 MSCI ESG Research LLC – Reproduced by permission; data as at 27.11.2024

Although UBP SA's information providers, including without limitation, MSCI ESG Research LLC and its affiliates (the "ESG Parties"), obtain information from sources they consider reliable, none of the ESG Parties warrants or guarantees the originality, accuracy and/or completeness of any data herein. None of the ESG Parties makes any express or implied warranties of any kind, and the ESG Parties hereby expressly disclaim all warranties of merchantability and fitness for a particular purpose, with respect to any data herein. None of the ESG Parties herein. None of the ESG Parties herein. None of the ESG Parties herein all warranties of merchantability and fitness for a particular purpose, with respect to any data herein. None of the ESG Parties have any liability for any errors or omissions in connection with any data herein. Further, without limiting any of the foregoing, in no event shall any of the ESG Parties have any liability for any direct, indirect, special, punitive, consequential or any other damages (including lost profits) even if notified of the possibility of such damages.

#### APPENDIX

#### ESG Rating

The ESG Rating is derived from ESG Quality Score. The score is mapped to a seven-letter scale: best (AAA) to worst (CCC). The ESG Quality Score is mapped to a Letter Rating as follows: [8.6,10] -> AA; [7.1, 8.6] -> AA; [5.7, 7.1] -> A; [4.3, 5.7] -> BBB; [2.9, 4.3] -> BB; [1.4, 2.9] -> B, [0; 1.4] -> CCC.

### • ESG Quality Score

The ESG Quality Score represents either the ESG Ratings Final Industry-Adjusted Score or Government Adjusted ESG Score of the issuer. ESG Ratings indicate how well an issuer manages its most material ESG risks relative to sector peers. Government Ratings indicates overall environmental, social, and governance (ESG) performance of a region. While the three underlying scores (Environmental, Social, Governance) are absolute scores, the ESG Quality Score is relative to industry/regional peers and thus cannot be easily deducted from the three underlying scores.

#### • Environmental Score

The ESG Environmental Score represents either the Intangible Value Assessment (IVA) Environmental Pillar Score or Government Rating Environmental Pillar Score of the issuer. The score indicates how well an issuer manages its environmental issues. Score ranges from 0-10. The Environmental Pillar Score represents the weighted average of all Key Issues that fall under the Environment Pillar.

#### • Social Score

The ESG Social Score represents either the Intangible Value Assessment (IVA) Social Pillar Score or Government Rating Social Pillar Score of the issuer. The score indicates how well an issuer manages its social issues. Score ranges from 0-10. The Social Pillar Score represents the weighted average of all Key Issues that fall under the Social Pillar.

#### Governance Score

The ESG Governance Score represents either the Intangible Value Assessment (IVA) Governance Pillar Score or Government Rating Governance Pillar Score of the issuer. The score indicates how well an issuer manages its governance issues. Score ranges from 0-10. The Governance Pillar Score represents the weighted average of all Key Issues that fall under the Governance Pillar.

### GENERAL INFORMATION

Name	UBAM - Global High Yield Solution	Applicable Management fee <sup>1</sup>	AC USD: 0.40% IC USD: 0.25% UC USD: 0.25%
Legal form	Sub-fund of UBAM, Luxembourg Domiciled SICAV, UCITS	Registered Countries <sup>2</sup>	AT, CH, DE, DK, ES, FI, FR, IS, IT, LU, NL, NO, SE, UK, AE, CL, KR, SG
Base Currency	USD	ISIN	AC USD: LU0569862351 IC USD: LU0569863243 UC USD: LU0862302089
Currency Hedged Share Classes	AUD, CHF, CNH, EUR, GBP, HKD, ILS, NOK, SEK, SGD	Bloomberg Ticker	AC USD: UBGACUS LX IC USD: UBGICUS LX
Cut-off time	13:00 (LU time)	Investment Manager	Union Bancaire Privée, UBP SA
Inception date	03/12/2010	Depositary Bank	BNP Paribas S.A. Luxembourg Branch
Minimum Investment	None	Administrator	CACEIS Bank, Luxembourg Branch
Liquidity	Daily		

1 Main share classes mentioned. Other share classes are available. I: Institutional share class. U: RDR compliant share class. C: Capitalisation share class.

<sup>2</sup> We remind you that depending on the country, certain share classes may or may not be registered. Please inform yourself about them before any subscription. Subscriptions to shares of the Fund can only be made on the basis of the current Key Information Document (KID) or Key Investor Information Document (KIID as appropriate), the full prospectus of the Fund, accompanied by the latest available audited annual report and the latest semi-annual report, if published thereafter and available from the fund's headquarters, the general distributor (Union Bancaire Privée, UBP SA, Geneva), or from the local representative for their country.

#### DISCLAIMER

This is a marketing document and is intended for informational and/or marketing purposes only. It is intended to be used only by the person(s) to whom it was delivered. It may not be reproduced (in whole or in part) or delivered, giv any other way made accessible, to any other person without the prior written approval of Union Bancaire Privée, UBP SA or any entity of the UBP Group (UBP). In particular, this document does not constitute an offer or solicitation to any Jersey. This document reflects the opinion of UBP as of the date of issue. This document is for distribution only to persons who are Professional Clients in Switzerland or Professional Clients or an equivalent category of investor in any other juris defined by the relevant laws (all such persons together being referred to as "Relevant Persons").

This document is directed only at Relevant Persons updente being retine to to as Relevant Persons ). This document is directed only at Relevant Persons and must not be acted on or relied on by persons who are not Relevant Persons. It is not intended for distribution, publication, or use, in whole or in part, in any jurisdiction where such distribution, publication, or use would be unlawful, or is it directed at any person or entity at which it would be unlawful to direct such a document. In particular, this document may not be distributed in the United States of America. This document has not been produced by UBP's financial analysis. Reas onable efforts have been made to ensure that the content of this document is assed on information and data obtained from reliable sources. However, UBP has not verified the information from third sources in this document is based on informatine ter sucray or completeness. UBP makes no representations, provides no warranty, and gives no undertaking, express or implied, regarding any of the information, projections or opinions contained herein, nor does it accept any liability whatsoever for any errors, omissi ons, or missiatements. The information from third sources is not up be at risk and investors may not get back some or all of their original capital. Any performance data included in this document are "forward-looking statements" for varial investor may be at risk and investors may be at disk and investors may not get back some or all of their original capital. Any performance data included in this document are "forward-looking statements". Nor dynamics, financial conditions and prospects or diverses or diverses or diverses on a series of uncernation gate terms. All statements of the than statements of this document are "forward-looking statements". Forward-looking statements or on sucreases of an investorm may the statements of this document are "forward-looking statements" on or guarante france and prospectos and prospectos of an investorm may and prospects of an invest

Each investor must make their own independent decision regarding any securities or financial instruments mentioned herein and should independently determine the merits or suitability of any investment. Investors are invited to carefully read the product features, risk warnings and the regulations set out in the prospectus or other legal documents and are advised to seek professional coursel from their financial, legal and tax advisors. In addition, the tax treatment of any investment in the fund(s) mentioned herein depends on each individual investor's circumstances antennet of any investment, a fund depends on the investor's individual circumstances and may be subject to change in the future. This document should not be deemed an offer or a solicitation to buy, subscribe to, or sell any currency, funds, products, or financial instruments, to make any investment, or to participate in any particular trading strategy in any jurisdiction where such an offer or solicitation would not be authorised, or to any person to whom it would be unlawful to make such an offer or solicitation. Telephone calls to the telephone number stated in this document may be recorded. UBP will assume that callers to this number consent to this recording.

Pursuant to Regulation (EU) 2019/2088 of the European Parliament and of the Council of 27 November 2019 on sustainability-related disclosures in the financial services sector (the "Disclosures Regulation" or "SFDR"), funds are required to make certain disclosures. Funds falling under the scope of Article 6 of the SFDR are those which have been deemed not to pursue an investment approach that explicitly promotes environmental or social characteristics or aims at sustainabile investment. The investments underlying such financial products do not take into account the EU criteria for environmentally sustainabile conomic activities. Notwithstanding this classification, the Investment Managers may take account of certain sustainability risks as further described in the fund's prospectus. Funds falling under the scope of Article 8 or 9 of the SFDR are those subject to sustainability risks within the meaning of the SFDR. The sustainability risks are principal Adverse Impacts (All lunds apply the UBP Responsible Investment policy, which is available on https://www.ubp.com/en/asset-management/responsible/investments. UBP relies on information and data collected from third-party ESG data providers (the "ESG Parties"). Although UBP applies a proven process for selecting such ESG Parties, this data may prove to be incorrect or incomplete. UBP's processes and proprietary ESG methodology may not necessarily appropriately capture ESG risks. Indeed, to date, data related to sustainability risks or PAIs are either not available or not yet systematically and fully disclosed by issuers, may be incomplete and may follow various a differing methodologies. Most of the information on ESG factors is based on historical data that may not reflect the future ESG performance or risks of the investments. d in

Although the ESG Parties obtain information from sources they consider reliable, none of the ESG Parties warrants or guarantees the originality, accuracy and/or completeness of any data herein. None of the ESG Parties makes any express or implied warranties of any kind, and the ESG Parties shereby expressly disclaim all warranties of merchantability and fitness for a particular purpose, with respect to any data herein. None of the ESG Parties shall have any liability for any errors or omissions i n connection with any data herein. Further, without limiting any of the Isrogonia, in one event shall any of the ESG Parties contest on with any data herein. Further, without limiting any of the Isrogonia, in one event shall any of the Isrogonia to any liability for any direct, including cost profiles event in notified of the possibility of such damages

Any subscriptions to funds not based on the funds' latest prospectuses, Pre-Contractual Template (PCT) (when applicable), KIDs or KIIDs (as appropriate), annual or semi-annual reports or other relevant legal documents (the "Funds' Legal Documents") shall not be acceptable. The KIDs are also available on UBP's website, <u>https://www.ubp.com/en/asset/management/funds</u> in the local language of each country where the share class is registered. The Funds' Legal Documents may be obtained free of charge from UBP's website, <u>https://www.ubp.com/en/asset/management/funds</u> in the local language of each country where the share class is registered. The Funds' Legal Documents may be obtained free of charge from UBP's website, <u>https://www.ubp.com/en/asset/management/funds</u> is not local language of each country where the share class is registered. The Funds' Legal Documents may be obtained free of charge from UBP's website, <u>https://www.ubp.com/en/asset/management</u> (Europe/S.A., 287-280 route d/Arlon, 1150 Luxembourg, Grand Dourdy of Luxembourg, and from Union Bancaire Gestion Institutionnelle (France) SAS, 116 avenue des Champs-Elysées, 75008 Paris, France. The English wersion of fund prospectuses as well as a summary of investor rights associated with an investment in a fund are available on<u>www.ubp.com</u>. The fund's management (curope) decide to teminate or cause to terminate the arrangements made for the marketime in udertakings in accordance with Article 93a of Directive 2009/65/EC. The Swiss representative and paying agent of the foreign funds mentioned herein is UBP. The Funds' Legal Documents may be obtained free of charge from UBP, as indicated above.

This content is being made available in the following countries: Switzerland: UBP is authorised and regulated in Switzerland by the Swiss Financial Market Supervisory Authority (FINMA). The head office is Union Bancaire Privée, UBP SA, 96-98 rue du Rhône, P.O. Box 1320, 1211 Geneva 1, Switzerland.ubp@ubp.com |

Switzerland: UBP is authorised and regulated in Switzerland by the Swiss Financial Market Supervisory Authority (FINMA). The head office is Union Bancaire Privée, UBP SA, 96-98 rue du Rhône, P.O. Box 1320, 1211 Geneva 1, Switzerland, <u>ubp @lubp.com</u> | Winted Kingdom: UBP is authorised in the United Kingdom by the Prudential Regulation Authority (PRA) and is subject to regulation by the Financial Conduct Authority (FCA) and limited regulation by the PRA. France: Takes and distribution are carried out by Union Bancaire Gestion Institutionnalle (France) SAS, a management company licensed by the French Autorité des Marchés Financiers, licence n° AMF GP98041. 116, av. des Champs Elysées I 75008 Paris, France: Takes and Sattybuice (Europe) EAs, a Management Manager authorised under the Law of 12 July 2013 (the 'AFAI Law'), which manages undertakings for collective investment type 1 – Dealing in Securities, Type 4 – Advising on Securities and Type 9 – Asset Management Asia Manager authorised under the Law of 12 July 2013 (the 'AFAI Law'), which manages undertakings for collective investment subject to Part 1 of the 2010 law and other types of funds which quality as alternative investment funds Manager authorised by the SPC. The contents of this document and any attachmentatifixes contained in later for general information only and are not advice. The document has intended only for Institutional, Corporate or Individual Professional advice. You should seek independent professional advice regarding the suitability of an investment product, taking into account your specific investment objectives, financial situation and investment needs and is not designed as a substitute to professional advice. You should seek independent professional advice regarding the suitability of an investment product, taking into account your specific investment objectives, financial situation and investment needs and is not designed as a substitute to professional advice. You should seek independent professional advice regarding the su