Monthly Institutional Factsheet



UBAM - Swiss Equity



Monthly Institutional Factsheet | 31.10.2024

Marketing Communication for Professional Investors in Switzerland or Professional Investors as defined by the relevant laws, Fund classification under the Sustainable Financial Disclosure Regulation (SFDR): Article 8

PERFORMANCE & KEY METRICS

PERFORMANCE Index ² Fund 1 October 2024 -3.43% -3.27% YTD 10.28% 7.83% 21 66% 15 39% -12.60% 0.63% 21.74% 27.35% 81.88% 80.76% Since inception* 163.81% 175.73% 2023 6.15% 6.09% 2022 -27.79% -16.48%

1Y

3Y

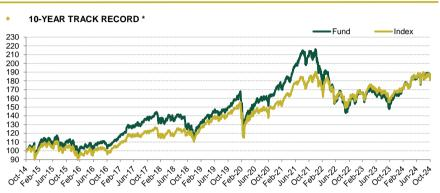
5Y

10Y

2021

The fund is actively managed. Past performance is not a guide to current or future results. See the disclaimer at the end of this

ISIN: LU0132668087 (IC - Share CHF) NAV: 469.08 CHF



rebased at 100

1 YEAR-ROLLING VOLATILITY



KEY METRICS**

	Fund ¹	Index ²		Fund ¹	Index ²
Annualised Volatility %	17.20	15.35	Sharpe Ratio	0.27	0.37
Annualised Tracking Error %	5.19	-	Information Ratio	-0.19	-
Beta	1.07	-	Jensen's Alpha %	-1.39	-
Max Drawdown %	-32.82	-23.79	Active Share	39.33	-
Drawdown begins at	30.12.2021	14.02.2020	Dividend Yield %	2.49	-
Period to recover (number of weeks)	≥ 109	43	AUM (CHF Mn)	1735.27	-

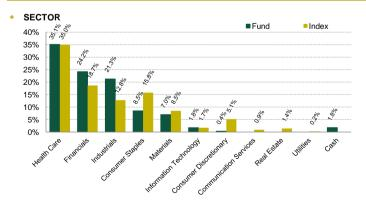
^{**}Statistics computed over the last 5 years except Active share, Dividend Yield and AUM which are based on the current portfolio holdings

23.38%

27.08%

Source: UBP; data as at 31.10.2024

PORTFOLIO BREAKDOWNS



Source: UBP; data as at 31.10.2024

The index is the Swiss Performance Index, provided for information purposes only. The investment objective does not aim to replicate the index.

¹ Based on UBAM - Swiss Equity IC-Share net of fees, CHF, ISIN: LU0132668087

² The index is the Swiss Performance Index, provided for information purposes only. The investment objective does not aim to replicate the index.

TOP 10 HOLDINGS

	Portfolio Weight	Index Weight		
Name	(end)	(end)	Country	Sector
NOVARTIS NOM	7.33%	12.34%	Switzerland	Health Care
ABB LTD -NOM	6.94%	4.92%	Switzerland	Industrials
ROCHE HLDG AG	6.61%	12.11%	Switzerland	Health Care
NESTLE N	6.26%	13.75%	Switzerland	Consumer Staples
UBS GROUP N	6.08%	5.52%	Switzerland	Financials
ZURICH INSUR GRP N	5.17%	4.81%	Switzerland	Financials
ALCON N	4.51%	2.56%	Switzerland	Health Care
LONZA GROUP AG	3.61%	2.48%	Switzerland	Health Care
SIKA RG	3.33%	2.48%	Switzerland	Materials
SWISS LIFE HDG-NOM	3.24%	1.30%	Switzerland	Financials
Total	53.1%	62.3%		

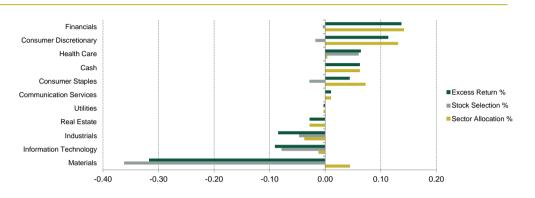
Source: UBP; data as at 31.10.2024

The index is the Swiss Performance Index, provided for information purposes only. The investment objective does not aim to replicate the index.

PERFORMANCE ATTRIBUTION

SECTOR PERFORMANCE ATTRIBUTION

Period	30/09/2024 - 31/10/2024
Net Return %	-3.43
Index Return %	-3.27
Excess Return %	-0.17
Allocation %	0.39
Selection %	-0.48
Currency %	0.00
Residual %	0.01
Others %	-0.08



Source: UBP; data as at 31.10.2024

Past performance is not a guide to current or future results. See the disclaimer at the end of this document.

TOP CONTRIBUTORS / DETRACTORS

MAIN RELATIVE CONTRIBUTORS

	Portfolio	Index	Portfolio	Portfolio	Excess Return		
Name	Weight (avg)	Weight (avg)	Return	Contribution	Contribution	Country	Sector
ACCELLERON IND RG	3.02%	0.27%	5.57%	0.16%	0.23%	-	Industrials
SANDOZ GROUP RG	2.62%	1.00%	11.57%	0.28%	0.23%	-	Health Care
CIE FIN RICHEMONT N		4.36%			0.14%	-	Consumer Discretionary
MASTERCARD-A	1.22%		3.80%	0.04%	0.08%	-	Financials
VZ HOLDING RG	1.29%	0.13%	2.95%	0.03%	0.07%	-	Financials

MAIN RELATIVE DETRACTORS

	Portfolio	Index	Portfolio	Portfolio	Excess Return		
Name	Weight (avg)	Weight (avg)	Return	Contribution	Contribution	Country	Sector
HOLCIM N		2.83%			-0.18%	-	Materials
VAT GROUP N	1.45%	0.66%	-16.30%	-0.26%	-0.13%	-	Industrials
ROCHE HLDG AG	6.49%	11.84%	-1.00%	-0.07%	-0.12%	-	Health Care
SIKA RG	3.45%	2.58%	-14.14%	-0.52%	-0.10%	-	Materials
INFICON HLDG NOM.	0.81%	0.12%	-15.12%	-0.13%	-0.09%	-	Information Technology

Source: UBP; data as at 31.10.2024

The index is the Swiss Performance Index, provided for information purposes only. The investment objective does not aim to replicate the index.

Past performance is not a guide to current or future results. See the disclaimer at the end of this document.

HISTORICAL ANALYSIS

PORTFOLIO DAT	. Δ

	Oct-24	Sep-24	Aug-24	Jul-24	Jun-24	May-24	Apr-24
Top 10 holdings weight	53.1%	52.6%	54.4%	54.0%	55.1%	54.4%	54.0%
Number of holdings	54	55	55	56	56	56	56
Tracking Error (1 year)	4.1%	4.2%	4.0%	4.1%	4.1%	4.2%	4.0%
Beta (1 year)	1.00	1.03	1.05	1.04	1.03	1.07	1.10
Large Caps (> CHF 10 billion)	74.4%	74.2%	74.5%	73.7%	74.1%	73.8%	73.4%
Mid Caps (CHF 2-10 billion)	20.6%	21.8%	21.6%	22.2%	21.1%	21.6%	21.4%
Small Caps (< CHF 2 billion)	5.0%	4.0%	4.0%	4.1%	4.9%	4.6%	5.2%

• BETA AND TRACKING ERROR - TRAILING 52 WEEKS



Source: UBP; data as at 31.10.2024

ESG SECTION

	Fund	Index
ESG Quality Score	8.0	7.8
Environmental	6.4	6.2
Social	5.3	5.2
Governance	6.7	6.5
ESG Rating	AA	AA

Sources: UBP and MSCI ESG Research LLC – Reproduced by permission; data as at 31.10.2024 ESG Quality Score /10

	Fund	Index
Weight Average Carbon Intensity	20.3	91.7

Source: @2024 MSCI ESG Research LLC - Reproduced by permission; data as at 31.10.2024

Although UBP SA's information providers, including without limitation, MSCI ESG Research LLC and its affiliates (the "ESG Parties"), obtain information from sources they consider reliable, none of the ESG Parties warrants or guarantees the originality, accuracy and/or completeness of any data herein. None of the ESG Parties makes any express or implied warranties of any kind, and the ESG Parties hereby expressly disclaim all warranties of merchantability and fitness for a particular purpose, with respect to any data herein. None of the ESG Parties shall have any liability for any errors or omissions in connection with any data herein. Further, without limiting any of the foregoing, in no event shall any of the ESG Parties have any liability for any direct, indirect, special, punitive, consequential or any other damages (including lost profits) even if notified of the possibility of such damages.

APPENDIX

ESG Rating

The ESG Rating is derived from ESG Quality Score. The score is mapped to a seven-letter scale: best (AAA) to worst (CCC). The ESG Quality Score is mapped to a Letter Rating as follows: [8.6,10] -> AAA; [7.1, 8.6] -> AAA; [5.7, 7.1] -> A; [4.3, 5.7] -> BBB; [2.9, 4.3] -> BB; [1.4, 2.9] -> B, [0; 1.4] -> CCC.

ESG Quality Score

The ESG Quality Score represents either the ESG Ratings Final Industry-Adjusted Score or Government Adjusted ESG Score of the issuer. ESG Ratings indicate how well an issuer manages its most material ESG risks relative to sector peers. Government Ratings indicates overall environmental, social, and governance (ESG) performance of a region. While the three underlying scores (Environmental, Social, Governance) are absolute scores, the ESG Quality Score is relative to industry/regional peers and thus cannot be easily deducted from the three underlying scores.

Environmental Score

The ESG Environmental Score represents either the Intangible Value Assessment (IVA) Environmental Pillar Score or Government Rating Environmental Pillar Score of the issuer. The score indicates how well an issuer manages its environmental issues. Score ranges from 0-10. The Environmental Pillar Score represents the weighted average of all Key Issues that fall under the Environment Pillar.

Social Score

The ESG Social Score represents either the Intangible Value Assessment (IVA) Social Pillar Score or Government Rating Social Pillar Score of the issuer. The score indicates how well an issuer manages its social issues. Score ranges from 0-10. The Social Pillar Score represents the weighted average of all Key Issues that fall under the Social Pillar.

Governance Score

The ESG Governance Score represents either the Intangible Value Assessment (IVA) Governance Pillar Score or Government Rating Governance Pillar Score of the issuer. The score indicates how well an issuer manages its governance issues. Score ranges from 0-10. The Governance Pillar Score represents the weighted average of all Key Issues that fall under the Governance Pillar.

Applicable Management AC CHF: 1.00% **UBAM - Swiss Equity** IPC CHF: 0.45% Name

IC CHF: 0.65% UC CHF: 0.65%

Sub-fund of UBAM, Luxembourg Domiciled SICAV, Performance fee 15% above SPI Legal form

UCITS (applicable only to P-shares)

Base Currency CHE AT, CH, DE, ES, FI, FR, IT, LU, NL, NO, SE, UK, SG, Registered Countries²

Currency Hedged Share Classes CHF, AUD, EUR, USD, GBP, SEK ISIN AC CHF: LU0073503921 IPC CHF: LU1861475538

IC CHF: LU0132668087 UC CHF: LU0862308441

AC CHF: UBSSWEQ LX Cut-off time 13:00 (LU time) **Bloomberg Ticker**

IC CHF: UBSSWIC LX

30/06/2006* Union Bancaire Privée, UBP SA Inception date Investment Manager

None BNP Paribas S.A. Luxembourg Branch Minimum Investment Depositary Bank

Liquidity Daily **Administrator** CACEIS Bank, Luxembourg Branch

1 Main share classes mentioned. Other share classes are available. I: Institutional share class. U: RDR compliant share class. C: Capitalisation share class. P: Performance-fee share class.

DISCLAIMER

This is a marketing document and is intended for informational and/or marketing purposes only. It is intended to be used only by the person(s) to whom it was delivered. It may not be reproduced (in whole or in part) or delivered, given, sent, or in any other way made accessible, to any other person without the prior written approval of Union Bancaire Privée, UBP SA or any entity of the UBP Group (UBP). In particular, this document does not constitute an offer or solicitation to any person in Jersey. This document reflects the opinion of UBP as of the date of issue. This document is for distribution only to persons who are Professional Clients in Switzerland or Professional Clients or an equivalent category of investor in any other jurisdiction as defined by the relevant laws (all such persons together being referred to as "Relevant Persons").

This document is directed only at Relevant Persons and must not be acted on or relied on by persons who are not Relevant Persons. It is not intended for distribution, publication, or use, in whole or in part, in any jurisdiction where such distribution, publication, or use would be unlawful, nor is it directed at any person or entity at which it would be unlawful to direct such a document. In particular, this document may not be distribution in the United States of America and/or to US persons (including US citizens residing outside the United States of America and/or to US persons (including US citizens residing outside the United States of America and/or to US persons (including US citizens residing outside the United States of America and/or to US persons (including US citizens residing outside the United States of America and/or to US persons (including US citizens residing outside the United States of America and/or to US persons (including US citizens residing outside the United States of America and/or to US persons (including US citizens residing outside the United States of America and/or to US persons (including US citizens residing outside the United States of

back some or all of their original capital. Any performance data included in this document does not take into account fees, commissions, and expenses charged on issuance and redemption of securities, nor any taxes that may be levied. Changes in exchange rates may cause increases or decreases in investors' returns. All statements other than statements of historical fact in this document are "forward-looking statements". Forward-looking statements on original capital conditions and prospects of an investors' returns are investors included in this document on the prospects of an investormal time that may differ materially from those expressed or implied by the forward-looking statements in this document as the projected or largeted returns are inherently subject to significant economic, market and conditions and prospects of an investormal project performance. UBP also discialms any obligation to update forward-looking statements, as a result of new information, future eversely affect performance. UBP also discialms any obligation to update forward-looking statements in this document as the projected or largeted returns are inherently subject to significant economic, market and advice or recommendation to purchase or sell any security or funds. It does not replace a prospectus or any other legal documents, which can be obtained free of charge from the registered office of a fund or from UBP. The opinions herein do not take into account individual investors in individual investors are invited to carefully read the product leatures, risk warnings and the regulations set out in the prospectus or other legal documents, which can be advised to seek professional counsel from their financial, legal and tax advisors. In addition, the tax treatment of any investment in the fund(s) mentioned herein depends on each individual investor's circumstances. Object to the result of the prospectus of the regulation of the secondary of the result of the proposal counters of the proposal counters of the proposal counters of the result

This content is being made available in the following countries:

Switzerland: UBP is authorised and regulated in Switzerland by the Swiss Financial Market Supervisory Authority (FINMA). The head office is Union Bancaire Privée, UBP SA, 96-98 rue du Rhône, P.O. Box 1320, 1211 Geneva 1, Switzerla ubp@ubp.com | www.ubp.com

d Kingdom: UBP is authorised in the United Kingdom by the Prudential Regulation Authority (PRA) and is subject to regulation by the Financial Conduct Authority (FCA) and limited regulation by the PRA

France: Sales and distribution are carried out by Union Bancaire Gestion Institutionnelle (France) SAS, a management company licensed by the French Autorité des Marchés Financiers, licence n° AMF GP98041. 116, av. des Champs Elysées I 75008 Paris, France I T +33 1 75 77 80 80 I Fax +33 1 44 50 16 19 www.ubpamfrance.com

Luxembourg: through UBP Asset Management (Europe) S.A., a Management Company authorised under Chapter 15 of the Law of 17 December 2010 relating to undertakings for collective investment (the "2010 Law") and an Alternative Investment Nanager authorised under the Law of 12 July 2013 (the "AIPM Law"), which manages underdiskings for collective investment subject to Part I of the 2010 law and other types of funds which qualify as alternative investment funds. 287-289, rough 247-267. Box 79 1150 Luxembourg T +352 228 007-1 F +352 228 007-1 F +352 221.

Hong Kong: UBP Asset Management Asia Limited ("UBP AM Asia") is licensed with the Securities and Futures Commission (CE No.: AOB278) to carry out Type 1 – Dealing in Securities, Type 4 – Advising on Securities and Type 9 – Asset Management regulated activities. The document is intended only for Institutional, Corporate or Individual Professional Investors and not for public distribution. The contents of this document have not been reviewed by the Sec. The contents of this document and any attachments/links contained in it are for general information only and are not advice. The information does not take into account your specific investment objectives, financial situation and investment needs and is not designed as a substitute for professional advice. Professional advice regarding the suitability of an investment product, taking into account your specific investment objectives, financial situation and investment needs and is not designed as a substitute for professional advice regarding the suitability of an investment product, taking into account your specific investment objectives, financial situation and investment needs and is not designed as a substitute for professional advice regarding the suitability of an investment product, taking into account your specific investment objectives, financial situation and investment needs and is not designed as a substitute for professional advice regarding the suitability of an investment product, taking into account your specific investment objectives, financial situation and investment needs and is not designed as a substitute for professional advice regarding the suitability of an investment product, taking into account your specific investment objectives, financial situation and investment needs and is not approach to the professional professional advice regarding the suitability of an investment objectives of the professional professio

Singapore: This document is intended only for (a) accredited investors as defined under section 4A(1)(a) of the Securities and Futures A ct 2001 of Singapore ("SFA") read with regulation 2 of the Securities and Futures (Classes of Investors) Regulations 2018, and (b) institutional investors as defined under section 4A(1)(c) of the SFA read with regulation 3 of the Securities and Futures (Classes of Investors) Regulations 2018 and the Securities and Futures (Prescribed Specific Classes of Investors) Regulations 2018 and the Securities and Futures (Prescribed Specific Classes of Investors) Regulations 2018 and the Securities and Futures (Prescribed Specific Classes of Investors) Regulations 2018 may be satisfied, only persons who have expressly consented (or are deemed to have consented) to being treated as accredited investors can be considered to be accredited investors. Persons other than accredited investors in such that the SFA must not act upon or rely upon any of the information in this document. This document than one or person purposes, whether directly or indirectly, to persons in Singapore other than (i) to institutional investors under or purchase, whether directly or indirectly, to person in Singapore other than (i) to institutional investors under Section 274 or 304 of the SFA, (iii) to relevant persons pursuant to Section 275(1) or 305(2) of the SFA, and in accordance with the conditions of purchase, of the SFA, or (iii) otherwise pursuant to, and in accordance with the conditions of, any other applicable provision of the SFA. Any dealings with accredited investors and institutional investors in Singapore by MAS.

By accepting the SFA, and any other material in relation to this product, the recipient represents and awarants his/hers/its eligibility to receive such document under the restrictions set forth above and agrees to be bound by the restrictions accordingly.

Jersey: Union Bancaire Privée, UBP SA, Jersey Branch is regulated by the Jersey Financial Services Commission for the conduct of bank ing, funds and investment business. Union Bancaire Privée, UBP SA, Jersey Branch is a branch of Union Bancaire Privée, UBP SA, whose registered offices are at Rue du Rhône 96-98, P.O. Box 1320, 1211 Geneva 1, Switzerland, with its principal place of business in Jersey at 3rd Floor, Lime Grove House, St Helier, Jersey, JE1 2ST

Any subscriptions to funds not based on the funds' latest prospectuses, Pre-Contractual Template (PCT) (when applicable), KIDs or KIIDs (as appropriate), annual or semi-annual reports or other relevant legal documents (the "Funds' Legal Documents") Any substitution in the Construction of the Tunds Legal and Experience of the Tunds Legal and Legal Construction of the Constr

fund prospectuses as well as a summary of investor rights associated with an investment in a fund are available on www.ubp.com. The fund's management company may decide to terminate or cause to terminate the arrangements made for the marketing of its collective investment undertakings in accordance with Article 93a of Directive 2009/65/EC. The Swiss representative and paying agent of the foreign funds mentioned herein is UBP.The Funds' Legal Documents may be obtained free of charge from UBP, as indicated above.

² We remind you that depending on the country, certain share classes may or may not be registered. Please inform yourself about them before any subscription. Subscriptions to shares of the Fund can only be made on the basis of the current Key Information Document (KID) or Key Investor Information Document (KID as appropriate), the full prospectus of the Fund, accompanied by the latest available audited annual report and the latest semi-annual report, if published thereafter and available from the fund's headquarters, the general distributor (Union Bancaire Privée, UBP SA, Geneva), or from the local representative for their country.

^{*} Inception date corresponds to when Martin Moller arrived in the team.