

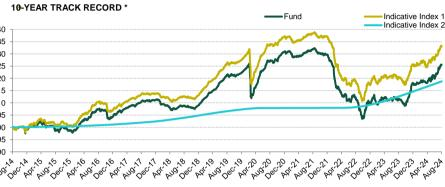
UBAM - EM Responsible Income Opportunities

Monthly Institutional Factsheet | 30.08.2024

Marketing Communication for Professional Investors in Switzerland or Professional Investors as defined by the relevant laws. Fund classification under the Sustainable Financial Disclosure Regulation (SFDR): Article 8

PERFORMANCE & KEY METRICS

PERFORMANCE			
		Indicative	Indicative
	Fund ¹	Index 1 ²	Index 2 ³
August 2024	2.20%	2.08%	0.44%
YTD	6.25%	5.77%	3.66%
1Y	12.37%	10.24%	5.48%
3Y	-4.92%	-3.88%	10.05%
5Y	3.41%	5.39%	11.45%
10Y	25.50%	33.04%	11.45%
Since inception*	53.84%	64.39%	19.85%
2023	8.00%	7.24%	4.94%
2022	-15.70%	-14.48%	1.15%
2021	-0.83%	0.08%	0.04%
*Incontion data : 01 12 2	011		



ISIN : LU0862303640 (IC - Share USD)

Inception date : 01.12.2011

Past performance is not a guide to current or future results. See the disclaimer at the end of this document.



NAV: 134.24 USD



KEY METRICS

		Indicative			Indicative
	Fund ¹	Index 1 ²		Fund ¹	Index 1 ²
Annualised Volatility** (%)	5.74	5.37	Modified Duration	5.98	6.38
Annualised Tracking Error** (%)	1.43		Average Coupon (%)	5.68	4.40
Sharpe Ratio** (%)	-0.28	-0.23	Average Rating	BBB	A-
Yield to Worst (%)	5.97	5.15	Average Life, in year	7.92	10.01
Current Yield (%)	5.54	4.61	Number of EM issuers	72	364
Active Share	95.42		AUM (USD Mn)	78.59	-

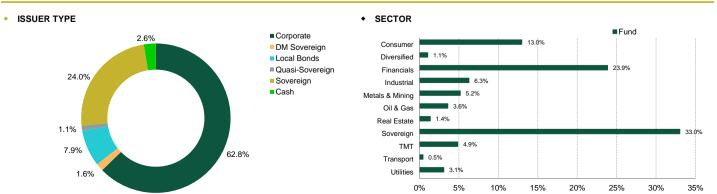
**Statistics computed over the last 5 years

Source: UBP; data as at 30.08.2024
¹ Based on UBAM FCP - EM Investment Grade Corporate Bond IC-Share net of fees, USD, ISIN: FR0011136290 until 31.07.2016 when it was the master fund of UBAM - EM Investment Grade Corporate Bond and based on UBAM - EM Responsible Income Opportunities IC-Share net of fees, USD, ISIN: LU0862303640 from 31.07.2016. On 26.02.2024, the fund name changed to UBAM - EM Responsible Income Opportunities.

² The Indicative Index 1 changed to 50% JPM ESG EMBI Global Diversified IG+ 50% JPM ESG CEMBI Broad Diversified High grade on 01.03.2024. Prior to that the index was JPM CEMBI Diversified Investment Grade, provided for information purposes only. The investment objective does not aim to replicate the index.

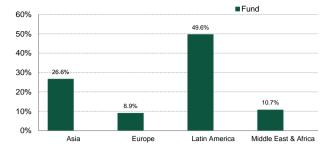
³ The Indicative Index 2 is the ICE BofA SOFR Overnight Rate Index, provided for information purposes only. The investment objective does not aim to replicate the index.

PORTFOLIO BREAKDOWNS

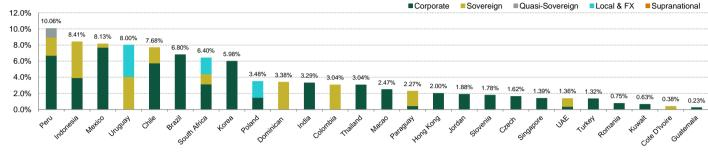


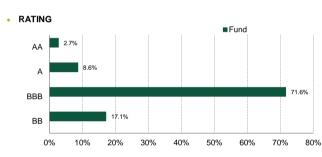
Union Bancaire Privée, UBP SA | Asset Management | UBAM - EM Responsible Income Opportunities | Monthly Institutional Factsheet

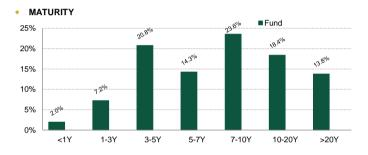
REGION



• COUNTRY







Source: UBP; data as at 30.08.2024

Issuer Type and credit rating breakdowns are based on the full portfolio holdings. Sector, Region, Country and Maturity breakdowns are based on EM holdings only.

TOP 10 HOLDINGS*

Name	Weight (%)	Coupon (%)	Currency	Maturity	Rating	Country	Sector
INDONESIA (REPUBLIC OF)	4.46	4.70	USD	10/02/2034	BBB	Indonesia	Sovereign
URUGUAY (ORIENTAL REPUBLIC OF) RegS	3.91	8.50	UYU	15/03/2028	BBB+	Uruguay	Sovereign
DOMINICAN REPUBLIC (GOVERNMENT) RegS	3.38	6.60	USD	01/06/2036	BB-	Dominican Republic	Sovereign
COLOMBIA (REPUBLIC OF)	3.04	8.00	USD	14/11/2035	BBB-	Colombia	Sovereign
URUGUAY (ORIENTAL REPUBLIC OF)	2.81	5.75	USD	28/10/2034	BBB+	Uruguay	Sovereign
PERU (REPUBLIC OF)	2.26	2.78	USD	23/01/2031	BBB	Peru	Sovereign
STAR ENERGY GEOTHERMAL DARAJAT II RegS	2.21	4.85	USD	14/10/2038	BBB-	Indonesia	Utilities
SK HYNIX INC RegS	2.17	5.50	USD	16/01/2029	BBB	Republic of South Korea	Industrial
POLAND (REPUBLIC OF)	2.00	6.00	PLN	25/10/2033	А	Poland	Sovereign
STANDARD CHARTERED PLC MTN RegS	2.00	6.30	USD	06/07/2034	А	Hong Kong	Financials
Total	28.24						

Source: UBP; data as at 30.08.2024

*Top 10 holdings are based on EM Holdings only.

PERFORMANCE ATTRIBUTION

MONTHLY ATTRIBUTION SUMMARY

	Fund (%)	Index (%)	Difference (%)
Fotal Return (gross of fees)	2.27	2.08	0.19
Carry Rate Effect	0.31	0.30	0.01
Carry Spread Effect	0.64	0.11	0.53
Duration Parallel Shift Effect	1.02	0.91	0.11
Duration Reshaping Effect	0.25	0.08	0.17
Spread Effect	0.04	0.67	-0.63
FX Effect	0.00	0.00	0.00
Residual	0.00	0.00	0.00

COUNTRY AND SECTOR CONTRIBUTION

Country: Top 5 Spread Effect Contributors

	Portfolio	Index	Difference	Portfolio	Index	Spread			
Country	Weight (avg) (%)	Weight (%)	Weight (%)	Return (%)	Return (%)	Effect (%)			
Taiwan	0.00	3.81	-3.81	0.00	1.06	0.03			
China	0.00	2.84	-2.84	0.00	0.92	0.02			
Mexico	6.64	5.47	1.17	2.08	1.89	0.02			
Brazil	5.82	0.55	5.26	2.59	2.41	0.02			
Romania	0.87	3.93	-3.06	0.54	1.56	0.02			

Country: Top 5 Spread Effect Detractors

	Portfolio	Index	Difference	Portfolio	Index	Spread
Country	Weight (avg) (%)	Weight (%)	Weight (%)	Return (%)	Return (%)	Effect (%)
Saudi Arabia	0.00	8.00	-8.00	0.00	2.65	-0.04
Poland	2.08	4.55	-2.46	0.36	2.84	-0.03
Colombia	3.41	0.23	3.18	1.69	1.17	-0.02
Indonesia	9.15	5.86	3.29	2.25	2.71	-0.02
Thailand	3.30	1.96	1.34	1.02	0.99	-0.02

Sector: Spread Effect

	Portfolio	Index	Difference	Portfolio	Index	Spread
Sector	Weight (avg) (%)	Weight (%)	Weight (%)	Return (%)	Return (%)	Effect (%)
Oil & Gas	2.64	4.62	-1.99	1.91	2.41	-0.01
Industrials	16.50	9.38	7.12	2.04	1.51	0.03
Consumer Products	10.80	3.87	6.93	2.39	1.96	0.02
Utilities	1.33	3.44	-2.11	3.00	1.94	0.01
Telecom	6.18	5.12	1.05	2.09	1.83	0.02
Sovereign	26.15	47.47	-21.31	2.26	2.48	-0.08
Metals & Mining	1.89	2.29	-0.39	1.64	2.91	-0.02
Banks	27.62	21.47	6.14	1.43	1.39	-0.01

Source: UBP; data as at 30.08.2024

The indicative index is the 50% JPM ESG EMBI Global Diversified IG + 50% JPM ESG CEMBI Broad Diversified High grade, provided for information purposes only. The investment objective does not aim to replicate the indicative index.

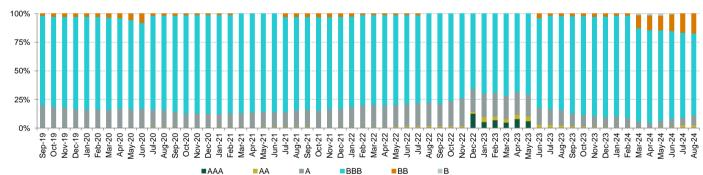
Past performance is not a guide to current or future results. See the disclaimer at the end of this document.

HISTORICAL ANALYSIS

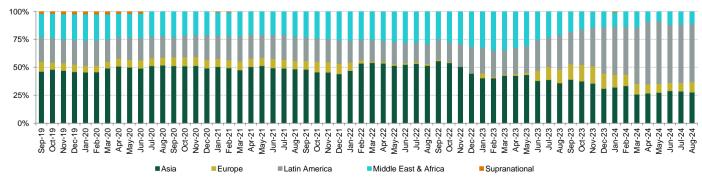
PORTFOLIO DATA

	Aug-24	Jul-24	Jun-24	May-24	Apr-24	Mar-24	Feb-24
Top 10 EM holdings weight	28.2%	28.2%	26.2%	24.6%	24.0%	23.3%	23.4%
Number of holdings	82	83	85	87	87	91	67
Yield to Worst	6.0%	5.5%	5.5%	6.3%	6.4%	5.7%	5.9%
Average Rating	BBB	BBB	BBB	BBB	BBB	BBB-	BBB+

PORTFOLIO CREDIT QUALITY



REGIONAL ALLOCATION



Source: UBP; data as at 30.08.2024

ESG SECTION

	Fund	Indicative Index *
ESG Quality Score	5.7	5.0
Environmental	5.1	5.2
Social	5.3	5.5
Governance	5.6	5.1
ESG Rating	Α	BBB

Source: @2024 MSCI ESG Research LLC – Reproduced by permission; data as at 30.08.2024 ESG Quality Score /10

	Fund	Indicative Index *
Weight Average Carbon Intensity**	239.0	531.3
Weighted Average Carbon Intensity Coverage	62.8%	54.9%
Weight Average GHG Intensity***	679.7	609.7
Weighted Average GHG Intensity Coverage	34.5%	31.6%

Source: @2024 MSCI ESG Research LLC – Reproduced by permission; data as at 30.08.2024

* 50% JPM EMBI Global Diversified IG + 50% JPM CEMBI Broad Diversified High grade, provided for information purposes only. The investment objective does not aim to replicate the Indicative Index. **(tons CO2e/\$M Sales) - Corporate issuers

***(tons CO2e/\$M GDP) - Sovereign issuers

Although UBP SA's information providers, including without limitation, MSCI ESG Research LLC and its affiliates (the "ESG Parties"), obtain information from sources they consider reliable, none of the ESG Parties warrants or guarantees the originality, accuracy and/or completeness of any data herein. None of the ESG Parties makes any express or implied warranties of any kind, and the ESG Parties hereby expressly disclaim all warranties of merchantability and fitness for a particular purpose, with respect to any data herein. None of the ESG Parties shall have any liability for any errors or omissions in connection with any data herein. Further, without limiting any of the foregoing, in no event shall any of the ESG Parties have any liability for any direct, indirect, special, punitive, consequential or any other damages (including lost profits) even if notified of the possibility of such damages.

APPENDIX

ESG Rating

The ESG Rating is derived from ESG Quality Score. The score is mapped to a seven-letter scale: best (AAA) to worst (CCC). The ESG Quality Score is mapped to a Letter Rating as follows: [8.6,10] -> AAA; [7.1, 8.6] -> AA; [5.7, 7.1] -> A; [4.3, 5.7] -> BBB; [2.9, 4.3] -> BB; [1.4, 2.9] -> B, [0; 1.4] -> CCC.

ESG Quality Score

The ESG Quality Score represents either the ESG Ratings Final Industry-Adjusted Score or Government Adjusted ESG Score of the issuer. ESG Ratings indicate how well an issuer manages its most material ESG risks relative to sector peers. Government Ratings indicates overall environmental, social, and governance (ESG) performance of a region. While the three underlying scores (Environmental, Social, Governance) are absolute scores, the ESG Quality Score is relative to industry/regional peers and thus cannot be easily deducted from the three underlying scores. The net exposure of ESG rating positive trend, ESG rating negative trend and ESG tail risk (specifically holdings with CCC and B ESG Ratings) are applied as a multiplier to the weighted average score to calculate the ESG Quality Score.

Environmental Score

The ESG Environmental Score represents either the Intangible Value Assessment (IVA) Environmental Pillar Score or Government Rating Environmental Pillar Score of the issuer. The score indicates how well an issuer manages its environmental issues. Score ranges from 0-10. The Environmental Pillar Score represents the weighted average of all Key Issues that fall under the Environment Pillar.

Social Score

The ESG Social Score represents either the Intangible Value Assessment (IVA) Social Pillar Score or Government Rating Social Pillar Score of the issuer. The score indicates how well an issuer manages its social issues. Score ranges from 0-10. The Social Pillar Score represents the weighted average of all Key Issues that fall under the Social Pillar.

Governance Score

The ESG Governance Score represents either the Intangible Value Assessment (IVA) Governance Pillar Score or Government Rating Governance Pillar Score of the issuer. The score indicates how well an issuer manages its governance issues. Score ranges from 0-10. The Governance Pillar Score represents the weighted average of all Key Issues that fall under the Governance Pillar.

GENERAL INFORMATION

Name	UBAM - EM Responsible Income Opportunities	Applicable Management fee ¹	AC USD: 1.00% IC USD: 0.55% UC USD: 0.50%
Legal form	Sub-fund of UBAM, Luxembourg Domiciled SICAV, UCITS	Registered Countries ²	AT, CH, DE, ES, FI, FR, IT, LU, NL, SE, UK, KR, SG, TW
Base Currency	USD	ISIN	AC USD: LU0862302675 IC USD: LU0862303640 UC USD: LU0862304960
Currency Hedged Share Classes	AUD, CHF, EUR, GBP, SEK, SGD	Bloomberg Ticker	AC USD UBEMACU LX
Cut-off time	13:00 (LU time)		IC USD: UEMICIC LX
Inception date	01/12/2011*	Investment Manager	Union Bancaire Privée, UBP SA
Minimum Investment	None	Depositary Bank	BNP Paribas S.A. Luxembourg Branch
Liquidity	Daily	Administrator	CACEIS Bank, Luxembourg Branch

1 Main share classes mentioned. Other share classes are available. I: Institutional share class. U: RDR compliant share class. C: Capitalisation share class.

²We remind you that depending on the country, certain share classes may or may not be registered. Please inform yourself about them before any subscription. Subscriptions to shares of the Fund can only be made on the basis of the current Key Information Document (KID) or Key Investor Information Document (KID as appropriate), the full prospectus of the Fund, accompanied by the latest available audited annual report and the latest semi-annual report, if published thereafter and available from the fund's headquarters, the general distributor (Union Bancaire Privée, UBP SA, Geneva), or from the local representative for their country.

* On 10.08.2016, UBAM - EM Investment Grade Corporate Bond Fund became the master fund of UBAM FCP - EM Investment Grade Corporate Bond, its former French FCP master fund from which it was detached in June 2016. Inception date corresponds to when UBAM FCP - EM Investment Grade Corporate Bond was launched.

DISCLAIMER

This is a marketing document and is intended for informational and/or marketing purposes only. It is intended to be used only by the person(s) to whom it was delivered. It may not be reproduced (in whole or in part) or delivered, given, sent or in any other way made accessible, to any other person without the prior written approval of Union Bancaire Privée, UBP SA or any entity of the UBP Group (UBP). This document reflects the opinion of UBP as of the date of issue. This document is for distribution only to persons who are Professional Clients in Switzerland or Professional Clients or an equivalent category of investor as defined by the relevant laws (all such persons together being reflevant Persons.). This document is directed only at Relevant Persons and must not be acceded on or relied on by persons who are not Relevant Persons. It is not subject to any guidelines on financial analysis. The document hay been made to ensure that the content of this document may not be distributed in the United States of America. This document has not bobe considered financial analysis. The information and data obtained from reliable sources. However, UBP has not verified the information from third sources in this document may become apprent. This document may one year that may be performance is not a guide to current or future results. The value of investment interests: Cast performance is not a guide to current or surger to the sast exharge on issuance and redemption of securities performance or indigend ange rates may current or surger or any taxes that may be levied. Changes in the durage rates may and the experiments. The information contained herein is subject to change without prior notice. UBP gives no undertaking to update this document may relevant laws eacharge on issuance and redemption of securities, nor any taxes that may be levied. Changes in exchange rates may case increases or denizes or intaking the update the subject to change in exchange rates any case increases or inversors i returns. All subments of his

assimile that, by calling this humber, you consent to this recording. Pursuant to Regulation (EU) 2019/2088 of the European Parliament and of the Council of 27 November 2019 on sustainability-related disclosures in the financial services sector (the "Disclosures Regulation" or "SFDR"), funds are required to make certain disclosures. Funds falling under the scope of Article 6 of the SFDR are those which have been deemed not to pursue an investment approach that explicitly promotes environmental or social characteristics or has sustainable investment as its objective. The investments underlying such financial products do not take into account the EU criteria for environmentally sustainable economic activities. Notwithstanding this classification, the Investment Managers may take account of certain sustainability risks as further described in the fund"s prospectus. Funds falling under the scope of Articles 8 or 9 of the SFDR are those subject to sustainability risks within the meaning of the SFDR. The sustainability risks and principal adverse impacts (PAIs) as stipulated in the SFDR are described in the prospectus. In addition, unless otherwise, wubp.com/en/investment-expertise/responsible-investment specified, all funds apply the UBP Responsible Investment Policy, which is available on <u>https://www.ubp.com/en/investment-expertise/responsible-investment</u> SERVICE and the take the investment of the service of the servic

UBP relies on information and data collected from third-party ESG data providers (the "ESG Parties"). Although UBP applies a proven process for selecting ESG Parties, this data may prove to be incorrect or incomplete. UBP's processes and proprietary ESG methodology may not necessarily appropriately capture ESG risks. Indeed, to date, data related to sustainability risks or PAIs are either not available or not yet systematically and fully disclosed by issuers, may be incomplete and may follow various differing methodologies. Most of the information on ESG factors is based on historical data that may not reflect the future ESG performance or risks of the investments.

Although UBP's ESG Parties obtain information from sources they consider reliable, none of the ESG Parties warrants or guarantees the originality, accuracy and/or completeness of any data herein. None of the ESG Parties makes any express or implied warranties of any kind, and the ESG Parties hereby expressly disclaim all warranties of merchantability and fitness for a particular purpose, with respect to any data herein. None of the ESG Parties shall accept any liability for any errors or omissions in connection with any data herein. Further, without limiting any of the foregoing, in no event shall any of the ESG Parties accept any liability for any errors or omissions in connection with any data herein. Further, without limiting any of the foregoing, in no event shall any of the ESG Parties accept any liability for any errors or omissions in connection with any data herein. Further, without limiting any of the foregoing, in no event shall any of the ESG Parties accept any liability for any errors or omissions in connection with any data herein.

Any subscriptions not based on the funds' latest prospectuses, KIDs or KIIDs (as appropriate), annual or semi-annual reports or other relevant legal documents (the "Funds' Legal Documents") shall not be acceptable. The KID is also available in the local language of each country where the share class is registered and available on UBP Website: https://www.ubp.com/en/funds.html. The Funds' Legal Documents may be obtained free of charge from Union Bancaire Privée, UBP SA, 96-98 rue du Rhône, P.O. Box 1320, 1211 Geneva 1, Switzerland (UBP), from UBP Asset Management (Europe) S.A., 287–289 route d'Arlon, 1150 Luxembourg, Grand Duchy of Luxembourg, and from Union Bancaire Gestion Institutionnelle (France) SAS, 116 avenue des Champs-Elysées, 75008 Paris, France. The English version of the prospectus of the Fund as well as a summary of investor rights associated with an investment in the Fund are available on www.ubp.com. The fund's management company may decide to terminate the arrangements made for the marketing of its collective investor more undertakings in accordance with Article 93a of Directive 2009/65/EC. The Swiss representative and paying agent of the foreign funds mentioned herein is UBP. The Funds' Legal Documents may be obtained free of charge from UBP, as indicated above.

This content is being made available in the following countries:

Switzerland: UBP is authorised and regulated in Switzerland by the Swiss Financial Market Supervisory Authority (FINMA). The head office is Union Bancaire Privée, UBP SA, 96-98 rue du Rhône, P.O. Box 1320, 1211 Geneva 1, Switzerland. ubp@ubp.com | www.ubp.com

United Kingdom: UBP is authorised in the United Kingdom by the Prudential Regulation Authority (PRA) and is subject to regulation by the Financial Conduct Authority (FCA) and limited regulation by the PRA. France: Sales and distribution are carried out by Union Bancaire Gestion Institutionnelle (France) SAS, a management company licensed by the French Autorité des Marchés Financiers, - licence n° AMF GP98041; 116, av. des Champs Elysées I 75008 Paris, France T +33 1 75 77 80 80 Fax +33 1 44 50 16 19 www.ubpamfrance.com

Luxembourg: through UBP Asset Management (Europe) S.A., a Management Company authorised under Chapter 15 of the Law of 17 December 2010 relating to undertakings for collective investment (the "2010 Law") and an Alternative Investment

Fund Manager authorised under the Law of 12 July 2013 (the "AIFM Law"), which manages undertakings for collective investment subject to Part I of the 2010 law and other types of funds which qualify as alternative investment funds. 287-289, route d'Arlon P.O. Box 79 1150 Luxembourg T +352 228 007-1 F +352 228 007 221.

investment funds. 287-288, route d'Arlon P.O. Box 79 1150 Luxembourg T +352 228 007-1 F +352 228 007 221. Hong Kong: UBP Asset Management Asia Limited (CE No.: AOB278) is licensed with the Securities and Futures Commission to carry on Type 1 – Dealing in Securities, Type 4 – Advising on Securities and Type 9 – Asset Management regulated activities. The document is intended only for Institutional or Corporate Professional Investor and not for public distribution. The contents of this document have not been reviewed by the Securities and Futures Commission in Hong Kong. Investment involves risks. Past performance is not indicative of future performance. Investors should refer to the fund prospectus for further details, including the product features and risk factors. The document is intended only for Institutional **Professional Investor** and not for public distribution. The contents of this document any attachments/links contained in this document are for general information only and are not advice. The information does not take into account your specific investment objectives, financial situation and investment needs and is not designed as a substitute for professional advice. You should seek independent professional advice regarding the suitability of an investment product, taking into account your specific investment objectives, financial situation and investment needs before making an investment. The contents of this document nave any attachments/links contained in this document have been prepared in good faith. UBP Asset Management Asia Limited (UBP AM Asia) and I of its affiliates accept no liability for any errors or omissions. Please note that the information may also have become outdated since its publication. UBP AM Asia makes no representation that such information is accurate, reliable or complete. In particular, any information sourced from third parties is not necessarily endorsed by UBP AM Asia, and UBP AM Asia has not checked the accuracy or completeneess of such hind-party information.

Singapore: This document is intended only for accredited investors and singulational investors and efficient accuracy of completeness of such timeparty information. Singapore: This document is intended only for accredited investors and singulational investors as defined under the Securities and Futures Act (Cap. 289 of Singapore) ("SFA"). Persons other than accredited investors or institutional investors (as defined in the SFA) are not the intended recipients of this document and must not act upon or rely upon any of the information in this document. The financial products or services to which this material relates will only be made available to clients who are accredited investors or institutional investors under the SFA. This document has not been registered as a prospectus with the MAS. Accordingly, this document and any other document or material in connection with the offer or sale, or invitation for subscription or purchase, of this product may not be circulated or distributed, nor may the product be offered or sold, or be made the subject of an invitation for subscription or purchase, whether directly or indirectly, to persons in Singapore other than (i) to institutional investors under Section 274 or 304 of the Securities and Futures Act (Cap. 289) of Singapore ("SFA"), (ii) to relevant persons pursuant to Section 275(1) or 305(2) of the SFA, and in accordance with the conditions specified in Section 275 or 305 of the SFA, or (iii) otherwise pursuant to, and in accordance with the conditions of, any other applicable provision of the SFA. This advertisement has not been reviewed by the Monetary Authority of Singapore.

Union Bancaire Privée, UBP SA