

# **UBAM - Positive Impact Emerging Equity**



#### Monthly Institutional Factsheet | 29.11.2024

Marketing Communication for Professional Investors in Switzerland or Professional Investors as defined by the relevant laws, Fund classification under the Sustainable Financial Disclosure Regulation (SFDR): Article 9

### PERFORMANCE & KEY METRICS

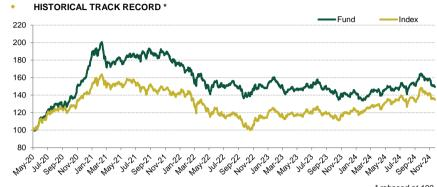
PERFORMANCE		
	Fund <sup>1</sup>	Index <sup>2</sup>
November 2024	-4.78%	-3.59%
YTD	2.35%	7.65%
1Y	5.81%	11.86%
3Y	-17.12%	-3.75%
5Y	-	-
10Y	-	-
Since inception*	49.28%	34.69%
2023	-1.41%	9.83%
2022	-16.46%	-20.09%
2021	-0.47%	-2.54%

<sup>\*</sup>Inception date : 07.05.2020

The fund is actively managed. Past performance is not a guide to current or future results. See the disclaimer at the end of this document.

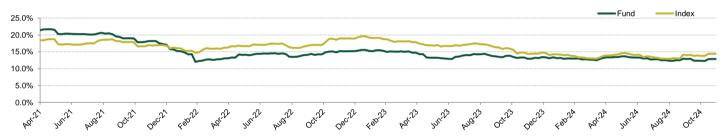
#### ISIN: LU2051760473 (IC - Share USD)





\* rebased at 100

#### 1 YEAR-ROLLING VOLATILITY



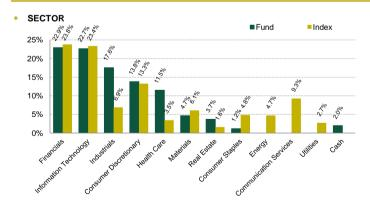
#### **KEY METRICS\*\***

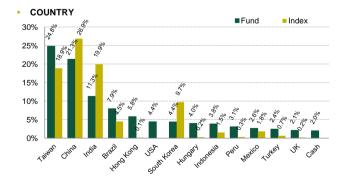
	Fund '	Index <sup>2</sup>
Annualised Volatility %	15.98	16.68
Annualised Tracking Error %	8.68	-
Beta	0.82	-
Max Drawdown %	-32.44	-38.15
Drawdown begins at	12.02.2021	19.02.2021
Period to recover (number of weeks)	≥ 43	≥ 109

	Fund '	Index 2
Sharpe Ratio	0.42	0.25
Information Ratio	0.28	-
Jensen's Alpha %	3.16	-
Active Share	87.01	-
Dividend Yield %	2.31	-
AUM (USD Mn)	340.57	-

<sup>\*\*</sup>Statistics computed since inception except Active share, Dividend Yield and AUM which are based on the current portfolio holdings

# PORTFOLIO BREAKDOWNS





Source: UBP; data as at 29.11.2024

<sup>&</sup>lt;sup>1</sup> Based on UBAM - Positive Impact Emerging Equity IC-Share net of fees, USD, ISIN: LU2051760473

<sup>&</sup>lt;sup>2</sup> The index is the MSCI Emerging Markets Net TR USD, provided for information purposes only. The investment objective does not aim to replicate the index.

#### CURRENCY Index 30% 25% 20% 15% 10% 5% 0% USD TWD HKD INR CNY BRL KRW HUF IDR Others

Source: UBP; data as at 29.11.2024

The index is the MSCI Emerging Markets Net TR USD, provided for information purposes only. The investment objective does not aim to replicate the index.

# **TOP 10 HOLDINGS**

	Portfolio Weight	Index Weight		
Name	(end)	(end)	Country	Sector
TAIWAN SEMICONDUCTOR	9.68%	9.83%	Taiwan	Information Technology
BYD CO LTD -H-	5.09%	0.44%	China	Consumer Discretionary
SHRIRAM TRANS FI DS	4.53%	0.13%	India	Financials
LAUREATE EDUCATION-A RG	4.42%		USA	Consumer Discretionary
CIPLA DS	4.14%	0.12%	India	Health Care
GEDEON RICHTER	3.99%	0.05%	Hungary	Health Care
DELTA ELECTRONICS	3.83%	0.30%	Taiwan	Information Technology
CATHAY FIN.HLDG	3.80%	0.25%	Taiwan	Financials
SWIRE PROPERTIES	3.71%		Hong Kong	Real Estate
NARI TECHNOLOGY -A-	3.24%	0.02%	China	Industrials
Total	46.4%	11.1%		

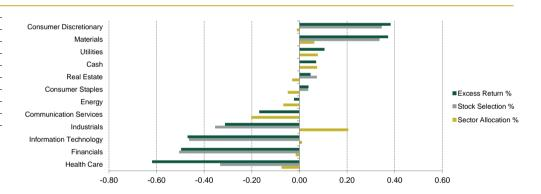
Source: UBP; data as at 29.11.2024

The index is the MSCI Emerging Markets Net TR USD, provided for information purposes only. The investment objective does not aim to replicate the index.

# PERFORMANCE ATTRIBUTION

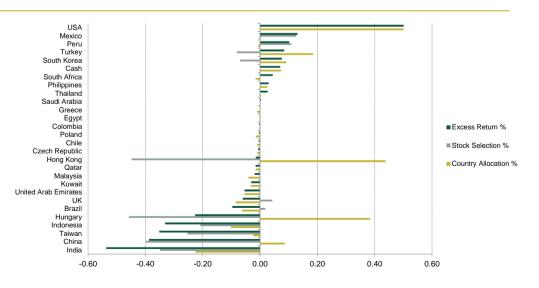
#### SECTOR PERFORMANCE ATTRIBUTION

Period	31/10/2024 - 29/11/2024
Net Return %	-4.78
Index Return %	-3.59
Excess Return %	-1.18
Allocation %	-0.02
Selection %	-0.86
Currency %	-0.19
Residual %	-0.00
Others %	-0.11



#### **COUNTRY PERFORMANCE ATTRIBUTION**

31/10/2024 - 29/11/2024
-4.78
-3.59
-1.18
1.08
-1.97
-0.19
-0.00
-0.11



Source: UBP; data as at 29.11.2024

Past performance is not a guide to current or future results. See the disclaimer at the end of this document.

#### MAIN RELATIVE CONTRIBUTORS

	Portfolio	Index	Portfolio	Portfolio	Excess Return		
Name	Weight (avg)	Weight (avg)	Return	Contribution	Contribution	Country	Sector
LAUREATE EDUCATION-A RG	4.22%		10.53%	0.38%	0.50%	USA	Consumer Discretionary
MING YANG SMAR-A RG	1.45%		16.03%	0.21%	0.25%	China	Industrials
ALIBABA GRP RG		2.25%			0.20%	China	Consumer Discretionary
SAMSUNG ELECTRONICS		2.79%			0.19%	South Korea	Information Technology
PINDUODUO SP ADS-A		1.00%			0.18%	China	Consumer Discretionary

### MAIN RELATIVE DETRACTORS

	Portfolio	Index	Portfolio	Portfolio	Excess Return		
Name	Weight (avg)	Weight (avg)	Return	Contribution	Contribution	Country	Sector
BYD CO LTD -H-	5.27%	0.46%	-9.95%	-0.54%	-0.36%	China	Consumer Discretionary
HAPVIDA RG	1.33%	0.03%	-25.63%	-0.38%	-0.33%	Brazil	Health Care
SAMSUNG SDI CO LTD	1.21%	0.14%	-21.97%	-0.35%	-0.31%	South Korea	Information Technology
BANK RAKYAT IND -B-	3.30%	0.25%	-12.29%	-0.42%	-0.30%	Indonesia	Financials
VOLTRONIC POWER RG	1.94%	0.05%	-14.79%	-0.30%	-0.24%	Taiwan	Industrials

Source: UBP; data as at 29.11.2024

The index is the MSCI Emerging Markets Net TR USD, provided for information purposes only. The investment objective does not aim to replicate the index.

Past performance is not a guide to current or future results. See the disclaimer at the end of this document.

#### **HISTORICAL ANALYSIS**

#### PORTFOLIO DATA

	Nov-24	Oct-24	Sep-24	Aug-24	Jul-24	Jun-24	May-24
Top 10 holdings weight	46.4%	46.2%	47.1%	49.5%	48.4%	48.8%	47.7%
Number of holdings	39	39	38	39	39	39	40
Tracking Error (1 year)	6.7%	6.7%	6.7%	6.2%	6.0%	5.5%	5.5%
Beta (1 year)	0.79	0.78	0.80	0.85	0.84	0.87	0.87
Large Caps (> USD 10 billion)	57.3%	58.6%	62.1%	61.6%	56.7%	57.6%	57.3%
Mid Caps (USD 2-10 billion)	32.8%	34.4%	31.6%	32.5%	36.8%	39.5%	40.0%
Small Caps (< USD 2 billion)	10.0%	7.0%	6.3%	5.9%	6.5%	2.9%	2.8%

#### **▶** BETA AND TRACKING ERROR - TRAILING 52 WEEKS



Source: UBP; data as at 29.11.2024

#### NON-FINANCIAL DATA

#### IMAP Score

	Fund*
IMAP Score	14.5

 ${\it I: Intentionality /5: What is the company's stated strategy? What proportion of capex/R\&D is allocated to this solution?}$ 

M: Materiality /5: What % revenues are derived from areas generating a positive impact? Are there any conflicting business lines?

A: Additionality / 5: Is this company a global leader/dominant in its field? Is there a uniqueness of technology, approach?

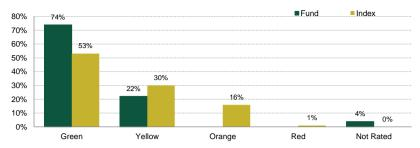
 $P: Potentiality \ / \ 5: What is the potential for this product or process to have a significant effect on the world? IS it a "game changer"?$ 

### ESG Quality Score and Rating

	Fund	Index
ESG Quality Score	6.7	5.9
Environmental	6.3	5.5
Social	5.2	5.2
Governance	5.2	4.8
ESG Rating	Α	Α

Sources: UBP and MSCI ESG Research LLC – Reproduced by permission; data as at 29.11.2024 IMAP Score /20 and ESG Quality Score /10

#### ESG CONTROVERSIES FLAG\*



#### Weighted Average Carbon Intensity (Tons CO2 / Sales in million of USD)

	Funa	inaex
Weight Average Carbon Intensity	96.8	312.2

Source: @2024 MSCI ESG Research LLC - Reproduced by permission; data as at 29.11.2024

Although UBP SA's information providers, including without limitation, MSCI ESG Research LLC and its affiliates (the "ESG Parties"), obtain information from sources they consider reliable, none of the ESG Parties warrants or guarantees the originality, accuracy and/or completeness of any data herein. None of the ESG Parties makes any express or implied warranties of any kind, and the ESG Parties hereby expressly disclaim all warranties of merchantability and fitness for a particular purpose, with respect to any data herein. None of the ESG Parties shall have any liability for any errors or omissions in connection with any data herein. Further, without limiting any of the foregoing, in no event shall any of the ESG Parties have any liability for any direct, indirect, special, punitive, consequential or any other damages (including lost profits) even if notified of the possibility of such damages.

#### **APPENDIX**

#### ESG Rating

The ESG Rating is derived from ESG Quality Score. The score is mapped to a seven-letter scale: best (AAA) to worst (CCC). The ESG Quality Score is mapped to a Letter Rating as follows: [8.6,10] -> AAA; [7.1, 8.6] -> AAA; [5.7, 7.1] -> A; [4.3, 5.7] -> BBB; [2.9, 4.3] -> BB; [1.4, 2.9] -> B, [0; 1.4] -> CCC.

#### ESG Quality Score

The ESG Quality Score represents either the ESG Ratings Final Industry-Adjusted Score or Government Adjusted ESG Score of the issuer. ESG Ratings indicate how well an issuer manages its most material ESG risks relative to sector peers. Government Ratings indicates overall environmental, social, and governance (ESG) performance of a region. While the three underlying scores (Environmental, Social, Governance) are absolute scores, the ESG Quality Score is relative to industry/regional peers and thus cannot be easily deducted from the three underlying scores.

#### Environmental Score

The ESG Environmental Score represents either the Intangible Value Assessment (IVA) Environmental Pillar Score or Government Rating Environmental Pillar Score of the issuer. The score indicates how well an issuer manages its environmental issues. Score ranges from 0-10. The Environmental Pillar Score represents the weighted average of all Key Issues that fall under the Environment Pillar.

#### Social Score

The ESG Social Score represents either the Intangible Value Assessment (IVA) Social Pillar Score or Government Rating Social Pillar Score of the issuer. The score indicates how well an issuer manages its social issues. Score ranges from 0-10. The Social Pillar Score represents the weighted average of all Key Issues that fall under the Social Pillar.

## Governance Score

The ESG Governance Score represents either the Intangible Value Assessment (IVA) Governance Pillar Score or Government Rating Governance Pillar Score of the issuer. The score indicates how well an issuer manages its governance issues. Score ranges from 0-10. The Governance Pillar Score represents the weighted average of all Key Issues that fall under the Governance Pillar.

Name	UBAM - Positive Impact Emerging Equity	Applicable Management fee <sup>1</sup>	AC USD: 1.50% IC USD: 1.00% UC USD: 1.00%	APC USD: 1.00% IPC USD: 0.63% UPC USD: 0.63%
Legal form	Sub-fund of UBAM, Luxembourg Domiciled SICAV, UCITS	Performance fee	10% above MSCI Emerging Market TR (applicable only to P-shares)	
Base Currency	USD	Registered Countries <sup>2</sup>	AT, CH, DE, DK, ES, FI, FR SG,	R, IE, IT, LU, NL, NO, PT, SE, UK,
Other Currency Share Classes	AUD, CHF, EUR, GBP, JPY, SEK	ISIN	AC USD: LU2051758147 IC USD: LU2051760473 UC USD: LU2051762768	APC USD: LU2051759202 IPC USD: LU2051761794 UPC USD: LU2051763147
Cut-off time	13:00 (LU time)	Bloomberg Ticker	AC USD: UBPEACU LX IC USD: UBPEICU LX	IPC USD: UBEIPCU LX
Inception date	07/05/2020	Investment Manager	Union Bancaire Privée, UBP SA	
Minimum Investment	None	Depositary Bank	BNP Paribas S.A. Luxembourg Branch	
Liquidity	Daily	Administrator	CACEIS Bank, Luxembourg Branch	

<sup>1</sup> Main share classes mentioned. Other share classes are available. I: Institutional share class. U: RDR compliant share class. C: Capitalisation share class. P: Performance-fee share class.

#### DISCLAIMER

This is a marketing document and is intended for informational and/or marketing purposes only. It is intended to be used only by the person(s) to whom it was delivered. It may not be reproduced (in whole or in part) or delivered, given, sent, or in any other way made accessible, to any other person without the prior written approval of Union Bancaire Privée, UBP SA or any entity of the UBP Group (UBP). In particular, this document does not constitute an offer or solicitation to any person in Jersey. This document reflects the opinion of UBP as of the date of issue. This document is for distribution, publication or sent sent of the late of issue. This document is directed only at Relevant Persons and must not be acted on or relied on by persons who are not Relevant Persons. It is not intended for distribution, publication, or use, in whole or in part, in any jurisdiction where such distribution publication, or use would be unlawful, not is directed and any person or entity at which it would be unlawful or direct such a document may not be distributed in the United States of America and/or to US persons (including US citizens residing outside the United States of America and independence of financial analysis. Reasonable efforts have been made to ensure that the comment of this document is based on information and data obtained from reliable sources. However, UBP has not verified the information from third sources in this document and does not guarantee its accuracy or completeness. UBP makes no representations, provides no warranny, and gives no undertaking, express or implied, egadding any of the information, projections or opinions contained herein in subject to change without prior notice. UBP gives no undertaking to update this document or to correct any inaccuracies in it which may become apparent. This document or any experiment interests. Past performance is not a guide to change without prior notice. UBP gives no undertaking, or opinions contained therein or securities, nor any taxes that may be levied.

this number consent to this recording.

Pursuant to Regulation (EU) 2019/2088 of the European Parliament and of the Council of 27 November 2019 on sustainability-related disclosures in the financial services sector (the "Disclosures Regulation" or "SFDR"), funds are required to make certain

Pursuant to Regulation (EU) 2019/2088 of the European Parliament and of the Council of 27 November 2019 on sustainability-related disclosures in the financial services sector (the "Disclosures Regulation" or "SFDR"), funds are required to make certain disclosures. Funds falling under the scope of Article 6 of the SFDR are those which have been deemed not pursue an investment approach that explicitly promotes environmental or social characteristics or aims at sustainability risks as investment. The investments underlying such financial products do not take into account the EU criteria for environmentally sustainabile economic activities. Notwithstanding this classification, the Investment Managers may take account of certain sustainability risks within the meaning of the SFDR. The sustainability risks and Principal Adverse Impacts (PAIs) as stipulated in the SFDR are described in the prospectus. Funds falling under the scope of Articles 8 or 9 of the SFDR are those subject to sustainability risks within the meaning of the SFDR. The sustainability risks and Principal Adverse Impacts (PAIs) as stipulated in the SFDR are described in the prospectus. In addition, unless otherwise specified, all funds apply the UBP Responsible investment policy, which is available on https://www.ubp.com/en/asset-management/responsible-investments. UBP relies on information and data collected from third-party ESFG data providers (the "ESG Parties"). Although the ESG methodology may not necessarily appropriately capture ESG risks. Indeed, to date, data related to sustainability risks or PAIs are either not available or not yet systematically and fully disclosed by issuers, may be incomplete and may follow various differing methodologies. Most of the information on ESG factors is based on historical data that may not reflect the future ESG performance or risks of the investments.

Although the ESG Parties hereby expressly disclaim all warranties of merchantability and fitness for a particular purpose, with respect to any data herein. No

#### This content is being made available in the following countries:

Switzerland: UBP is authorised and regulated in Switzerland by the Swiss Financial Market Supervisory Authority (FINMA). The head office is Union Bancaire Privée, UBP SA, 96-98 rue du Rhône, P.O. Box 1320, 1211 Geneva 1, Switzerland.

United Kingdom: UBP is authorised in the United Kingdom by the Prudential Regulation Authority (PRA) and is subject to regulation by the Financial Conduct Authority (FCA) and limited regulation by the PRA

France: Sales and distribution are carried out by Union Bancaire Gestion Institutionnelle (France) SAS, a management company licensed by the French Autorité des Marchés Financiers, licence n° AMF GP98041. 116, av. des Champs Elysées I 75008 Paris, France I T +33 1 75 77 80 80 I Fax +33 1 44 50 16 19 www.ubpamfrance.com

Luxembourg: through UBP Asset Management (Europe) S.A., a Management Company authorised under Chapter 15 of the Law of 17 December 2010 relating to undertakings for collective investment (the "2010 Law") and an Alternative Investment Fund Manager authorised under the Law of 12 July 2013 (the 'AIFM Law'), which manages undertakings for collective investment subject to Part I of the 2010 law and other types of funds which qualify as alternative investment funds. 287-289, route d'Arlon P.O. Box 79 1150 Luxembourg T +352 228 007-1 F +352 228 007 221.

Hong Kong: UBP Asset Management Asia Limited ("UBP AM Asia") is licensed with the Securities and Futures Commission (CE No.: AOB278) to carry out Type 1 – Dealing in Securities, Type 4 – Advising on Securities and Type 9 – Asset Management regulated activities. The document is intended only for Institutional, Corporate or Individual Professional Investors and not for public distribution. The contents of this document have not been reviewed by the Sec. The contents of this document and any attachments/links contained in it are for general information only and are not advice. The information does not take into account your specific investment objectives, financial situation and investment needs and is not designed as a substitute for professional seek independent professional advice regarding the suitability of an investment product, taking into account your specific investment objectives, financial situation and investment needs and is not designed as a substitute for professional seek independent professional advice regarding the suitability of an investment product, taking into account your specific investment objectives, financial situation and investment needs and is not designed as a substitute for professional seek independent professional advice regarding the suitability of an investment product, taking into account your specific investment objectives, financial situation and investment needs and is not designed as a substitute for professional seek independent professional advice regarding the suitability of an investment product, taking into account your specific investment objectives, financial situation and investment needs and is not designed as a substitute for professional seek independent professional advice regarding the suitability of an investment product, taking into account your specific investment objectives, financial situation and investment needs and is not suitable to the suitable professional professional professional professional professional professional professional professional prof

Singapore: This document is intended only for (a) accredited investors as defined under section 4A(1)(a) of the Securities and Futures A ct 2001 of Singapore ("SFA") read with regulation 2 of the Securities and Futures (Classes of Investors) Regulations 2018, and (b) institutional investors as defined under section 4A(1)(a) of the SFA read with regulation 3 of the Securities and Futures (Classes of Investors) Regulations 2018 and the Securities and Futures (Classes of Investors) Regulations 2018 and the Securities and Futures (Classes of Investors) Regulations 2018 may be satisfied, only persons who have expressly consented (or are deemed to have consented) to being treated as accredited investors can be considered to be accredited investors. Persons other than accredited investors or institutional investors under the SFA must not act upon or rely upon any of the information in this document. This document has not been registered as an information memorandum with, nor reviewed by, the Monetary Authority of Singapore ("MAS"). Accordingly, this document and any other document or material in connection with the offer or sale, or invitation for subscription or purchase, of this product part of the product be offered or soid, or be made the subject of an invitation for subscription or purchase, whether directly or indirectly, to persons in Singapore other than (i) to institutional investors under Section 275 or 305 of the SFA, or (iii) otherwise pursuant to, and in accordance with the conditions specified in Section 275 or 305 of the SFA, or (iii) otherwise pursuant to, and in accordance with the conditions of, any other applicable provision of the SFA. Any dealings with accredited investors and institutional investors in Singapore to an entity duly incensed and/or regulated in Section 275 or 305 or 405 or 405

and institutional investors in Singapore shall be exclusively conducted by an entity duly licensed and/or regulated in Singapore by MAS.

By accepting this document and any other material in relation to this product, the recipient represents and warrants his/hers/its eligibility to receive such document under the restrictions set forth above and agrees to be bound by the restrictions

Jersey: Union Bancaire Privée, UBP SA, Jersey Branch is regulated by the Jersey Financial Services Commission for the conduct of bank ing, funds and investment business. Union Bancaire Privée, UBP SA, Jersey Branch is a branch of Union Bancaire Privée, UBP SA, whose registered offices are at Rue du Rhône 96-98, P.O. Box 1320, 1211 Geneva 1, Switzerland, with its principal place of business in Jersey at 3rd Floor, Lime Grove House, St Helier, Jersey, JE1 2ST

Any subscriptions to funds not based on the funds' latest prospectuses, Pre-Contractual Template (PCT) (when applicable), KIDs or KIIDs (as appropriate), annual or semi-annual reports or other relevant legal documents (the "Funds' Legal Documents") shall not be acceptable. The KIDs are also available on UBP's website, https://www.ubp.com/en/asset-management/funds in the local language of each country where the share class is registered. The Funds' Legal Documents may be obtained free of charge from Union Bancaire Privée, UBP SA, 96-98 rue du Rhône, P.O. Box 1320, 1211 Geneva 1, Switzerland, from UBP Asset Management (Europe) S.A., 287–289 route d'Arlon, 1150 Luxembourg, Grand Duchy of Luxembourg, and from Union Bancaire session Institutionnelle (France) SAS, 116 avenue des Champs-Elysées, 75008 Paris, France. The English version of fund prospectuses as well as a summary of investor rights associated with an investment in a fund are available on www.ubp.com. The fund's management company may decide to terminate or cause to terminate the arrangements made for the marketing of its collective investment undertakings in accordance with Article 93a of Directive 2009/65/EC. The Swiss representative and paying agent of the foreign funds mentioned herein is UBP. The Funds' Legal Documents may be obtained free of charge from UBP, as indicated above.

<sup>&</sup>lt;sup>2</sup> We remind you that depending on the country, certain share classes may or may not be registered. Please inform yourself about them before any subscription. Subscriptions to shares of the Fund can only be made on the basis of the current Key Information Document (KID) or Key Investor Information Document (KID as appropriate), the full prospectus of the Fund, accompanied by the latest available audited annual report and the latest semi-annual report, if published thereafter and available from the fund's headquarters, the general distributor (Union Bancaire Privée, UBP SA, Geneva), or from the local representative for their country.