

LO Funds Convertible Bond Newsletter

Global Convertible Bonds • Convertibles

MARKET COMMENTARY

September has historically been a difficult month for risk assets, but a handful of factors contributed to a better-than-expected outcome this time. In some ways, August and September shared a number of common features: a difficult start due to disappointing macro data, followed by a rally into the close. Sector and style performance has started to broaden, but the Magnificent Seven also had a strong month, driving US indices to their best nine-month streak since 1997.

US Treasuries were firmer as the rate curve bull steepened. The 2-year / 10-year spread, which had been causing the yield curve to invert – the sign of a potentially looming recession – moved out of inversion as longer-term yields rose. The USD index fell; the JPY remained strong and both the EUR and GBP gained ground. The GBP has been the best-performing G-10 currency in 2024.

The two headline events in September were the 50 bps rate cut by the US Federal Reserve mid-month, and a significant but not yet bazookasized stimulus package unleashed by the Chinese government towards month-end. This included a 50 bps cut in the RRR (Reserve Requirement Ratio), a reduction in existing mortgage rates, a lower downpayment ratio for second home purchases and a raft of other supportive measures, including the promise of further fiscal support to come. China has been unloved, under-owned and undervalued for some time, so the long-awaited stimulus had the desired effect, boosting the Hang Seng by 15% as property, internet and consumer names all caught a bid. Onshore stocks also benefitted as foreign investors covered shorts and domestic buyers rushed to open trading accounts and deploy capital into the rising market. ETFs have also rebalanced exposure and we believe that further gains are likely.

In Europe, the lack of political clarity in France pushed borrowing costs above those in Spain for the first time since 2007. The new Barnier administration has yet to outline its fiscal and budgetary plans, leading to speculation that this could mean higher taxes, which could weigh on growth. Germany is still struggling to generate momentum and Volkswagen, Europe's largest auto producer, is considering plant closures for the first time in almost a century. The ECB (European Central Bank) cut rates for the second time in September, and with weaker data later in the month, the likelihood of a further cut in October has risen to 80%. Eurozone Composite PMI hit an eight-month low of 48.9, its first contraction in seven months, and in Germany, the ZEW and IFO confidence gauges were unsurprisingly both weaker than forecast. Although Basic Resources and Luxury were given a fillip by hopes of improving Chinese demand, the Auto sector performed poorly with a series of profit warnings. Mercedes Benz Group, BMW and Stellantis all cited slowing demand and growing competition from Chinese electric vehicle (EV) manufacturers. The Swiss National Bank cut its key interest rate for the third meeting in a row.

NEW ISSUANCE

USD 9.4 billion of new paper came to market in September, for a yearto-date total of USD 82 billion and on track for a potential USD 100 million for full-year 2024. There were seven deals in the US (including the two-tranche issue for Snowflake Inc), two in Europe and three in Asia, including a USD 1 billion new deal for Quanta Computer. Infrastructure software provider Snowflake borrowed USD 2 billion via two 0%-coupon tranches due in 2027 and 2029. In Europe, there was a USD 500 million deal from repeat issuer Qiagen and a small deal from UK online retailer Asos Plc.

PERFORMANCE

The Fund returned 3.3% in September, 10 bps ahead of the benchmark index, bringing year-to-date returns to 6.0%, 20 bps behind the FTSE Composite Benchmark. The MSCI World Equity index rose 1.4%, investment-grade credit gained 1.4% and high yield added 1.3%. The VIX volatility gauge closed the month slightly higher. All performance drivers were positive, with the main contribution from equity (+2.6%). By region, Asia added 2.0%, the US exposure rose 1.0% and Europe traded 0.4% higher. Japan was flat. The European and US exposure

PRODUC	T SPECIALISTS				
PARIS	Lydia Chaumont	+33 1 49 26 46 52	PARIS	Jérôme Hémard	+33 1 49 26 46 74

Please read important information at the end of this document. Past performance is not a guarantee of future results.

Any reference to a specific company or security does not constitute a recommendation to buy, sell, hold or directly invest in the company or securities. It should not be assumed that the recommendations made in the future will be profitable or will equal the performance of the securities discussed in this document.

For use of recipient only, do not forward. Monthly publication of Lombard Odier Investment Managers. Newsletter · LO Funds - Convertible Bond · Data as at 30 September 2024

30 September 2024

generated 6 bps of alpha each. By sector, Non-Cyclicals, Pharmaceuticals and Energy were flat, but all other sectors were positive, led higher by Cyclicals +1.4%, Real Estate +0.4%, Materials +0.3%, Industrials +0.3% and Utilities also +0.3%. Cyclicals, Utilities and Financials generated small relative losses, but all other contributions were positive.

In the context of a strong performance from the Asian markets, some of the best performing names were the recent Asian jumbo issues Alibaba, Ping An Insurance, JD.com and Zijin Mining. In Cyclicals, as well as Alibaba and JD.com, US retailer Wayfair, EV-makers NIO Inc and Li Auto, Delivery Hero and Amadeus also rose. In relative terms, Delivery Hero, Just Eat, Chinese EV-maker Li Auto, online marketplace Meituan, US retailer Wayfair and Japanese department store operator Takashimaya all did well.

The Materials names were boosted by hopes of increased Chinese demand post-stimulus. Zijin Mining, MP Materials, China Hongqiao, Posco and Resonac in Japan all rose. Performance in Industrials was spread across regions, with +12 bps from ride-hailing leader Uber Technologies, gains for the airlines Singapore Airlines, Cathay Pacific, IAG and ANA, as well as European heavyweights Safran and Schneider Electric, and solutions provider Prysmian. The Utilities sector is

PERFORMANCE (AS AT 30 September 2024)

benefitting from gradually lower interest rates and gains were spread across the electric utilities and renewables: Southern Energy, Duke Energy, PG&E, NextEra Energy and CMS in the US; Iberdrola and ENEL in Europe. Another sector benefitting from lower rates, Real Estate, did well in both absolute and relative terms, with gains for Welltower, Zillow and REIT Rexford in the US; Klepierre, Balder, and recent new issue LEG Immobilien in Europe all contributed.

17 - 96

OUTLOOK

With interest rates finally falling in the US and Europe, we look ahead to assess what could come next. Analysing rate cycles in recent decades, we note that equities, bonds and corporate profits tend to do well in the 12 months after the Federal Reserve starts cutting rates, as long as the underlying economy holds up. This is our base case scenario. If cuts are not sufficient to prevent a recession, all risk assets suffer, but this is not the forecast consensus outcome. Global convertibles have been solidly convex through the turbulent summer months and remain an attractive asset class for investors hoping to benefit from equity upside combined with downside protection. They outperformed both bonds and equities in Q3.



[1] FTSE Global Convertible Composite index: Composite (calculated by LOIM) of 2 FTSE Convertible Indices: 2/3 FTSE Global Focus hedged and 1/3 FTSE Global Focus IG hedged, previously known as UBS.

Please read important information at the end of this document. Past performance is not a guarantee of future results.

Any reference to a specific company or security does not constitute a recommendation to buy, sell, hold or directly invest in the company or securities. It should not be assumed that the recommendations made in the future will be profitable or will equal the performance of the securities discussed in this document.

For use of recipient only, do not forward. Monthly publication of Lombard Odier Investment Managers.



PERFORMANCE IN FIGURES (AS AT 30 September 2024)

PERFORMANCE [1]	LO FUNDS – CONVERTIBLE Bond (n Eur)	INDEX HDGD IN EUR) [4]	MSCI WORLD (HDGD IN EUR)	PARTICIPATION IN THE Performance Of equities
2024 YTD	6.0%	6.2%	17.8%	0.34x
2023	5.6%	7.6%	21.0%	0.27x
2022	-14.3%	-15.5%	-17.9%	0.80x
2021	-2.7%	-0.9%	23.3%	-0.11x
2020	14.3%	16.0%	11.8%	1.21 x
2019	7.6%	8.1%	24.6%	0.31 x
2018	-6.5%	-5.6%	-9.4%	0.70 x
2017	3.7%	2.9%	16.8%	0.22 x
2016	-0.5%	0.8%	7.8%	N/A
2015	4.5%	3.3%	1.7%	2.56 x
2014	5.7%	3.9%	9.5%	0.60 x
2013	11.5%	11.2%	28.1%	0.41 x
2012	9.0%	10.4%	14.6%	0.62 x
2011	-3.7%	-3.3%	-5.7%	0.65 x
2010	6.8%	7.8%	8.5%	0.79 x
2009	18.8%	21.5%	24.9%	0.75 x
2008	-18.2%	-25.5%	-39.3%	0.46 x
2007	8.5%	6.1%	4.2%	2.01 x
2006	7.9%	12.0%	14.2%	0.55 x
2005	13.3%	4.0%	14.9%	0.89 x
Since launch (9 December 2002)		-		
Volatility (ex pos/ann) [2]	105.2%	-	-	
Duration	3.3	3.2		
Rho (Interest rate sensitivity)	-1.69%	-1.55%		
Avg maturity/distance to best	3.6yrs/3.5yrs	3.6yrs/3.4yrs		
Yield-to-maturity/best	-1.94%/-1.83%	-2.37%/-2.34%		
Current yield	1.3%	1.6%		
Modified yield [3]	0.6%	0.5%		
Premium	67%	28%		
Credit spread (bps)	176	163		
Bond floor	83%	85%		
Delta	56%	53%		
Gamma	0.79	0.92		
Beta	1.03	1.02		
Number of issues	155	241		
Number of underlyings	134	197		

[1] Net of fees

 [1] Net of nees
[2] 5 years annualised, based on daily performance
[3] Modified yield is the delta-adjusted average yield (using YTM and current yield)
[4] FTSE Global Convertible Composite index: Composite (calculated by LOIM) of 2 FTSE Convertible Indices: 2/3 FTSE Global Focus hedged and 1/3 FTSE Global Focus IG hedged, previously known as UBS.

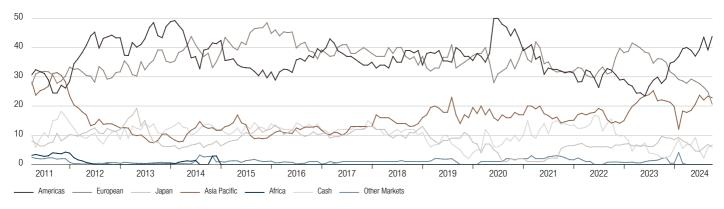
Please read important information at the end of this document. Past performance is not a guarantee of future results.

Any reference to a specific company or security does not constitute a recommendation to buy, sell, hold or directly invest in the company or securities. It should not be assumed that the recommendations made in the future will be profitable or will equal the performance of the securities discussed in this document.

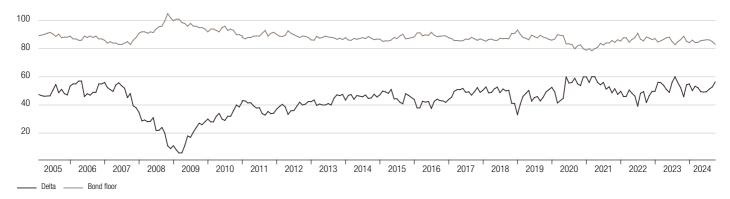
For use of recipient only, do not forward. Monthly publication of Lombard Odier Investment Managers.

17 - 96

REGIONAL WEIGHTINGS & CASH (IN %)



DELTA & BOND FLOOR SINCE 2005 (IN %)



FUND

-	AMERICAS	EUROPEAN	JAPAN	ASIA PACIFIC	OTHER MARKETS	EQUITY SENSITIVITY	% OF TOTAL SENSITIVITY
Basic Materials	0.4	0.0	0.3	1.5	0.0	2.2	4.7%
Communication Services	1.1	0.5	0.1	0.6	0.0	2.3	5.0%
Consumer Cyclical	1.8	1.3	0.3	4.9	0.0	8.3	17.6%
Consumer Non-Cyclical	0.0	0.1	0.0	0.0	0.0	0.1	0.3%
Energy	0.0	0.3	0.0	0.0	0.0	0.3	0.7%
Financial	1.8	0.4	0.1	1.2	0.0	3.4	7.3%
Industrial	2.8	2.5	0.5	0.9	0.0	6.7	14.2%
Pharmaceutical	2.9	0.4	0.0	0.1	0.0	3.4	7.3%
Property	2.8	1.3	0.2	0.0	0.0	4.2	9.1%
Technology	5.9	0.2	0.3	2.5	0.0	8.9	19.0%
Utilities	5.1	1.8	0.0	0.0	0.0	6.9	14.8%
Equity sensitivity	24.6	8.8	1.9	11.6	0.0	46.9	100.0%
% of total sensitivity	52.4%	18.8%	4.1%	24.7%	0.0%	100.0%	

Please read important information at the end of this document. Past performance is not a guarantee of future results.

Any reference to a specific company or security does not constitute a recommendation to buy, sell, hold or directly invest in the company or securities. It should not be assumed that the recommendations made in the future will be profitable or will equal the performance of the securities discussed in this document.

For use of recipient only, do not forward. Monthly publication of Lombard Odier Investment Managers.

BENCHMARK

	AMERICAS	EUROPEAN	JAPAN	ASIA PACIFIC	OTHER MARKETS	EQUITY SENSITIVITY	% OF TOTAL SENSITIVITY
Basic Materials	0.2	0.6	0.3	0.9	0.0	2.1	4.6%
Communication Services	1.1	0.7	0.0	0.5	0.0	2.3	5.2%
Consumer Cyclical	1.7	1.4	0.3	5.2	0.0	8.5	19.1%
Consumer Non-Cyclical	0.2	0.2	0.0	0.0	0.0	0.4	0.9%
Energy	0.1	0.4	0.0	0.0	0.0	0.5	1.1%
Financial	1.2	0.5	0.1	1.3	0.0	3.1	6.9%
Industrial	2.8	2.2	0.6	0.7	0.0	6.3	14.1%
Pharmaceutical	2.5	0.2	0.0	0.1	0.0	2.8	6.2%
Property	2.9	1.0	0.1	0.2	0.0	4.2	9.4%
Technology	5.7	0.2	0.1	0.9	0.0	6.9	15.4%
Utilities	7.1	0.5	0.0	0.0	0.0	7.6	17.0%
Equity sensitivity	25.5	7.8	1.6	9.7	0.0	44.7	100.0%
% of total sensitivity	57.1%	17.5%	3.7%	21.8%	0.0%	100.0%	

PORTFOLIO STRUCTURE

ТҮРЕ	WEIGHT IN PORTFOLIO	AVERAGE EQUITY EXPOSURE	AVERAGE BOND FLOOR	AVERAGE PREMIUM	AVERAGE YTB
Equities	0.0%				
Derivatives	1.6%				
Equity-linked names	10.5%	79%	72%	4%	-13.6%
Balanced names	57.6%	52%	80%	23%	-2.2%
Bond-linked names	20.7%	13%	97%	242%	3.7%
Credit names	3.0%	14%	96%	93%	2.3%
Fixed Income	0.0%				
Cash	6.7%				

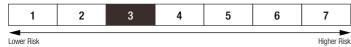
	CREDIT RATING
AAA	0.0%
AA	0.0%
A	10.3%
BBB	41.7%
BB	22.1%
В	17.7%
NR (Options)	1.6%
Cash	6.7%
Average rating	BBB-
Weighted average CS (bps)	176bps

MATURITY TO FIRST PUT	FINAL MATURITY
12.2%	11.1%
38.1%	25.2%
14.4%	16.8%
21.9%	24.3%
12.5%	19.9%
0.9%	2.7%
0.0%	0.0%
	3.45 years
-	12.2% 38.1% 14.4% 21.9% 12.5% 0.9%

Please read important information at the end of this document. Past performance is not a guarantee of future results.

Any reference to a specific company or security does not constitute a recommendation to buy, sell, hold or directly invest in the company or securities. It should not be assumed that the recommendations made in the future will be profitable or will equal the performance of the securities discussed in this document.

For use of recipient only, do not forward. Monthly publication of Lombard Odier Investment Managers.



The following risks may be materially relevant but may not always be adequately captured by the synthetic risk indicator and may cause additional loss:

Credit risk: A significant level of investment in debt securities or risky securities implies that the risk of, or actual, default may have a material impact on performance. The likelihood of this depends on the credit-worthiness of the issuers.

Operational risk and risks related to asset safekeeping: In specific circumstances, there may be a material risk of loss resulting from human error, inadequate or failed internal systems, processes or controls, or from external events.

Risks linked to the use of derivatives and financial techniques: Derivatives and other financial techniques used substantially to obtain, increase or reduce exposure to assets may be difficult to value, may generate leverage, and may not yield the anticipated results. All of this could be detrimental to fund performance.

Before taking any investment decision, please read the latest version of the prospectus, the articles of incorporation, the Key Information Documents (KIDs) and the latest annual report and semi-annual report. Please pay attention to the Appendix B "Risk Factors Annex" of the prospectus.

17 - 96

Incorporation of extra-financial risks into the investment decision process may result in underweighting of profitable investments from the sub-fund's investment universe and may also lead the management of the sub-fund to underweight investments that will continue to perform. Sustainability risks may lead to a significant deterioration in the financial profile, profitability or reputation of an underlying investment and may therefore have a significant impact on its market price or liquidity.

The Fund has been classified as a financial product subject to Article 8 of Regulation (EU) 2019/2088 on sustainability-related disclosures in the financial sector (the "SFDR"). The Fund promotes, among other characteristics, environmental or social characteristics, or a combination of those characteristics, provided that the companies in which the investments are made follow good governance practices.

IMPORTANT INFORMATION

This document is a **Marketing Communication** relating to **Lombard Odier Funds** and its **Sub-Fund ("LO Funds - Convertible Bond")** (altogether referred to as the "Fund"). This document is intended only for **Professional Investors** in the EU/EEA countries where the Fund is registered for distribution, within the meaning of the Markets in Financial Instruments Directive 2014/65/EU (MiFID) and is not intended for retail investors, nor for U.S. Persons as defined under Regulation S of the United States Securities Act of 1933, as amended.

This document is issued by **Lombard Odier Funds (Europe) S.A** (hereinafter the "Management Company"). The Management Company is authorised and regulated by the Commission de Surveillance du Secteur (the "CSSF") within the meaning of EU Directive 2009/65/EC and has its registered office at 291, Route d'Arlon, L-1150 Luxembourg. The Management Company is clustered within the Lombard Odier Investment Management Division ("LOIM") of Lombard Odier Group. LOIM is a trade name. The LOIM entities support in the preparation of this document and LOIM is a trade name. The Fund is authorized and regulated by the CSSF as a UCITS within the meaning of EU Directive 2009/65/EC, as amended.n

This document is the property of LOIM, is provided for information purposes only and is addressed for the recipient exclusively for its personal use. It may not be reproduced (in whole or in part), transmitted, modified, or used for any other purpose without the prior written permission of LOIM. It is not intended for distribution, publication, or used for any other purpose without the prior written permission of LOIM.

The contents of this document has not been reviewed by any regulatory authority in any jurisdictions and does not constitute an offer or a recommendation to subscribe for any securities or other financial instruments or products described herein.

It contains opinions of LOIM, as at the date of issue. These opinions and information contained herein in this document does not take into account all the specific circumstances of the addressee. Therefore, no representation is made that the investment strategies presented in this document are suitable or appropriate to the individual circumstances of any investors. Tax treatment depends on the individual circumstance of the investor and may be subject to change in the future. LOIM does not provide tax advice. Consequently, you must verify the above and all information provided in this document with the legal documents issued for the Fund or otherwise review it with your external tax advisors.

The information and analysis contained herein are based on sources believed to be reliable. While LOIM uses its best efforts to ensure that the content is created in good faith, with greatest care and with accuracy, it does not guarantee the timeliness, validity, reliability or completeness of the information contained in this document, neither does it warrant that the information is free from errors and omission not does it accept any liability for any loss or damage resulting from its use. All information and opinions as well as the prices indicated may change without notice. Particular contents of third parties are marked as such. LOIM assumes no liability for any indirect, incidental or consequential damages that are caused by or in connection with the use of such content.

The Source of the data has been mentioned wherever it was available. Unless otherwise stated, the data is prepared by LOIM.

An investment in the Fund is not suitable for all investors. The ownership of any investment decision(s) shall exclusively vest with the

investor. Investment must be done after analysing all possible risk factors and by exercising of independent discretion. The investor must particularly ensure the suitability of an investment as regards with his/her financial situation, risk profile and investment objectives investing. There can be no assurance that the Fund's investment objective will be achieved or that there will be a return on capital. Past or estimated performance is not necessarily indicative of future results and no assurance can be made that profits will be achieved, or that substantial losses will not be incurred. The investor bears the risk of losses in connection with any investment. The information contained in this document does not constitute any form of advice on any investment or related consequences of making any particular investment decision in any particular investment decision in any Fund. Each investor shall make his/her own appraisal of risk, goals, liquidity, taxes and other financial merit of his/her investment decisions. Views, opinions and estimates may change without notice and are based on a number of assumptions which may or may not eventuate or prove to be accurate. The scenarios presented are an estimate of future performance based on evidence from the past on how the value of this investment varies, and/or current market conditions and are not an exact indicator. What you will get will vary depending on how the market performs and how long you keep the investment/product.

17 - 96

Investments are subject to a variety of risks: The investments mentioned in this document may carry risks that are difficult to quantify and integrate into an investment assessment. In general, products such as equities, bonds, forex, or money market instruments bear risks, which are higher in the case of derivative, structured, and private equity products; these are aimed solely at investors who are able to understand their nature and characteristics and to bear their associated risks. On request, LOIM will be pleased to provide investors with more detailed information concerning risks associated with given instruments. The liquidity of an investment is subject to supply and demand. Some products may not have a well-established secondary market or in extreme market conditions may be difficult to value, resulting in price volatility and making it difficult to obtain a price to dispose of the asset.

Where the Fund is denominated in a currency other than an investor's base currency, changes in the rate of exchange may have an adverse effect on price and income. All performance figures reflect the reinvestment of interest and dividends and do not take account the commissions and costs incurred on the issue and redemption of shares/units; performance figures are estimated and unaudited. Net performance shows the performance net of fees and expenses for the relevant fund/share class over the reference period. This document does not contain personalised recommendations or advice and is not intended to substitute any professional advice on investment in financial products. Neither this marketing communication nor this document nor any part of it shall form the basis of, or be relied on in connection with, any contract to purchase or subscription to the Fund. Not all costs are listed in this document and the investor is recommended to refer to the Offering documents for more information.

The articles of association, the prospectus, the Key Information Document ("PRIIPS/KIDs"), and the subscription form are the only official Offering Documents of the Fund's shares (the "Offering Documents"). No party is authorised to provide information or make assurances that are not contained in the Offering Documents.

Access to documents in country of registrations:

The PRIIPS/KIDs are available in one of the official languages of your country and a Prospectus is available in English, French, German and

Italian . The PRIIPS/KIDs and the Prospectus together with the Articles of Incorporation and the last annual and semi-annual financial report are available on <u>www.loim.com</u> or can be requested free of charge at the registered office of the Fund or of the Management Company, from the distributors of the Fund or from the local representatives as mentioned below. These Offering Documents are provided for information and illustration and is not a contractually binding document or an information required by any legislative provisions and is not sufficient to take an investment decision.

Please refer to the prospectus and the PRIIPS/KIDs before making any final investment decisions. Before making an investment in the Fund, an investor should read the entire Offering Documents, and in particular the risk factors pertaining to an investment in the Fund, consider carefully the suitability of such investment to his/her particular circumstances and, where necessary, obtain independent professional advice in respect of **risks**, as well as any **legal, regulatory, credit, tax,** and **accounting consequences**.

LOIM recognises that conflicts of interest may exist as a consequence of the distribution of the Fund issued or managed by entities within the Lombard Odier Group. LOIM has a Conflict of Interests policy to identify and manage such conflicts of interest and a copy of this policy is available on https://am.lombardodier.com/home/asset-managementregulatory-disc.html.

A summary of investor's rights relating to regarding complaints and litigation is available in English on

https://am.lombardodier.com/home/asset-management-regulatory-disc.html.

This Fund is classified as Article 8 under the Regulation (EU) 2019/2088 of the European Parliament and of the Council of 27 November 2019 on Sustainability-Related Disclosures in the Financial Services Sector ("SFDR"). A Summary of the sustainable website product disclosure is available in English in the "Sustainability-related Disclosure" section of the website fund page on <u>"www loim com"</u>. Methodological limits: Assessment of sustainability risks is complex and may be based on ESG data which is difficult to obtain and incomplete, estimated, out of date or otherwise materially inaccurate. Even when identified, there can be no guarantee that these data will be correctly assessed.

A summary of the sustainable website entity level disclosure is available in English in the "Regulatory and voluntary" section of the website fund page on Regulatory Disclosures - Asset Management - Lombard Odier.

Limitation on Sale: The shares issued for this Fund may only be publicly offered or sold in countries in which such a public offer or sale is permitted. Therefore, unless the Management Company or representatives of the Management Company have filed an application with the local supervisory authorities and permission has been granted by the local supervisory authorities, and as long as no such application has been filed or no such permission granted by the supervisory authorities, this Fund does not represent an offer to buy investment shares.

Not for US Person: The Fund has not been registered pursuant to the 1933 United States Securities Act. This document is not intended for any "U.S. Person" as defined in Regulation S of the Act, as amended or pursuant to the 1940 United States Investment Company Act as amended and will not be registered pursuant to the 1940 United States Investment Company Act as amended, or pursuant to other US federal laws. Therefore, the shares will not be publicly offered or sold in the United States. Neither this document nor any copy thereof may be sent,

taken into, or distributed in the United States of America, any of its territories or possessions or areas subject to its jurisdiction, or to or for the benefit of a United States Person For this purpose, the term "United States Person" shall mean any citizen, national or resident of the United States of America, partnership organized or existing in any state, territory or possession of the United States or of any state, territory or possession thereof, or any estate or trust that is subject to United States Federal income tax regardless of the source of its income.

17 - 96

The Fund is currently notified for marketing into a number of jurisdictions. The Management Company may decide to terminate the arrangements made for the marketing of the Fund at any time using the process contained in Article 93a of the UCITS Directive.

When the Fund is registered in the following jurisdictions, it is represented by the following Representatives:

Austria. Representative: Erste Bank der österreichischen Sparkassen AG, Am Belvedere 1, 1100 Vienna, Supervisory Authority: Finanzmarktaufsicht (FMA).

Belgium. Financial services Provider: CACEIS Belgium S.A., Avenue du Port 86 C, b 320, 1000 Brussels, Supervisory Authority: Autorité des services et marchés financiers (FSMA).

France. Representative: CACEIS Bank, Rue Gabriel Péri 89-91, 92120 Montrouge, Supervisory Authority: Autorité des marchés financiers (AMF).

Germany. Representative: DekaBank Deutsche Girozentrale, Mainzer Landstraße 16, D-60325 Frankfurt am Main, Supervisory Authority: Bundesanstalt für Finanzdienstleistungsaufsicht (BaFin).

Finland. Finanssivalvonta (Fiva) - Financial Supervisory Authority (FIN-FSA), Snellmaninkatu 6, P.O. Box 103, FI – 00101 Helsinki, Finland; Website: http://www.finanssivalvonta.fi.

Italy. Paying Agents: Société Générale Securities Services S.p.A., Via Benigno Crespi, 19/A-MAC 2, 20159 Milano, State Street Bank International GmbH – Succursale Italia, Via Ferrante Aporti, 10, 20125 Milano, Banca Sella Holding S.p.A., Piazza Gaudenzio Sella, 1, 13900 Biella, All funds Bank, S.A.U., Milan Branch, Via Bocchetto 6, 20123 Milano, CACEIS Bank S.A., Italy Branch, Piazza Cavour 2, 20121 – Milano, Supervisory Authority: Banca d'Italia (BOI)/ConSob.

Liechtenstein. Representative, LGT Bank AG Herrengasse 12, 9490 Vaduz, Supervisory Authority: Finanzmarktaufsicht Liechtenstein ("FMA").

Luxembourg. Commission de Surveillance du Secteur Financier (CSSF), 291, route d'Arlon, L-1150 Luxembourg; www.cssf.lu.

Netherlands. Representative: Lombard Odier Funds (Europe) S.A. – Dutch Branch, Parklaan 26, 3016 BC Rotterdam, Supervisory Authority: Autoriteit Financiële Markten (AFM).

Norway. Supervisory Authority: Finanstilsynet (The Financial Supervisory Authority of Norway), P.O. Box 1187 Sentrum, Revierstredet 3, Oslo, Norway, NO - 0107; Website : http://www.finanstilsynet.no/en/. **Spain.** Representative: All funds Bank, S.A.U. C/de los Padres

Dominicos, 7, 28050, Madrid, Supervisory Authority: Comisión Nacional del Mercado de Valores (CNMV).

Sweden. Representative: SKANDINAVISKA ENSKILDA BANKEN AB (publ), Kungsträdgårdsgatan, SE-10640 Stockholm, Supervisory Authoriy: Finans Inspektionen (FI).

Switzerland. The Fund is intended for Professional Investors only and has not been approved by the Swiss Financial Market Supervisory Authority FINMA (Autorité fédérale de surveillance des marchés financiers) for distribution in or from Switzerland to non-qualified investors pursuant to Article 120 of the Swiss Collective Investment Scheme Act of 23 June 2023 (the "CISA"). This is an advertising

document. Representative: Lombard Odier Asset Management (Switzerland) SA, 6 av. Des Morgines, 1213 Petit-Lancy; Paying agent: Bank Lombard Odier & Co Ltd, 11 rue de la Corraterie, CH-1204 Geneva, Switzerland.

United Kingdom. Representative: Lombard Odier Asset Management (Europe) Limited, Queensberry House, 3 Old Burlington Street, London W1S3AB, Supervisory Authority: Financial Conduct Authority (FCA).

NOTICE TO RESIDENTS OF THE UNITED KINGDOM In the United Kingdom: This document is a financial promotion and has been approved for the purposes of Section 21 of the Financial Services and Markets Act 2000, by Lombard Odier Asset Management (Europe) Limited (FCA Firm number: 515393) at the date of the publishing. The Fund is a Recognised Scheme in the United Kingdom under the Financial Services & Markets Act 2000. Potential investors in the United Kingdom regulatory system will apply to an investment in the Fund and that compensation will not generally be available under the Financial Services Compensation Scheme. This document does not itself constitute an offer to provide discretionary or non-discretionary investment in compliance with applicable laws, rules and regulations.

UK regulation for the protection of retail clients in the UK and the compensation available under the UK Financial Services Compensation scheme does not apply in respect of any investment or services provided by an overseas person. The taxation position affecting UK investors is outlines in the Prospectus.

Important Information on Fund awards:

Morningstar: Morningstar Category: Morningstar assigns ratings based on comparisons of all funds within a specific Morningstar Category, rather than all funds in a broad asset class. The information contained herein is proprietary to Morningstar and/or its providers, may not be copied or distributed and is not warranted to be accurate, complete or timely. Neither Morningstar nor its content providers are not responsible for any damages or losses arising from any use of this information. For more information about the Morningstar Category:

https://www.morningstar.com/content/dam/marketing/shared/research/ methodology/771945_Morningstar_Rating_for_Funds_Methodology.pdf and http://www.morningstar.com

Morningstar stars: The star rating is based on risk-adjusted performance. A fund must have a record of more than three years. Star ratings are graded on a curve: the top 10% of funds receive five stars, the next 22.5% receive four stars, the middle 35% receive three stars, the next 22.5% receive two stars and the bottom 10% get one star. A rating alone is an insufficient basis for an investment decision. A rating is drawn for illustration purposes only and is subject to change. It is not a recommendation to invest in the Fund. It does not predict future performance of the Fund. There is no guarantee that the investment objective of the Fund will be reached.

For details regarding the star rating method:

https://www.morningstar.com/content/dam/marketing/shared/research/ methodology/771945_Morningstar_Rating_for_Funds_Methodology.pdf and www.morningstar.com. Morningstar is not responsible for any damages or losses arising from any use of this information.

Data Protection: You may be receiving this Communication because you have provided us your contact details. If this is the case, note that we may process your personal data for direct marketing purposes. For more information on Lombard Odier's data protection policy, please refer to www.lombardodier.com/privacy-policy. ©2024 Lombard Odier IM. All rights reserved.