

# LO Funds

# Asia Investment Grade Bond

### **Newsletter IM - Professional**

Regional Fixed Income • Fixed Income

30 November 2024

### **MARKET COMMENTARY**

The main event for November was the US presidential elections, which resulted in a victory for Donald Trump and Republican control of the House of Representatives and the Senate. That backdrop saw US risk assets do very well, with the S&P 500 up +5.9% in total return terms for the month, supported by ongoing strength in US economic data such as ISM and initial jobless claims numbers. US rates continued their march upwards as the 10y UST touched 4.48% over fears of inflationary overruns under the Trump administration, which resulted in some pricing out of cuts by the Fed into 2025. US rates calmed down over the end of the month as markets took comfort in Scott Bessent's (a macro hedge fund manager) nomination for the post of US Treasury Secretary. The 10yr Treasury yields were down over 20bps in the last week of the month, trading firmly in the 4.2-4.25% range.

We believe that there is a limit to the scale of further fiscal expansion in the US, as the administration comes to terms with refinancing their new additional debt at 4-5% coupons rather than 0-3% as during the 2010-2022 period. Nevertheless, domestic US growth will be higher – fuelled by tax cuts (new and extensions to existing policies) and deregulation. This will be accompanied by a shallower Fed rate-reduction path. In our renewed base case, we expect only two or three rate cuts by the end Dec 2025 (from the current 4.625% median rate), bringing the median Fed rate down to 3.875% or 4.125%. There is an increased likelihood that the Fed will adopt a wait-and-see attitude to the new administration's fiscal loosening policies and hence could pause its rate-cutting path by one to two quarters into 2025. In the longer term, however, we expect lower UST long-end yields (or at least not materially higher yields) on the basis that it would be fiscally unsustainable for the US to fund itself incrementally at higher new coupon yields (of up to 5%).

Amidst this backdrop, we expect China to be able to navigate the additional import tariffs and the resulting drag on growth through further domestic stimulus measures. All in all, we expect that they will be able

to achieve a GDP growth of 4.5-5%. Over the medium term, this acts as a forcing function for China to invest heavily into technological and energy self-sufficiency.

While Asia will need to contend with a stronger USD, most Asian economies are in the midst of a cyclical rebound in growth and so should be able to weather the headwind in their stride. As we look into next year, a normalisation in both the term premium and the resumption of the rate cut cycle should contribute to positive performance for the asset class.

### PORTFOLIO COMMENTARY

The LO Asia IG fund was up 0.32% over the month of November, slightly below the JACI IG benchmark at 0.56% over the same time. The YTD outperformance of the fund versus the index stood at 330bps (Fund YTD: 8.5% vs. Index YTD 5.2%) as at 11th December 2024.

Over the month, we added to Alibaba 10-year bonds via the new issue as we believe it has room to compress in the medium term once the supply has been absorbed. We also added exposure to Bangkok Bank (BBL) — a conservatively run bank in Thailand with over 20% market share via their Tier 2 in the 5y part of the curve, where we believe spread and rates compression potential is highest. We funded that by cutting tight Kyobo Life Insurance hybrid papers and similar tight bonds in the financials space.

The portfolio remains well anchored with a YTW of 5.8% with 139 issues and 91 credits. We continue to maintain a duration overweight (6.3 years) versus the benchmark at 4.7 years. We expect the strategy to remain fully invested and outperform from a total return and relative perspective given attractive carry and spread compression potential.

Thank you for your continued support.

### **NIVEDITA SUNIL**

On behalf of the LOIM Asia Fixed Income team

#### Please read important information at the end of this document. Past performance is not a quarantee of future results.

Any reference to a specific company or security does not constitute a recommendation to buy, sell, hold or directly invest in the company or securities. It should not be assumed that the recommendations made in the future will be profitable or will equal the performance of the securities discussed in this document.

For use of recipient only, do not forward. Monthly publication of Lombard Odier Investment Managers.

Newsletter · LO Funds - Asia Investment Grade Bond · Data as at 30 November 2024



### **FUND PERFORMANCE**

30.11.2024	Cumulative			Annualised		
Net performance in USD	Share class N [1]	Share class P [1]	JACI IG	Share class N [	1] Share class P [1]	JACI IG
YTD	8.39%	7.91%	5.10%			
1 month	0.32%	0.28%	0.56%			
3 months	0.69%	0.57%	0.31%			
1 year	12.92%	12.38%	7.93%	12.819	% 12.28%	7.87%
3 year	2.19%	0.73%	1.52%	0.729	% 0.24%	0.50%
Total return (since 04.12.2019)	10.85%	8.31%	8.67%	2.089	% 1.60%	1.67%

Source: LOIM. Note: Past performance is not a guarantee of future results.

[1] Dividend accumulated retail client share class (minimum investment: P share class: "EUR 3,000 or equivalent"), net performance in USD.
[2] Dividend accumulated institutional client share class (minimum investment: N share class: "CHF 1 million or equivalent"), net performance in USD. Return compounded monthly.

For further information please visit: https://www.lombardodier.com/funds.

# **FUND STATISTICS**

30.11.2024	LOF - Asia IG	Benchmark (JACI IG)
Yield to Worst	5.79%	5.02%
Average Coupon	5.21%	3.97%
Option-Adjusted Spread (bps)*	171	80
Modified Duration	6.3	4.6
Modified Duration (w cash)	6.3	-
Average Maturity	9.8	7.3
Number of Issuers	86	345
Number of Issues	131	1233
Average Rating*	BBB+	A- (S&P) / A3 (Moody's)
Unrated %**	6.9%	-
Total AuM	USD 316 mln	-

Benchmark statistics are calculated based on Bloomberg rather than JP Morgan data to be more comparable to the fund. \*Average rating includes LOIM shadow internal ratings. \*\*\*Unrated names receive a shadow rating from LOIM's credit analysts.

### PORTFOLIO INVESTMENT BUCKETS

	Weights	YTW	Duration	Spread
IG Corporate	46.8%	5.77%	6.5	162
IG: Asia-Pacific	36.9%	5.73%	6.1	157
IG: Rest of the World	5.9%	5.73%	8.5	161
Corporate Perpetuals	4.1%	6.15%	6.5	200
HY Corporate	0.0%	NA	NA	NA
IG Financials	41.1%	5.78%	4.7	186
Senior Financials	8.7%	5.70%	4.6	158
Bank Subordinate	19.7%	5.93%	4.2	209
Insurance Subordinate	12.6%	5.59%	5.4	170
IG Govt & Quasi-Govt	12.1%	5.95%	11.2	160
Quasi-Government	12.1%	5.95%	11.2	160
Government	0.0%	NA	NA	NA
All	100%	5.79%	6.3	171

<sup>\*</sup>Note that values do not include duration hedges or cash holdings. Figures are subjected to rounding differences.

### SUBORDINATE BOND BREAKDOWN

	Weights
Bank Tier 2	11.5%
Bank Additional Tier 1	8.3%
Insurance Subordinated	12.6%
Corporate Subordinated	1.7%
Total	34.0%

#### Please read important information at the end of this document. Past performance is not a guarantee of future results.

Any reference to a specific company or security does not constitute a recommendation to buy, sell, hold or directly invest in the company or securities. It should not be assumed that the recommendations made in the future will be profitable or will equal the performance of the securities discussed in this document.

For use of recipient only, do not forward. Monthly publication of Lombard Odier Investment Managers.

Newsletter · LO Funds - Asia Investment Grade Bond · Data as at 30 November 2024



## **TOP 10 COUNTRY WEIGHTS (%)**

Country	LOF - AIG	Benchmark (JACI IG)
Hong Kong	12.7%	11.6%
China	12.4%	34.0%
Australia	11.0%	0.0%
Japan	9.9%	0.0%
Indonesia	8.9%	13.3%
Saudi Arabia	7.1%	0.0%
Thailand	5.8%	1.8%
UK	5.6%	3.2%
South Korea	4.5%	16.8%
U.A.E	4.0%	0.0%

## **TOP 10 SECTOR WEIGHTS (%)**

Sector	LOF - AIG	Benchmark (JACI IG)
Banks	21.3%	16.5%
Insurance	14.4%	2.8%
Internet	7.9%	4.6%
Oil&Gas	7.2%	8.2%
Pipelines	5.2%	0.2%
Diversified Finan Serv	4.6%	7.5%
Engineering&Construction	4.0%	2.6%
Real Estate	4.0%	2.4%
Mining	3.7%	1.3%
Multi-National	2.6%	0.0%

### **TOP 20 ISSUERS**

Rank	Weighting	Issuer	Country	Sector
1	3.8%	NWS Holdings Ltd	Hong Kong	Engineering&Construction
2	3.3%	HSBC Holdings PLC	UK	Banks
3	3.2%	Greensaif Pipelines Bidco Sarl	Saudi Arabia	Pipelines
4	3.1%	Tencent Holdings Ltd	China	Internet
5	3.1%	First Abu Dhabi Bank PJSC	U.A.E	Banks
6	3.0%	Alibaba Group Holding Ltd	China	Internet
7	2.9%	FWD Group Holdings Ltd	Hong Kong	Insurance
8	2.5%	SK Hynix Inc	South Korea	Semiconductors
9	2.5%	Freeport Indonesia PT	Indonesia	Mining
10	2.3%	Standard Chartered PLC	UK	Banks
11	2.3%	Sands China Ltd	Macau	Lodging
12	2.2%	Bangkok Bank PCL	Thailand	Banks
13	2.2%	Macquarie Bank Ltd	Australia	Banks
14	2.1%	Asahi Mutual Life Insurance Co	Japan	Insurance
15	2.0%	Genting Malaysia Bhd	Malaysia	Entertainment
16	1.9%	Far East Horizon Ltd	China	Diversified Finan Serv
17	1.9%	Pertamina Persero PT	Indonesia	Oil&Gas
18	1.9%	Meituan	China	Internet
19	1.8%	Thai Oil PCL	Thailand	Oil&Gas
20	1.7%	Fukoku Mutual Life Insurance C	Japan	Insurance
Total	49.6%			

### **POSITION SIZING BUCKET**

	Number of issuers	Weights
Standard (< 1%)	49	27.5%
Conviction (1-2%)	22	32.1%
High Conviction (2-3%)	10	24.0%
Very High Conviction (> 3%)	5	16.5%

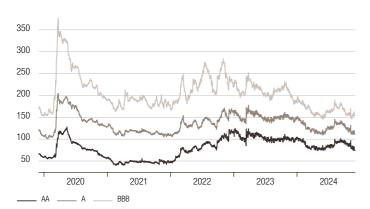
### Please read important information at the end of this document. Past performance is not a guarantee of future results.

Any reference to a specific company or security does not constitute a recommendation to buy, sell, hold or directly invest in the company or securities. It should not be assumed that the recommendations made in the future will be profitable or will equal the performance of the securities discussed in this document.

For use of recipient only, do not forward. Monthly publication of Lombard Odier Investment Managers.

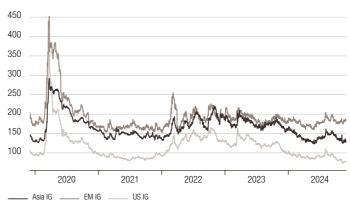


### **ASIA IG CREDIT SPREADS (USD)**



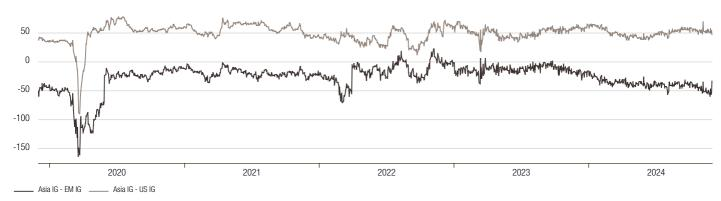
\*Indices used: JACI Z-Spread AA-JACIAAZW, A-JACIIAZW, BBB-JACIBBBL

# CREDIT SPREADS (ASIA IG, EM IG & US IG)



\*Spreads are not duration adjusted.

### RELATIVE CREDIT SPREADS (Asia IG vs EM & US IG)



\*Indices used: Asia IG - JACI Z-Spread (JACIIGZW), EM-EMBI Global IG Z-spread (JPSYIGZW), US-Bloomberg US Corporate IG OAS Spread (LUACTRUU Index). Spreads are not duration adjusted.

### **INDEX STATISTICS**

30.11.2024	Asia IG	EM IG	US IG
Yield to Worst	5.06%	5.50%	5.05%
Average Coupon	4.00%	4.52%	4.27%
Number of Issues	1233	549	8206
Option-Adjusted Spread (bps)*	80	185	77
Duration	4.8	7.8	6.9
Average Rating	A-/A3	A-/A3	A3/BAA1
Size	USD 790 bln	USD 732 bln	USD 7008 bln

Indices used: Asia IG - JACI IG, EM IG - JP Morgan EMBI Global IG (Sovereign Index), US IG - Bloomberg US Corporate IG. \*Z-Spread is used for EM IG OAS.

### **INVESTMENT TEAM**

SINGAPORE	Dhiraj Bajaj	+65 6305 7762	SINGAPORE	Kenneth Kwan	+65 6305 7750
SINGAPORE	Nivedita Sunil	+65 6305 8728	SINGAPORE	Janvi Sanghvi	+65 6305 7730
SINGAPORE	Poh Xiongwei	+65 6305 7769	SINGAPORE	Benedict Liew	+65 6305 8731

#### Please read important information at the end of this document. Past performance is not a guarantee of future results.

Any reference to a specific company or security does not constitute a recommendation to buy, sell, hold or directly invest in the company or securities. It should not be assumed that the recommendations made in the future will be profitable or will equal the performance of the securities discussed in this document.

For use of recipient only, do not forward. Monthly publication of Lombard Odier Investment Managers.



#### **RISK AND REWARD PROFILE**



The following risks may be materially relevant but may not always be adequately captured by the synthetic risk indicator and may cause additional loss:

**Credit risk:** A significant level of investment in debt securities or risky securities implies that the risk of, or actual, default may have a material impact on performance. The likelihood of this depends on the creditworthiness of the issuers.

Liquidity risk: Where a significant level of investment is made in financial instruments that may under certain circumstances have a relatively low level of liquidity, there is a material risk that the fund will not be able to transact at advantageous times or prices. This could reduce the fund's returns.

**Emerging market risk:** Significant investment in emerging markets may expose to difficulties when buying and selling investments. Emerging markets are also more likely to experience political uncertainty and investments held in these countries may not have the same protection as those held in more developed countries.

Before taking any investment decision, please read the latest version of the prospectus, the articles of incorporation, the Key Information Documents (KIDs) and the latest annual report and semi-annual report. Please pay attention to the Appendix B "Risk Factors Annex" of the prospectus.

Incorporation of extra-financial risks into the investment decision process may result in underweighting of profitable investments from the sub-fund's investment universe and may also lead the management of the sub-fund to underweight investments that will continue to perform. Sustainability risks may lead to a significant deterioration in the financial profile, profitability or reputation of an underlying investment and may therefore have a significant impact on its market price or liquidity.

The Fund has been classified as a financial product subject to Article 8 of Regulation (EU) 2019/2088 on sustainability-related disclosures in the financial sector (the "SFDR"). The Fund promotes, among other characteristics, environmental or social characteristics, or a combination of those characteristics, provided that the companies in which the investments are made follow good governance practices.



#### IMPORTANT INFORMATION

This document is a **Marketing Communication** relating to **Lombard Odier Funds** and its **Sub-Fund ("LO Funds - Asia Investment Grade Bond")** (altogether referred to as the "Fund"). This document is intended only for **Professional Investors** in the EU/EEA countries where the Fund is registered for distribution, within the meaning of the Markets in Financial Instruments Directive 2014/65/EU (MiFID) and is not intended for retail investors, nor for U.S. Persons as defined under Regulation S of the United States Securities Act of 1933, as amended.

This document is issued by **Lombard Odier Funds (Europe) S.A** (hereinafter the "Management Company"). The Management Company is authorised and regulated by the Commission de Surveillance du Secteur (the "CSSF") within the meaning of EU Directive 2009/65/EC and has its registered office at 291, Route d'Arlon, L-1150 Luxembourg. The Management Company is clustered within the Lombard Odier Investment Management Division ("LOIM") of Lombard Odier Group. LOIM is a trade name. The LOIM entities support in the preparation of this document and LOIM is a trade name. The Fund is authorized and regulated by the CSSF as a UCITS within the meaning of EU Directive 2009/65/EC, as amended.n

This document is the property of LOIM, is provided for information purposes only and is addressed for the recipient exclusively for its personal use. It may not be reproduced (in whole or in part), transmitted, modified, or used for any other purpose without the prior written permission of LOIM. It is not intended for distribution, publication, or used for any other purpose without the prior written permission of LOIM.

The contents of this document has not been reviewed by any regulatory authority in any jurisdictions and does not constitute an offer or a recommendation to subscribe for any securities or other financial instruments or products described herein.

It contains opinions of LOIM, as at the date of issue. These opinions and information contained herein in this document does not take into account all the specific circumstances of the addressee. Therefore, no representation is made that the investment strategies presented in this document are suitable or appropriate to the individual circumstances of any investors. Tax treatment depends on the individual circumstance of the investor and may be subject to change in the future. LOIM does not provide tax advice. Consequently, you must verify the above and all information provided in this document with the legal documents issued for the Fund or otherwise review it with your external tax advisors.

The information and analysis contained herein are based on sources believed to be reliable. While LOIM uses its best efforts to ensure that the content is created in good faith, with greatest care and with accuracy, it does not guarantee the timeliness, validity, reliability or completeness of the information contained in this document, neither does it warrant that the information is free from errors and omission not does it accept any liability for any loss or damage resulting from its use. All information and opinions as well as the prices indicated may change without notice. Particular contents of third parties are marked as such. LOIM assumes no liability for any indirect, incidental or consequential damages that are caused by or in connection with the use of such content.

The Source of the data has been mentioned wherever it was available. Unless otherwise stated, the data is prepared by LOIM.

An investment in the Fund is not suitable for all investors. The ownership of any investment decision(s) shall exclusively vest with the

investor. Investment must be done after analysing all possible risk factors and by exercising of independent discretion. The investor must particularly ensure the suitability of an investment as regards with his/her financial situation, risk profile and investment objectives investing. There can be no assurance that the Fund's investment objective will be achieved or that there will be a return on capital. Past or estimated performance is not necessarily indicative of future results and no assurance can be made that profits will be achieved, or that substantial losses will not be incurred. The investor bears the risk of losses in connection with any investment. The information contained in this document does not constitute any form of advice on any investment or related consequences of making any particular investment decision in any particular investment decision in any Fund. Each investor shall make his/her own appraisal of risk, goals, liquidity, taxes and other financial merit of his/her investment decisions. Views, opinions and estimates may change without notice and are based on a number of assumptions which may or may not eventuate or prove to be accurate. The scenarios presented are an estimate of future performance based on evidence from the past on how the value of this investment varies, and/or current market conditions and are not an exact indicator. What you will get will vary depending on how the market performs and how long you keep the investment/product.

Investments are subject to a variety of risks: The investments mentioned in this document may carry risks that are difficult to quantify and integrate into an investment assessment. In general, products such as equities, bonds, forex, or money market instruments bear risks, which are higher in the case of derivative, structured, and private equity products; these are aimed solely at investors who are able to understand their nature and characteristics and to bear their associated risks. On request, LOIM will be pleased to provide investors with more detailed information concerning risks associated with given instruments. The liquidity of an investment is subject to supply and demand. Some products may not have a well-established secondary market or in extreme market conditions may be difficult to value, resulting in price volatility and making it difficult to obtain a price to dispose of the asset.

Where the Fund is denominated in a currency other than an investor's base currency, changes in the rate of exchange may have an adverse effect on price and income. All performance figures reflect the reinvestment of interest and dividends and do not take account the commissions and costs incurred on the issue and redemption of shares/units; performance figures are estimated and unaudited. Net performance shows the performance net of fees and expenses for the relevant fund/share class over the reference period. This document does not contain personalised recommendations or advice and is not intended to substitute any professional advice on investment in financial products. Neither this marketing communication nor this document nor any part of it shall form the basis of, or be relied on in connection with, any contract to purchase or subscription to the Fund. Not all costs are listed in this document and the investor is recommended to refer to the Offering documents for more information.

The articles of association, the prospectus, the Key Information Document ("PRIIPS/KIDs"), and the subscription form are the only official Offering Documents of the Fund's shares (the "Offering Documents"). No party is authorised to provide information or make assurances that are not contained in the Offering Documents.

#### Access to documents in country of registrations:

The PRIIPS/KIDs are available in one of the official languages of your country and a Prospectus is available in English, French, German and

17 96

Italian . The PRIIPS/KIDs and the Prospectus together with the Articles of Incorporation and the last annual and semi-annual financial report are available on <a href="www.loim.com">www.loim.com</a> or can be requested free of charge at the registered office of the Fund or of the Management Company, from the distributors of the Fund or from the local representatives as mentioned below. These Offering Documents are provided for information and illustration and is not a contractually binding document or an information required by any legislative provisions and is not sufficient to take an investment decision.

Please refer to the prospectus and the PRIIPS/KIDs before making any final investment decisions. Before making an investment in the Fund, an investor should read the entire Offering Documents, and in particular the risk factors pertaining to an investment in the Fund, consider carefully the suitability of such investment to his/her particular circumstances and, where necessary, obtain independent professional advice in respect of **risks**, as well as any **legal**, **regulatory**, **credit**, **tax**, and **accounting consequences**.

LOIM recognises that conflicts of interest may exist as a consequence of the distribution of the Fund issued or managed by entities within the Lombard Odier Group. LOIM has a Conflict of Interests policy to identify and manage such conflicts of interest and a copy of this policy is available on https://am.lombardodier.com/home/asset-management-regulatory-disc.html.

A summary of investor's rights relating to regarding complaints and litigation is available in English on

https://am.lombardodier.com/home/asset-management-regulatory-disc.html.

This Fund is classified as Article 8 under the Regulation (EU) 2019/2088 of the European Parliament and of the Council of 27 November 2019 on Sustainability-Related Disclosures in the Financial Services Sector ("SFDR"). A Summary of the sustainable website product disclosure is available in English in the "Sustainability-related Disclosure" section of the website fund page on "www loim com". Methodological limits: Assessment of sustainability risks is complex and may be based on ESG data which is difficult to obtain and incomplete, estimated, out of date or otherwise materially inaccurate. Even when identified, there can be no quarantee that these data will be correctly assessed.

A summary of the sustainable website entity level disclosure is available in English in the "Regulatory and voluntary" section of the website fund page on Regulatory Disclosures - Asset Management - Lombard Odier.

Limitation on Sale: The shares issued for this Fund may only be publicly offered or sold in countries in which such a public offer or sale is permitted. Therefore, unless the Management Company or representatives of the Management Company have filed an application with the local supervisory authorities and permission has been granted by the local supervisory authorities, and as long as no such application has been filed or no such permission granted by the supervisory authorities, this Fund does not represent an offer to buy investment shares.

Not for US Person: The Fund has not been registered pursuant to the 1933 United States Securities Act. This document is not intended for any "U.S. Person" as defined in Regulation S of the Act, as amended or pursuant to the 1940 United States Investment Company Act as amended and will not be registered pursuant to the 1940 United States Investment Company Act as amended, or pursuant to other US federal laws. Therefore, the shares will not be publicly offered or sold in the United States. Neither this document nor any copy thereof may be sent,

taken into, or distributed in the United States of America, any of its territories or possessions or areas subject to its jurisdiction, or to or for the benefit of a United States Person For this purpose, the term "United States Person" shall mean any citizen, national or resident of the United States of America, partnership organized or existing in any state, territory or possession of the United States of America, a corporation organized under the laws of the United States or of any state, territory or possession thereof, or any estate or trust that is subject to United States Federal income tax regardless of the source of its income.

The Fund is currently notified for marketing into a number of jurisdictions. The Management Company may decide to terminate the arrangements made for the marketing of the Fund at any time using the process contained in Article 93a of the UCITS Directive.

When the Fund is registered in the following jurisdictions, it is represented by the following Representatives:

**Austria.** Representative: Erste Bank der österreichischen Sparkassen AG, Am Belvedere 1, 1100 Vienna, Supervisory Authority: Finanzmarktaufsicht (FMA).

**Belgium.** Financial services Provider: CACEIS Belgium S.A., Avenue du Port 86 C, b 320, 1000 Brussels, Supervisory Authority: Autorité des services et marchés financiers (FSMA).

**France.** Representative: CACEIS Bank, Rue Gabriel Péri 89-91, 92120 Montrouge, Supervisory Authority: Autorité des marchés financiers (AMF)

**Germany.** Representative: DekaBank Deutsche Girozentrale, Mainzer Landstraße 16, D-60325 Frankfurt am Main, Supervisory Authority: Bundesanstalt für Finanzdienstleistungsaufsicht (BaFin).

**Finland.** Finanssivalvonta (Fiva) - Financial Supervisory Authority (FIN-FSA), Snellmaninkatu 6, P.O. Box 103, FI – 00101 Helsinki, Finland; Website: http://www.finanssivalvonta.fi.

Italy. Paying Agents: Société Générale Securities Services S.p.A., Via Benigno Crespi, 19/A-MAC 2, 20159 Milano, State Street Bank International GmbH — Succursale Italia, Via Ferrante Aporti, 10, 20125 Milano, Banca Sella Holding S.p.A., Piazza Gaudenzio Sella, 1, 13900 Biella, All funds Bank, S.A.U., Milan Branch, Via Bocchetto 6, 20123 Milano, CACEIS Bank S.A., Italy Branch, Piazza Cavour 2, 20121 — Milano, Supervisory Authority: Banca d'Italia (BOI)/ConSob.

**Liechtenstein.** Representative, LGT Bank AG Herrengasse 12, 9490 Vaduz, Supervisory Authority: Finanzmarktaufsicht Liechtenstein ("FMA").

**Luxembourg.** Commission de Surveillance du Secteur Financier (CSSF), 291, route d'Arlon, L-1150 Luxembourg; www.cssf.lu.

**Netherlands.** Representative: Lombard Odier Funds (Europe) S.A. – Dutch Branch, Parklaan 26, 3016 BC Rotterdam, Supervisory Authority: Autoriteit Financiële Markten (AFM).

Norway. Supervisory Authority: Finanstilsynet (The Financial Supervisory Authority of Norway), P.O. Box 1187 Sentrum, Revierstredet 3, Oslo, Norway, NO - 0107; Website: http://www.finanstilsynet.no/en/. Spain. Representative: All funds Bank, S.A.U. C/de los Padres Dominicos, 7, 28050, Madrid, Supervisory Authority: Comisión Nacional del Mercado de Valores (CNMV).

**Sweden.** Representative: SKANDINAVISKA ENSKILDA BANKEN AB (publ), Kungsträdgårdsgatan, SE-10640 Stockholm, Supervisory Authoriy: Finans Inspektionen (FI).

**Switzerland.** The Fund is intended for Professional Investors only and has not been approved by the Swiss Financial Market Supervisory Authority FINMA (Autorité fédérale de surveillance des marchés financiers) for distribution in or from Switzerland to non-qualified investors pursuant to Article 120 of the Swiss Collective Investment Scheme Act of 23 June 2023 (the "CISA") . This is an advertising



document. Representative: Lombard Odier Asset Management (Switzerland) SA, 6 av. Des Morgines, 1213 Petit-Lancy; Paying agent: Bank Lombard Odier & Co Ltd, 11 rue de la Corraterie, CH-1204 Geneva. Switzerland.

**United Kingdom.** Representative: Lombard Odier Asset Management (Europe) Limited, Queensberry House, 3 Old Burlington Street, London W1S3AB, Supervisory Authority: Financial Conduct Authority (FCA).

NOTICE TO RESIDENTS OF THE UNITED KINGDOM In the United Kingdom: This document is a financial promotion and has been approved for the purposes of Section 21 of the Financial Services and Markets Act 2000, by Lombard Odier Asset Management (Europe) Limited (FCA Firm number: 515393) at the date of the publishing. The Fund is a Recognised Scheme in the United Kingdom under the Financial Services & Markets Act 2000. Potential investors in the United Kingdom are advised that none of the protections afforded by the United Kingdom regulatory system will apply to an investment in the Fund and that compensation will not generally be available under the Financial Services Compensation Scheme. This document does not itself constitute an offer to provide discretionary or non-discretionary investment management or advisory services, otherwise than pursuant to an agreement in compliance with applicable laws, rules and regulations.

UK regulation for the protection of retail clients in the UK and the compensation available under the UK Financial Services Compensation scheme does not apply in respect of any investment or services provided by an overseas person. The taxation position affecting UK investors is outlines in the Prospectus.

#### Important Information on Fund awards:

Morningstar: Morningstar Category: Morningstar assigns ratings based on comparisons of all funds within a specific Morningstar Category, rather than all funds in a broad asset class. The information contained herein is proprietary to Morningstar and/or its providers, may not be

copied or distributed and is not warranted to be accurate, complete or timely. Neither Morningstar nor its content providers are not responsible for any damages or losses arising from any use of this information. For more information about the Morningstar Category:

https://www.morningstar.com/content/dam/marketing/shared/research/methodology/771945\_Morningstar\_Rating\_for\_Funds\_Methodology.pdf and http://www.morningstar.com

Morningstar stars: The star rating is based on risk-adjusted performance. A fund must have a record of more than three years. Star ratings are graded on a curve: the top 10% of funds receive five stars, the next 22.5% receive four stars, the middle 35% receive three stars, the next 22.5% receive two stars and the bottom 10% get one star. A rating alone is an insufficient basis for an investment decision. A rating is drawn for illustration purposes only and is subject to change. It is not a recommendation to invest in the Fund. It does not predict future performance of the Fund. There is no guarantee that the investment objective of the Fund will be reached.

For details regarding the star rating method:

https://www.morningstar.com/content/dam/marketing/shared/research/methodology/771945\_Morningstar\_Rating\_for\_Funds\_Methodology.pdf and www.morningstar.com. Morningstar is not responsible for any damages or losses arising from any use of this information.

**Data Protection:** You may be receiving this Communication because you have provided us your contact details. If this is the case, note that we may process your personal data for direct marketing purposes. For more information on Lombard Odier's data protection policy, please refer to www.lombardodier.com/privacy-policy.

©2024 Lombard Odier IM. All rights reserved.