DNCA INVEST

GLOBAL CONVERTIBLES

GLOBAL CONVERTIBLE BONDS



Investment objective

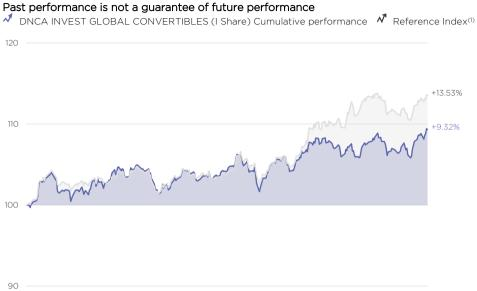
The investment objective of DNCA Invest-Global Convertibles (the "Sub-Fund") is to outperform the Index over the recommended minimum investment period of 4 years by investing in global convertible bonds markets. Investors' attention is drawn to the fact that the management style is discretionary and integrates environmental, social / societal and governance (ESG) criteria.

To achieve its investment objective, the investment strategy is based on active discretionary management.

Financial characteristics

NAV (€) Net assets (€M)	121.80 38
Delta Average vield	57% -3.15%
Average premium	46.54%
Average modified duration	3.71
Average maturity (years)	3.95
Number of lines	101
Average rating	BB+

Performance (from 01/12/2023 to 31/01/2025)



90 —							
Dec-23	Feb-24	Apr-24	Jun-24	Aug-24	Oct-24	Dec-24	
(1)Refinitiv Con	vertibles Glob	al Focus Hedg	jed (EUR) Inde	×			

Annualised performances and volatilities (%)

			1 year	Since inception
l Share			+7.89	+7.91
Reference Index			+10.82	+11.46
I Share - volatility			6.04	6.18
Reference Index - volatility			5.88	5.87
Cumulative performances (%)				
	1 month 3	months	YTD	1 year
I Share	+2.75	+3.17	+2.75	+7.89
Reference Index	+2.07	+3.57	+2.07	+10.82
Calendar year performances (%)				
				2024
I Share Reference Index The performances are calculated net of any fees by	DNCA FINANCE.			+2.58 +6.94

Risk indicator



Synthetic risk indicator according to PRIIPS. 1 corresponds to the lowest level and 7 to the highest

	1 year	inception
Sharpe Ratio	0.66	0.70
Tracking error	3.04%	3.01%
Correlation coefficient	0.87	0.88
Information Ratio	-0.95	-1.18
Beta	0.89	0.92

Main risks: risk relating to discretionary management, interest-rate risk, credit risk, risk of capital loss, liquidity risk, risk related to investments in emerging markets, equity risk, risk related to exchange rate, specific risks associated with OTC derivative transactions, counterparty risk, bond Connect programme risk, risk of securities rated below Investment Grade or unrated securities, sustainability risk, ESG risk

Data as of 31 January 2025 1/7

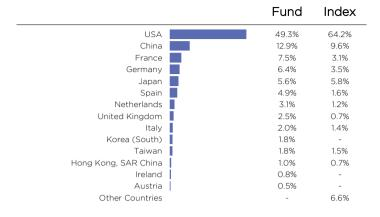




Main positions+

	Weight
Alibaba Group Holding Ltd 0.5% 2031 CV	4.08%
LEG Properties BV 1% 2030 CV	2.65%
Akamai Technologies Inc 1.13% 2029 CV	2.61%
Snowflake Inc 0% 2029 CV	2.29%
Ping An Insurance Group Co of China Ltd 0.88% 2029 CV	2.00%
Cellnex Telecom SA 0.5% 2028 CV	1.91%
JD,com Inc 0.25% 2029 CV	1.87%
TUI AG 1.95% 2031 CV	1.81%
Uber Technologies Inc 0.88% 2028 CV	1.81%
SPIE SA 2% 2028 CV	1.76%
	22.79%

Country breakdown



Maturity breakdown

riaturity breaku	O 4411				
	Weig	ht (%)	Modified duration		
	Fund	Index	Fund	Index	
< 1 year	4.3%	12.1%	0.0	0.1	
1 - 2 years	10.2%	14.3%	0.1	0.2	
2 - 3 years	13.1%	15.7%	0.3	0.4	
3 - 4 years	17.1%	15.1%	0.6	0.5	
4 - 5 years	21.1%	21.4%	0.9	0.9	
> 5 years	31.1%	21.1%	1.7	1.1	

Sector breakdown (ICB)

	Fund	Index
Technology	29.7%	21.0%
Industrial Goods and Services	11.1%	8.8%
Health Care	7.1%	10.1%
Retail	7.0%	5.8%
Travel and Leisure	6.6%	9.9%
Telecommunications	5.8%	4.6%
Energy	4.4%	2.4%
Construction and Materials	4.4%	1.1%
Automobiles and Parts	3.8%	4.0%
Real Estate	3.7%	4.8%
Consumer Products and Services	3.2%	4.4%
Insurance	2.0%	2.1%
Utilities	1.7%	10.4%
Media	1.6%	1.3%
Financial Services	1.3%	5.1%
Chemicals	1.3%	0.4%
Banks	1.0%	0.8%
Basic Resources	1.0%	2.3%
Food, Beverage and Tobacco	0.8%	1.0%
Cash and equivalents	2.4%	N/A

Rating breakdown

	Fund	Index
A	5.9%	12.0%
BBB	10.3%	8.2%
BB	7.9%	5.8%
< BB	3.7%	4.3%
NR	72.2%	69.7%

Changes to portfolio holdings*

In: Bechtle AG 2% 2030 CV, Citigroup Global Markets Holdings Inc/United States 0.8% 2030 CV (4.1) and Lumentum Holdings Inc 0.5% 2028 CV (4.8)

Out: Basic-Fit NV 1.5% 2028 CV (4)

^{*}The figure between brackets represents the issuer's 'responsibility' score. Please refer to the Internal Extra-financial analysis page for the analysis methodology.





Delta

	Fund	Index
Delta	56.8%	53.1%
Effective delta	45.8%	42.3%
Input spread	167.5	172.6
Implicite spread	100.2	99.3

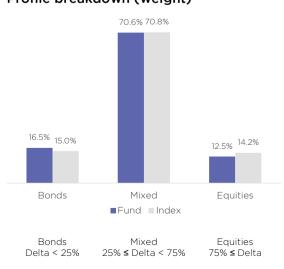
Main deltas

	%
Amadeus IT Group SA 1.5% 2025 CV	100.0%
Palo Alto Networks Inc 0.38% 2025 CV	100.0%
Safran SA 0% 2028 CV	89.0%
SK Hynix Inc 1.75% 2030 CV	87.0%
Terawulf Inc 2.75% 2030 CV	86.6%
Zscaler Inc 0.13% 2025 CV	86.5%
Merit Medical Systems Inc 3% 2029 CV	85.6%
Snowflake Inc 0% 2029 CV	80.6%
Zillow Group Inc 2.75% 2025 CV	80.0%
Liberty Media Corp-Liberty Formula One 2.25% 2027 CV	78.9%

Profile breakdown (delta contribution)



Profile breakdown (weight)



Delta contribution per country

•	Delta		Effective delta	
	Fund	Index	Fund	Index
USA	27.8%	34.5%	22.0%	27.5%
China	7.3%	6.0%	5.7%	4.5%
France	3.7%	1.9%	3.0%	1.7%
Germany	3.1%	1.1%	2.0%	0.8%
Spain	2.2%	1.0%	1.8%	0.9%
Japan	2.1%	2.6%	1.6%	2.2%
United Kingdom	1.4%	0.3%	1.0%	0.2%
Netherlands	1.3%	0.3%	1.0%	0.2%
Korea (South)	0.8%	-	0.8%	-
Hong Kong, SAR China	0.8%	0.4%	0.7%	0.3%
Italy	0.7%	0.5%	0.6%	0.4%
Taiwan	0.3%	0.5%	0.2%	0.4%
Ireland	0.3%	-	0.3%	-
Austria	0.1%	-	0.0%	-
Singapore	-	1.2%	-	1.1%
Australia	-	0.6%	-	0.5%
Cayman Islands	-	0.6%	-	0.4%
British Virgin Islands	-	0.5%	-	0.4%
Canada	-	0.3%	-	0.2%
South Africa	-	0.3%	-	0.3%
Sweden	-	0.2%	-	0.2%
Bermuda	-	0.1%	-	0.1%
Luxembourg	-	0.1%	-	0.1%
Mexico	-	0.0%	-	0.0%
Belgium	-	0.0%	-	0.0%
Israel	-	0.0%	-	0.0%
Cash and equivalents	5.0%	-	5.2%	-

Delta contribution per sector

	Delta		Effectiv	/e delta
	Fund	Index	Fund	Index
Technology	16.5%	11.4%	13.0%	9.2%
Industrial Goods and Services	6.1%	4.6%	4.9%	3.7%
Retail	4.7%	3.9%	3.6%	2.9%
Health Care	4.0%	5.1%	3.2%	3.9%
Travel and Leisure	3.7%	5.4%	3.0%	4.5%
Telecommunications	2.5%	2.7%	1.8%	2.0%
Construction and Materials	2.2%	0.7%	1.9%	0.6%
Real Estate	1.9%	1.8%	1.5%	1.4%
Energy	1.7%	1.1%	1.3%	0.8%
Consumer Products and Services	1.7%	2.3%	1.2%	1.7%
Automobiles and Parts	1.5%	1.9%	0.9%	1.3%
Insurance	1.5%	1.5%	1.2%	1.1%
Media	1.0%	0.9%	0.9%	0.8%
Financial Services	0.8%	2.9%	0.7%	2.3%
Utilities	0.7%	4.8%	0.7%	4.1%
Banks	0.4%	0.5%	0.3%	0.4%
Food, Beverage and Tobacco	0.3%	0.4%	0.3%	0.3%
Chemicals	0.3%	0.2%	0.2%	0.1%
Basic Resources	0.2%	1.3%	0.1%	1.0%
Cash and equivalents	5.0%	-	5.2%	-

Dolta

Effective delta

^{*}The figure between brackets represents the issuer's 'responsibility' score. Please refer to the Internal Extra-financial analysis page for the analysis methodology.

GLOBAL CONVERTIBLE BONDS



Portfolio managers comments

European equity indices are doing well at the start of the year, buoyed so far by positive macroeconomic projections from investors. The month was marked by the inauguration of Donald J. Trump as the 47th President of the United States. In the wake of this, he signed a number of executive orders in line with his campaign promises. On the trade front, President Trump wasted no time in threatening 25% tariffs on Canadian and Mexican products. Trump also threatened the EU with tariffs, arguing that trade was far too imbalanced between the two states. On the monetary front, there were no surprises: the European and US central banks delivered what was widely expected by the market, namely a 25bp cut for the ECB and unchanged rates for the Fed. In China, the authorities unveiled a consumer stimulus plan and a stock market support program. Nevertheless, these plans had difficulty convincing market operators, who also penalized macroeconomic figures (manufacturing and non-manufacturing PMIs) which came in below expectations.

In this environment, the primary market was relatively quiet at \$2.7 billion. The portfolio subscribed to the placement of Citi's Airbus exchangeable bond, maturing in 2030. This stock, correctly priced, provides an interesting diversification in a sector already well represented in the portfolio. On the secondary front, we strengthened our positions in Bill.com, Nutanix, Cloudflare, Seagate, Datadog and TUI. Profits were taken on JD.com, Shift4, Synaptics, Uber, BESI, Saipem and SBI

Over the month of January, the fund posted a performance of 2.75% versus 2.07%mark for its benchmark index, the Refinitiv Global Focus Hedged CB (EUR). The valuation of global convertible bonds rose over the month, despite already high levels in certain regions such as the USA and Japan. Convertible bonds confirmed their recovery by capitalizing on three of their performance drivers. Certain bubbles are deflating, and the long-awaited rebound in European equities is taking shape. In addition, the spread to the small- and mid-cap segment should materialize over the coming months, to the benefit of the global convertible segment, which is strongly correlated to it. The fund has a balanced positioning, with a delta close to 55% and a current yield of 1.1%.

Text completed on 13/02/2025.



Jean-Paul Ing, CFA



Denis Passot



Félix Haron, CFA

GLOBAL CONVERTIBLE BONDS



Administrative information

Name: DNCA INVEST Global Convertibles ISIN code (Share I): LU2595402327

SFDR classification: Art.8 Inception date: 01/12/2023

Investment horizon: Minimum 4 years

Currency: Euro

Country of domicile: Luxembourg

Legal form: SICAV

Reference Index: Refinitiv Convertibles Global Focus Hedged (EUR) Index

Valuation frequency: Daily

Management company: DNCA Finance

Portfolio Managers: Jean-Paul ING, CFA Denis PASSOT Félix HARON, CFA

Minimum investment: 200,000 EUR

Subscription fees: - max Redemption fees: -Management fees: 0.90%

Ongoing charges as of 31/12/2023: 1.10% Performance fees: 20% of the positive performance net of any fees above the index: Refinitiv Convertibles Global Focus Hedged (EUR) Index

Custodian: BNP Paribas - Luxembourg

Branch Settlement:

Cut off: 12:00 Luxembourg time

Legal information

This is an advertising communication. Please refer to the Fund's Prospectus and Key Information Document before making any final investment decision. This document is a promotional document for use by nonprofessional clients within the meaning of the MIFID II Directive. This document is a simplified presentation tool and does not constitute an offer to subscribe or investment advice. The information presented in this document is the property of DNCA Finance. It may not be distributed to third parties without the prior consent of DNCA Finance. The tax treatment depends on the situation of each, is the responsibility of the investor and remains at his expense. The Document d'Informations Clés and the Prospectus must be given to the investor, who must read them prior to any subscription. All the regulatory documents of the sub-fund are available free of charge on the website of the management company www.dnca-investments.com or on written request to dnca@dnca-investments.com or directly to the registered office of the company 19, Place Vendôme - 75001 Paris. Investments in the sub-fund entail risks, in particular the risk of loss of capital resulting in the loss of all or part of the amount initially invested. DNCA Finance may receive or pay a fee or retrocession in relation to the sub-fund(s) presented. DNCA Finance shall in no event be liable to any person for any direct, indirect or consequential loss or damage of any kind whatsoever resulting from any decision made on the basis of information contained in this document. This information is provided for information purposes only, in a simplified manner and may change over time or be modified at any time without notice.

Past performance is not a reliable indicator of future performance.

Sub-fund of DNCA INVEST Investment company with variable capital (SICAV) under Luxembourg law in the form of a Société Anonyme - domiciled at 60 Av. J.F. Kennedy - I -1855 Luxembourg. It is authorised by the Commission de Surveillance du Secteur Financier (CSSF) and subject to the provisions of Chapter 15 of the Law of 17 December 2010.

DNCA Finance is a limited partnership (Société en Commandite Simple) approved by the Autorité des Marchés Financiers (AMF) as a portfolio management company under number GP00-030 and governed by the AMF's General Regulations, its doctrine and the Monetary and Financial Code. DNCA Finance is also a Non-Independent Investment Advisor within the meaning of the MIFID II Directive, DNCA Finance - 19 Place Vendôme-75001 Paris - e-mail: dnca@dnca-investments.com - tel: +33 (0)1 58 62 55 00 - website: www.dncainvestments.com

Any complaint may be addressed, free of charge, either to your usual contact (within DNCA Finance or within a delegate of DNCA Finance), or directly to the Head of Compliance and Internal Control (RCCI) of DNCA Finance by writing to the company's head office (19 Place Vendôme, 75001 Paris, France). In the event of persistent disagreement, you may have access to mediation. The list of out-of-court dispute resolution bodies and their contact details according to your country and/or that of the service provider concerned can be freely consulted by following the link https://finance.ec.europa.eu/consumer-finance-and-payments/retailfinancial-services/financial-dispute-resolution-network-fin-net/members-fin-net-country fr.

A summary of investors' rights is available in English at the following link: https://www.dncainvestments.com/en/regulatory-information

This product promotes environmental or social characteristics, but does not have as its objective a sustainable investment. It might invest partially in assets that have a sustainable objective, for instance qualified as sustainable according to the EU classification.

This product is subject to sustainability risks as defined in the Regulation 2019/2088 (article 2(22)) by environmental, social or governance event or condition that, if it occurs, could cause an actual or a potential material negative impact on the value of the investment.

If the portfolio investment process can incorporate ESG approach, the portfolio's investment objective is not primarily to mitigate this risk. The sustainability risk management policy is available on the website of the Management Company.

The reference benchmark as defined in the Regulation 2019/2088 (article 2(22)) does not intend to be consistent with the environmental or social characteristics promoted by the fund.

Glossary

Beta. Measures the average extent to which a fund moves relative to the broader market. The beta of a market is 1. A fund with a beta of more than 1 moves on average to a greater extent than the market. A fund with a beta of less than 1 moves on average to a lesser extent. If beta is a minus number, it is likely that the stock and the market move in opposite directions.

Correlation coefficient. The correlation coefficient is a measure of correlation. It is used to determine the relationship between two assets over a given period. A positive coefficient means that the two assets move in the same direction. Conversely, a negative coefficient means that the assets move in the opposite direction. The correlation or decorrelation can be more or less strong and varies between -1 and 1.

Dividend yield. Annual dividends per share / Price per share EV (Enterprise Value). Market value of common stock + market value of preferred equity + market value of debt + minority interest - cash and investments.

ND/EBITDA (Net Debt / EBITDA). A measurement of leverage, calculated as a company's interest-bearing liabilities minus cash or cash equivalents, divided by its EBITDA. The net debt to EBITDA ratio is a debt ratio that shows how many years it would take for a company to pay back its debt if net debt and EBITDA are held constant.

P/B. The Price to Book Ratio is the ratio of the market value of equity (market capitalisation) to its book value. It is used to compare the market valuation of a company with its book

P/CF (Share price/Cash Flow per Share). The price-to-cash-flow ratio is an indicator of a stock's valuation.

PER (Price Earnings Ratio). A company's share price divided by the amount of profits it makes for each share in a 12-month period. PE ratios are normally calculated on the base of all the profit made in the period, whether or not the profit is paid out to shareholders in that period.

ROE (Return On Equity). The amount of net income returned as a percentage of shareholders equity. Return on equity measures a corporation's profitability by revealing how much profit a company generates with the money shareholders have invested. Sharpe Ratio. A way of measuring the historical risk-adjusted return on an investment. It is the average previous return minus the risk-free return, divided by the standard deviation (a

measure of risk that looks at the diversion of actual returns from expected returns). Sharpe Ratio. The Sharpe ratio measures the excess return over the risk-free money rate of an asset portfolio divided by the standard deviation of that return. It is therefore a

measure of the marginal return per unit of risk. It is used to measure the performance of managers with different risk policies.

Tracking error. Tracking Error is a measure of how closely an investment portfolio follows the index against which it is benchmarked. It is the difference in the return earned by a portfolio and the return earned by the benchmark against which the portfolio is constructed. For example, if a bond portfolio earns a return of 5.15% during a period when the portfolio's benchmark (say, for example, the Lehman Brothers Index) produces a return of 5.06%, the tracking error is .09%, or 9 basis points.



Additional notes

This material has been provided for information purposes only to investment service providers or other Professional Clients, Qualified or Institutional Investors and, when required by local regulation, only at their written request. This material must not be used with Retail Investors. It is the responsibility of each investment service provider to ensure that the offering or sale of fund shares or third party investment services to its clients complies with the relevant national law.

Please read the Prospectus and Key Information Document carefully before investing. If the fund is registered in your jurisdiction, these documents are also available free of charge and in the official language of the country of registration at the Natixis Investment Managers website (im.natixis.com/intl/intl-fund-documents).

To obtain a summary of investor rights in the official language of your jurisdiction, please consult the legal documentation section of the website (im.natixis.com/intl/intl-fund-documents).

- In the E.U.: Provided by Natixis Investment Managers International or one of its BRANCH offices listed below. Natixis Investment Managers International is a portfolio management company authorized by the Autorité des Marchés Financiers (French Financial Markets Authority AMF) under no. GP 90-009, and a simplified joint-stock company (société par actions simplifiée SAS) registered in the Paris Trade and Companies Register under no. 329 450 738, Registered office: 43 avenue Pierre Mendès France, 75013 Paris. Germany: Natixis Investment Managers International, Zweigniederlassung Deutschland (Registration number: HRB 129507). Registered office: Senckenberganlage 21, 60325 Frankfurt am Main. Italy: Natixis Investment Managers International Succursale Italiana (Registration number: MI-2637562). Registered office: Via Adalberto Catena, 4, 20121 Milan, Italy. Netherlands: Natixis Investment Managers International, Dutch BRANCH (Registration number: 000050438298), Registered office: Stadsplateau 7, 3521AZ Utrecht, the Netherlands. Spain: Natixis Investment Managers International S.A., Sucursal en España (Registration number: NIF W0232616C), Registered office: Serrano n°90, 6th Floor, 28006 Madrid, Spain. Luxembourg: Natixis Investment Managers International, Luxembourg BRANCH (Registration number: B283713), Registered office: 2, rue Jean Monnet, L-2180 Luxembourg, Grand Duchy of Luxembourg. Belgium: Natixis Investment Managers International, Belgian BRANCH (Registration number: 1006.931.462), Gare Maritime, Rue Picard 7, Bte 100, 1000 Bruxelles, Belgium.
- In Switzerland: Provided for information purposes only by Natixis Investment Managers, Switzerland Sarl (Registration number: CHE-114.271.882), Rue du Vieux Collège 10, 1204 Geneva, Switzerland or its representative office in Zurich, Schweizergasse 6, 8001 Zürich.
- In the British Isles: Provided by Natixis Investment Managers UK Limited which is authorised and regulated by the UK Financial Conduct Authority (FCA firm reference no. 190258) registered office: Natixis Investment Managers UK Limited, Level 4, Cannon Bridge House, 25 Dowgate Hill, London, EC4R 2YA. When permitted, the distribution of this material is intended to be made to persons as described as follows: in the United Kingdom: this material is intended to be communicated to and/or directed at investment professionals and professional investors only; in Ireland: this material is intended to be communicated to and/or directed at professional investors only; in Guernsey: this material is intended to be communicated to and/or directed at professional investors only; in the Isle of Man: this material is intended to be communicated to and/or directed at professional investors only; in the Isle of Man: this material is intended to be communicated to and/or directed at only financial services providers which hold a license from the Isle of Man Financial Services Authority or insurers authorised under section 8 of the Insurance Act 2008.
- In the DIFC: Provided in and from the DIFC financial district by Natixis Investment Managers Middle East (DIFC BRANCH) which is regulated by the DFSA. Related financial products or services are only available to persons who have sufficient financial experience and understanding to participate in financial markets within the DIFC, and qualify as Professional Clients or Market Counterparties as defined by the DFSA. No other Person should act upon this material. Registered office: Unit L10-02, Level 10, ICD Brookfield Place, DIFC, PO Box 506752, Dubai, United Arab Emirates.
- In Taiwan: Provided by Natixis Investment Managers Securities Investment Consulting (Taipei) Co., Ltd., a Securities Investment Consulting Enterprise regulated by the Financial Supervisory Commission of the R.O.C. Registered address: 34F., No. 68, Sec. 5, Zhongxiao East Road, Xinyi Dist., Taipei City 11065, Taiwan (R.O.C.), license number 2020 FSC SICE No. 025, Tel. +886 2 8789 2788.
- In Singapore: Provided by Natixis Investment Managers Singapore Limited (NIM Singapore) having office at 5 Shenton Way, #22-05/06, UIC Building, Singapore 068808 (Company Registration No. 199801044D) to distributors and qualified investors for information purpose only. NIM Singapore is regulated by the Monetary Authority of Singapore under a Capital Markets Services Licence to conduct fund management activities and is an exempt financial adviser. Mirova Division (Business Name Registration No.: 53431077W) and Ostrum Division (Business Name Registration No.: 53463468X) are part of NIM Singapore and are not separate legal entities. This advertisement or publication has not been reviewed by the Monetary Authority of Singapore.
- In Hong Kong: Provided by Natixis Investment Managers Hong Kong Limited to professional investors for information purpose only.
- In Australia: Provided by Natixis Investment Managers Australia Pty Limited (ABN 60 088 786 289) (AFSL No. 246830) and is intended for the general information of financial advisers and wholesale clients only.
- In New Zealand: This document is intended for the general information of New Zealand wholesale investors only and does not constitute financial advice. This is not a regulated offer for the purposes of the Financial Markets Conduct Act 2013 (FMCA) and is only available to New Zealand investors who have certified that they meet the requirements in the FMCA for wholesale investors. Natixis Investment Managers Australia Pty Limited is not a registered financial service provider in New Zealand.
- In Korea: Provided by Natixis Investment Managers Korea Limited (Registered with Financial Services Commission for General Private Collective Investment Business) to distributors and qualified investors for information purpose only.
- In Colombia: Provided by Natixis Investment Managers International Oficina de Representación (Colombia) to professional clients for informational purposes only as permitted under Decree 2555 of 2010. Any products, services or investments referred to herein are rendered exclusively outside of Colombia. This material does not constitute a public offering in Colombia and is addressed to less than 100 specifically identified investors.
- In Latin America: Provided by Natixis Investment Managers International.
- In Chile: Esta oferta privada se inicia el día de la fecha de la presente comunicación. La presente oferta se acoge a la Norma de Carácter General N° 336 de la Superintendencia de Valores y Seguros de Chile. La presente oferta versa sobre valores no inscritos en el Registro de Valores o en el Registro de Valores Extranjeros que lleva la Superintendencia de Valores y Seguros, por lo que los valores sobre los cuales ésta versa, no están sujetos a su fiscalización. Que por tratarse de valores no inscritos, no existe la obligación por parte del emisor de entregar en Chile información pública respecto de estos valores. Estos valores no podrán ser objeto de oferta pública mientras no sean inscritos en el Registro de Valores correspondiente.
- In Mexico: Provided by Natixis IM Mexico, S. de R.L. de C.V., which is not a regulated financial entity, securities intermediary, or an investment manager in terms of the Mexican Securities Market Law (Ley del Mercado de Valores) and is not registered with the Comisión Nacional Bancaria y de Valores (CNBV) or any other Mexican authority. Any products, services or investments referred to herein that require authorization or license are rendered exclusively outside of Mexico. While shares of certain ETFs may be listed in the Sistema Internacional de Cotizaciones (SIC), such listing does not represent a public offering of securities in Mexico, and therefore the accuracy of this information has not been confirmed by the CNBV. Natixis Investment Managers is anotal under the laws of France and is not authorized by or registered with the CNBV or any other Mexican authority. Any reference contained herein to "Investment Managers" is made to Natixis Investment Managers and/or any of its investment management subsidiaries, which are also not authorized by or registered with the CNBV or any other Mexican authority.
- In Uruguay: Provided by Natixis IM Uruguay S.A. Office: San Lucar 1491, Montevideo, Uruguay, CP 11500. The sale or offer of any units of a fund qualifies as a private placement pursuant to section 2 of Uruguayan law 18,627.
- In Brazil: Provided to a specific identified investment professional for information purposes only by Natixis Investment Managers International. This communication cannot be distributed other than to the identified addressee. Further, this communication should not be construed as a public offer of any securities or any related financial instruments. Natixis Investment Managers International is a portfolio management company authorized by the Autorité des Marchés Financiers (French Financial Markets Authority AMF) under no. GP 90-009, and a simplified joint-stock company (société par actions simplifiée SAS) registered in the Paris Trade and Companies Register under no. 329 450 738. Registered office: 43 avenue Pierre Mendès France, 75013 Paris.



The above referenced entities are business development units of Natixis Investment Managers, the holding company of a diverse line-up of specialised investment management and distribution entities worldwide. The investment management subsidiaries of Natixis Investment Managers conduct any regulated activities only in and from the jurisdictions in which they are licensed or authorised. Their services and the products they manage are not available to all investors in all jurisdictions.

Although Natixis Investment Managers believes the information provided in this material to be reliable, including that from third party sources, it does not guarantee the accuracy, adequacy, or completeness of such information. May not be redistributed, published, or reproduced, in whole or in part.

• In the United States: Provided by Natixis Distribution, LLC 888 Boylston St. Boston, MA 02199. For U.S. financial advisors who do business with investors who are not U.S. Persons (as that term is used in Regulation S under the Securities Act of 1933) or persons otherwise present in the U.S. It may not be redistributed to U.S. Persons or persons present in the U.S. Natixis Investment Managers includes all of the investment management and distribution entities affiliated with Natixis Distribution, LLC and Natixis Investment Managers S.A.

Investors should consider the investment objectives, risks and expenses of any investment carefully before investing. The analyses, opinions, and certain of the investment themes and processes referenced herein represent the views of the portfolio manager(s) as of the date indicated. These, as well as the portfolio holdings and characteristics shown, are subject to change. There can be no assurance that developments will transpire as may be forecasted in this material. The analyses and opinions expressed by external third parties are independent and does not necessarily reflect those of Natixis Investment Managers. Although Natixis Investment Managers believes the information provided in this material to be reliable, including that from third party sources, it does not guarantee the accuracy, adequacy, or completeness of such information. May not be redistributed, published, or reproduced, in whole or in part. Amounts shown are expressed in USD unless otherwise indicated. Natixis Investment Managers may decide to terminate its marketing arrangements for this fund in accordance with the relevant legislation.