GAM China Evolution Equity B USD Acc

Marketing Material - Data as of 28.02.2025 NAV per share USD 184.74



Investment objective and overview

The fund aims to provide long-term capital growth by investing in Chinese equities and capturing evolving growth opportunities in the Chinese market. The active investment approach is based on bottom-up stock selection with in-depth company analysis and top-down portfolio construction taking into consideration sector attractiveness and broader macro trends. The fund is suitable for long-term oriented investors who wish to participate in an active, unconstrained investment strategy.

Opportunities

The Fund invests in a broadly diversified equity universe and seeks opportunities for returns wherever they exist.

The Fund gives investors easy access to the emerging markets. Many of these countries may offer attractive potential returns in various asset

The objective is to identify the potential investments that, in the Investment manager's opinion, are attractive and could generate positive

A highly qualified and experienced management team actively manages the Fund on the basis of a fundamental valuation approach

Risk factors

Capital at Risk: All financial investments involve an element of risk. Therefore, the value of the investment and the income from it will vary and the initial investment amount cannot be guaranteed.

Credit Risk / Structured Products: Should the counterparty to a structured note default, the value of those structured notes may be nil.

Currency Risk: The value of investments in assets that are denominated in currencies other than the base currency will be affected by changes in

the relevant exchange rates which may cause a decline.

Currency Risk - Non Base Currency Share Class: Non-base currency share classes may or may not be hedged to the base currency of the Fund. Changes in exchange rates will have an impact on the value of shares in the Fund which are not denominated in the base currency. Where hedging strategies are employed, they may not be fully effective.

Equity: Investments in equities (directly or indirectly via derivatives) may be subject to significant fluctuations in value

Liquidity Risk: Some investments can be difficult to sell quickly which may affect the value of the Fund and, in extreme market conditions, its ability to meet redemption requests

Market Risk / Emerging Markets: Emerging markets will generally be subject to greater political, market, counterparty and operational risks.

Onshore Renminbi Currency Risk: Currency control decisions made by the Chinese government could affect the value of the fund's investments and could cause the fund to defer or suspend redemptions of its shares.

Shanghai-Hong Kong Stock Connect / Shenzhen Connect Risk: The Fund may be investing in China A Shares via the Shanghai - Hong Kong

Stock Connect or Shenzhen Connect which may entail additional clearing and settlement, regulatory, operational and counterparty risks.

Single Country Risk: Investment in companies of a single country may be subject to greater political, social, economic and tax risks and may be more volatile than investments in more broadly diversified funds. Local tax law may change retrospectively and without notice.

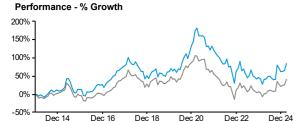
Special Country Risk / China: Changes in China's political, social or economic policies may significantly affect the value of the Fund's investments.

China's tax law is also applied under policies that may change without notice and with retrospective effect.

List Not Exhaustive: This list of risk factors is not exhaustive. Please refer to the relevant Fund's prospectus

Fund performance

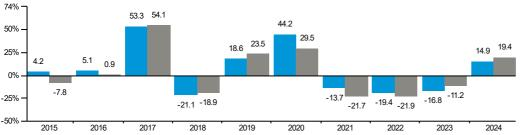
| renomiance in / | • | | | | Cumula | ative | | | | Α | nnualised | |
|-------------------|-------|-------|----------|-------|--------|--------|-------|------------|-----------------|-----------|-----------|-----------------|
| | YTD | 1M | 3M | 6M | 1Y | 2Y | 3Y | 5Y | Since launch | 3Y | 5Y | Since launch |
| Fund | 12.88 | 11.75 | 14.03 | 30.86 | 30.58 | 11.86 | -8.33 | 9.19 | 84.74 | -2.85 | 1.77 | 5.61 |
| Benchmark | 12.79 | 11.70 | 15.83 | 29.03 | 39.02 | 19.39 | 0.12 | -1.52 | 40.76 | 0.04 | -0.31 | 3.09 |
| Rolling performan | псе | | | | | | | | | | | |
| Feb - Feb (%) | | | 2020 - 2 | 021 | 2021 | - 2022 | 2 | 022 - 2023 | 20 | 23 - 2024 | 2 | 024 - 2025 |
| Fund | | | 67 | .03 | | -28.69 | | -18.05 | | -14.33 | | 30.58 |
| Benchmark | | | 43 | .14 | | -31.29 | | -16.14 | | -14.12 | | 39.02 |



Fund statistics'

Deposit Rate

| Statistic | Fund | Benchmark |
|---|-------|-----------|
| Annualised standard deviation (%) | 31.91 | 32.21 |
| Beta | 0.98 | n.a. |
| Correlation | 0.99 | n.a. |
| Sharpe ratio** | -0.22 | -0.13 |
| Tracking error (%) | 5.30 | n.a. |
| * Computed over 3 years | | |
| **Risk free rate is Average USD 1 Month | | |



Risk profile

| Lower risk | Higher risk | | | | | |
|-------------------------|--------------------------|--|--|--|--|--|
| Typically lower rewards | Typically higher rewards | | | | | |
| 1 2 3 4 | 5 6 7 | | | | | |

Fund facts

Fund management company: FundRock Management Company S.A

Investment management company: GAM International Management Limited, GAM Investment Management (Switzerland) AG

Fund managed by: Jian Shi Cortesi Legal structure: SICAV (LU) - Partie I

Domicile: Luxembourg
Benchmark: MSCI China in USD Net Total Return

IA Sector: China/Greater China Inception date of the fund: 02.12.2013 Inception date of the class: 02.12.2013 Total fund assets: USD 55.69 m Base currency of the class: USD Currency hedging: not hedged against base

currency Dealing day: Daily

Subscriptions (Cut off): Daily (Notice 1 BD 15:00

Redemptions (Cut off): Daily (Notice 1 BD 15:00

Management fee: 1.50%

Please see the current fund prospectus for further details on fees and charges Ongoing charge: 1.92%, 31.12.2024 ISIN: LU0982189804

Bloomberg: JBCHEUB LX SEDOL: BG0QZH1 Valoren: 22717360 WKN: A1W7Z3

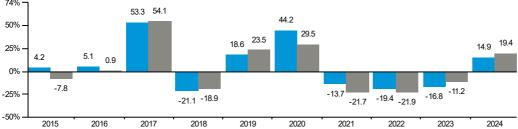
Data sources: RIMES, Bloomberg

Contact details

FundRock Management Company S.A. H20 Building. 33, rue de Gasperich, L-5826 Hesperange Luxembourg Tel: +352 (0)2 6484401

For updates on this fund see www.gam.com. Access may be subject to certain restrictions.

Calendar year performance in %



Key to charts and tables:

Fund: GAM China Evolution Equity B USD Acc Benchmark: MSCI China in USD Net Total Return

Past performance is not an indicator of future performance and current or future trends. The performance values refer to the net asset value and are calculated without the commission and costs incurred on issue, redemption or swapping (e.g. transaction and custody costs of the investor). The fund does not include the security of capital which is characteristic of a deposit with a bank or building society. The indications are based on figures denominated in USD. If this currency is different from the currency of the country in which the investor is resident, the return may increase or decrease as a result of currency fluctuations. Indices cannot be purchased directly.

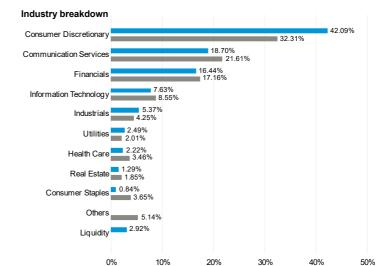
Before subscribing, please read the prospectus and the KID/KIID which are available at www.gam.com or from your distributor.



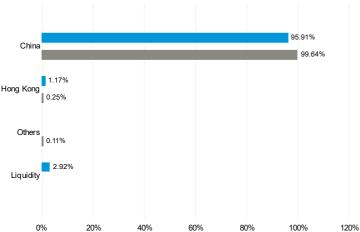
Asset allocation

Top 10 holdings

| Name | % of Fund |
|-------------------------------|-----------|
| Alibaba Group Holding Ltd | 10.27 |
| Tencent Holdings Ltd | 9.47 |
| Meituan | 4.29 |
| CSC Financial Co Ltd | 3.72 |
| BYD Co Ltd | 3.59 |
| Xiaomi Corp | 3.58 |
| JD.com Inc | 3.53 |
| NetEase Inc | 3.21 |
| China Merchants Bank Co Ltd | 3.14 |
| Geely Automobile Holdings Ltd | 3.03 |
| Total | 47.83 |



Geographic breakdown





Fund: GAM China Evolution Equity B USD Acc Benchmark: MSCI China in USD Net Total Return

Allocations and holdings are subject to change. Geographic breakdown is classified using country of risk. Past performance is not an indicator of future performance and current or future trends.

Glossary

Ongoing charge: the ongoing charge is a measure of the annual expenses incurred by a fund and is expressed as a percentage. It allows an accurate comparison of the costs of funds from different companies to be made.

Risk rating: The summary risk indicator is a combination of a market risk measure and credit risk measure. The market risk measure is based on an annualized volatility measure, calculated over the last 5 years of history if available. Where 5 years' performance history is not available the data is supplemented by proxy fund, benchmark data or a simulated historical series as appropriate. This profile is determined using historical data, as such may not be a reliable indication for the future risk profile. The credit risk measure is assessing credit and concentration risk within the portfolio. The indicators are not guaranteed and may shift over time. The lowest category does not mean 'risk free'.

Important legal information

Source: GAM, unless otherwise stated. (Where applicable and, unless otherwise noted, performance is shown net of fees, on a NAV to NAV basis). GAM has not independently verified the information from other sources and GAM gives no assurance, expressed or implied, as to whether such information is accurate, true or complete. This document is not intended for distribution to or use by persons or entities with nationality of or with their residence, domicial or registered office in a State or Country in which such distribution, publication, publication, making available or use is contrary to laws or other registered office in a State or Country in which such distribution, publication, making available or use is contrary to laws or other registered office in a State or Country in which such distribution, publication, making available or use is contrary to laws or other registered office in a State or Country in which such as a result and intended and are subject to change. The price of shares may go down as well as up and the price will depend on fluctuations in financial markets outside GAM's control. As a result an investor may not got back the amount invested. Past performance is not indicative of future performance and reference to a security is not a recommendation to buy or sell that security. Allocations and holdings are subject to change. This document is a mere advertisement and not an invitation to invest in any GAM product or strategy. Investments should only be made after a thorough reading of the current prospectus, the collective investment agreement (contractual funds), the articles of association/investment regulations/company agreement (comporate funds), the key Information Document (KP) investor information to expect any state of the current prospectus, sharing any agreement (comporate funds), the key Information Document (KP) investor information of the addresses and included by the sub-funds investor in the current annual and semi-annual reports (the legal documents), as well as after consulting



version of the prospectus and the Latvian version of the KID/KIID can be obtained free of charge from the authorized representative: Swedbank AS, Balasta dambis 1a, LV-1048 Riga or at www.gam.com. LICHUANIA: The English version of the prospectus and the Lithuanian version of the KID/KIID can be obtained free of charge from the authorized representative: Swedbank AB, Konstitucijos pr. 204, LT- 03502 Vilnius or at www.gam.com. LUXEMBOURG: The legal documents in English one be obtained free of charge from the authorized representative: Swedbank AB, Konstitucijos pr. 204, LT- 03502 Vilnius or at www.gam.com. LUXEMBOURG: The legal documents in English can be obtained free of charge, from FundRock Management Company SA, or on the Internet at www.gam.com. NORWAY: The English version of the prospectus and the Norwegian version of the KID/KIID can be obtained, free of charge, and the Dutch version of the KID/KIID can be obtained, free of charge, on the internet at www.gam.com. PORTUGAL: The English version of the prospectus and the Portuguese version of the KID/KIID can be obtained, free of charge, on the internet at www.gam.com. PORTUGAL: The English version of the prospectus and the Portuguese version of the KID/KIID can be obtained, free of charge, on the internet at www.gam.com. PORTUGAL: The English version of the prospectus and the Portuguese version of the KID/KIID can be obtained, free of charge, from the Paying Agent, MFE Mutual Funds Exchange AB, Linnégatan Can be obtained in English version of the prospectus and the Swedish version of the KID/KIID can be obtained free of charge, from the Swiss Representative: Carne Global Fund Managers (Schweiz) AG, Cartenstrasse 25, CH-8002 Zurich or on the internet at www.gam.com. SWITZERLAND: The legal documents can be obtained in German, free of charge, from the Swiss Representative: Carne Global Fund Managers (Schweiz) AG, Cartenstrasse 25, CH-8002 Zurich or on the internet at www.gam.com. Switzer AB, Linnégatan Culturis AB, Linnégatan Switzer AB, Linnégatan Switzer AB,