GAM Multistock GAM China Evolution Equity B USD Acc

Marketing Material - Data as of 30.11.2024

NAV per share USD 162.01

Fund description

Investment objective and overview

The fund aims to provide long-term capital growth by investing in Chinese equities and capturing evolving growth opportunities in the Chinese market. The active investment approach is based on bottom-up stock selection with in-depth company analysis and top-down portfolio construction taking into consideration sector attractiveness and broader macro trends. The fund is suitable for long-term oriented investors who wish to participate in an active, unconstrained investment strategy.

Opportunities

The Fund invests in a broadly diversified equity universe and seeks opportunities for returns wherever they exist.

The Fund gives investors easy access to the emerging markets. Many of these countries may offer attractive potential returns in various asset

The objective is to identify the potential investments that, in the Investment manager's opinion, are attractive and could generate positive opportunities for investors

A highly gualified and experienced management team actively manages the Fund on the basis of a fundamental valuation approach

Risk factors

Capital at Risk: All financial investments involve an element of risk. Therefore, the value of the investment and the income from it will vary and the initial investment amount cannot be guaranteed.

Credit Risk / Structured Products: Should the counterparty to a structured note default, the value of those structured notes may be nil. Currency Risk: The value of investments in assets that are denominated in currencies other than the base currency will be affected by changes in

the relevant exchange rates which may cause a decline. Currency Risk - Non Base Currency Share Class: Non-base currency share classes may or may not be hedged to the base currency of the Fund. Changes in exchange rates will have an impact on the value of shares in the Fund which are not denominated in the base currency. Where hedging strategies are employed, they may not be fully effective.

Equity: Investments in equities (directly or indirectly via derivatives) may be subject to significant fluctuations in value

Liquidity Risk: Some investments can be difficult to sell quickly which may affect the value of the Fund and, in extreme market conditions, its ability to meet redemption requests

Market Risk / Emerging Markets: Emerging markets will generally be subject to greater political, market, counterparty and operational risks. Onshore Renminbi Currency Risk: Currency control decisions made by the Chinese government could affect the value of the fund's investments and could cause the fund to defer or suspend redemptions of its shares.

Shanghai-Hong Kong Stock Connect / Shenzhen Connect Risk: The Fund may be investing in China A Shares via the Shanghai - Hong Kong Stock Connect or Shenzhen Connect which may entail additional clearing and settlement, regulatory, operational and counterparty risks. Single Country Risk: Investment in companies of a single country may be subject to greater political, social, economic and tax risks and may be

more volatile than investments in more broadly diversified funds. Local tax law may change retrospectively and without notice. Special Country Risk / China: Changes in China's political, social or economic policies may significantly affect the value of the Fund's investments. China's tax law is also applied under policies that may change without notice and with retrospective effect. List Not Exhaustive: This list of risk factors is not exhaustive. Please refer to the relevant Fund's prospectus

Fund performance

Performance in					- ·							
Ferrormance in		Cumulative							Annualised			
	YTD	1M	3M	6M	1Y	2Y	3Y	5Y	Since launch	3Y	5Y	Since launch
Fund	13.74	-5.60	14.76	7.78	10.59	-1.07	-26.83	-0.13	62.01	-9.89	-0.03	4.48
Benchmark	16.29	-4.44	11.40	8.93	13.49	8.64	-21.92	-11.47	21.53	-7.92	-2.40	1.79
Rolling perform	nance											
Nov - Nov (%)		2019 - 2020		2020 - 2021		2021 - 2022		2022 - 2023		2023 - 2024		
Fund		44.04		-5.24		-26.04	-10.55		10.59			
Benchmark		36.50			-16.94		-28.13	-28.13 -4.27		13.49		
Performance -	% Growth						Fund s	statistics*				
ר 200% ר							Statistic	6			Fund	Benchmark
150% -			\wedge				Annualised standard deviation (%)				31.26	31.60
				('\			Beta			-	0.98	n.a.

Correlation

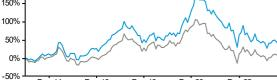
Sharpe ratio**

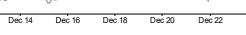
Deposit Rate

Tracking error (%)

* Computed over 3 years

**Risk free rate is Average USD 1 Month







Key to charts and tables:

Calendar year performance in %

Fund: GAM China Evolution Equity B USD Acc Benchmark: MSCI China in USD Net Total Return

Past performance is not an indicator of future performance and current or future trends. The performance values refer to the net asset value and are calculated without the commission and costs incurred on issue, redemption or swapping (e.g. transaction and custody costs of the investor). The fund does not include the security of capital which is characteristic of a deposit with a bank or building society. The indications are based on figures denominated in USD. If this currency is different from the currency of the country in which the investor is resident, the return may increase or decrease as a result of currency fluctuations. Indices cannot be purchased directly.

Before subscribing, please read the prospectus and the KID/KIID which are available at www.gam.com or from your distributor.

Investments

Risk profile



Fund facts

Fund management company: FundRock Management Company S.A. Investment management company: GAM International Management Limited, GAM Investment Management (Switzerland) AG Fund managed by: Jian Shi Cortesi Legal structure: SICAV (LU) - Partie I Domicile: Luxembourg Benchmark: MSCI China in USD Net Total Return IA Sector: China/Greater China Inception date of the fund: 02.12.2013 Inception date of the class: 02.12.2013 Total fund assets: USD 46.77 m Base currency of the class: USD Currency hedging: not hedged against base currency Dealing day: Daily Subscriptions (Cut off): Daily (Notice 1 BD 15:00 CET) Redemptions (Cut off): Daily (Notice 1 BD 15:00 CET) Management fee: 1.50% Please see the current fund prospectus for further details on fees and charge Ongoing charge: 1.90%, 30.06.2024 ISIN: LU0982189804 Bloomberg: JBCHEUB LX SEDOL: BG0QZH1 Valoren: 22717360 WKN: A1W7Z3 Data sources: RIMES, Bloomberg

Contact details

GAM (Luxembourg) S.A. Grand-Rue 25 1661 Luxembourg Tel: +352 26 48 44 01

0.99

-0.46

5.38

n.a.

-0.39

n.a.

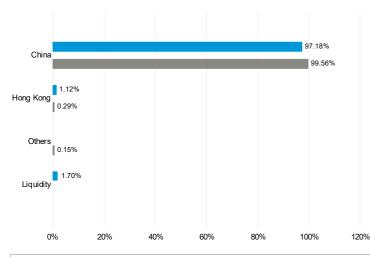
For updates on this fund see www.gam.com. Access may be subject to certain restrictions.

Asset allocation

Top 10 holdings				
Name	% of Fund			
Tencent Holdings Ltd	8.95			
Alibaba Group Holding Ltd	8.49			
Meituan	6.25			
JD.com Inc	4.36			
China Pacific Insurance Group Co Ltd	4.02			
Trip.com Group Ltd	3.63			
Geely Automobile Holdings Ltd	3.42			
PDD Holdings Inc (ADR)	3.09			
China Merchants Bank Co Ltd	2.90			
Industrial & Commercial Bank of China Ltd	2.72			
Total	47.83			

Industry breakdown 42.40% Consumer Discretionary 30.88% 18.94% 21.24% Communication Service 17.03% Financials 6.68% Information Technology 6.94% 6 45% Industrials 4 81% 3.13% Utilities 2.31% Health Care 1.36% Consumer Staples 4.12% Real Estate 1.04% Others 6.08% Liquidity 1.70% 0% 10% 30% 40% 50% 20%

Geographic breakdown





Fund: GAM China Evolution Equity B USD Acc Benchmark: MSCI China in USD Net Total Return

Allocations and holdings are subject to change. Geographic breakdown is classified using country of risk. Past performance is not an indicator of future performance and current or future trends.

Glossary

Ongoing charge: the ongoing charge is a measure of the annual expenses incurred by a fund and is expressed as a percentage. It allows an accurate comparison of the costs of funds from different companies to be made.

companies to be made. **Risk rating:** The summary risk indicator is a combination of a market risk measure and credit risk measure. The market risk measure is based on an annualized volatility measure, calculated over the last 5 years of history if available. Where 5 years' performance history is not available the data is supplemented by proxy fund, benchmark data or a simulated historical series as appropriate. This profile is determined using historical data, as such may not be a reliable indication for the future risk profile. The credit risk measure is assessing credit and concentration risk within the portfolio. The indicators are not guaranteed and may shift over time. The lowest category does not mean 'risk free'.

Important legal information

Source: GAM, unless otherwise stated, (Where applicable and, unless otherwise noted, performance is shown net of fees, on a NAV to NAV basis). GAM has not independently verified the information from other sources and GAM gives no assurance, presensed or implied, as to whether such information is accurate, true or complet. This document is not intended for distribution to use by persons or entities with the intermediary. Nothing contained the renic nonstitutes is investment, legal, tax or other advice, nor is it to be solely relied on in making an investment or other decision. This document in this document ins solely with the intermediary. Nothing contained therein constitutes is investment, legal, tax or other advice, nor is it to be solely relied on in making an aveil as up and the price will depend on functions to subject to change. The price of shares may go down as well as up and the price will depend on functions to subject to change. The price of shares may go down as verial as up and the price will depend on the naking to subject to change. The price of shares may go down as verial as up and the price will depend on the making the subject to change. The price of shares may go down as verial as up estational reports (the legal documents), as well as all more advortisement and not an invitation to invest in any GAM product or strategy. Investment facultary the attributes the originary in a diversement and event will and the company term to proceed the advortisement the advortisement and present (the legal documents), as well as all midependent finance and tax specialism. The legal documents have a collarge from registration under the Scurtiles Act of 1933, as amended (the "Scurtiles Act) and the fund have not been registred under the US Enventores. This material/presentation registration under the Scurtiles Act) and the fund have and as specialized. The legal documents is a solution to a solutation, certain GAM products are closed to all US investors. This material/presentation registration under the Scur

GAM Investments

representative: Swedbank AS, Balasta dambis 1a, LV-1048 Riga or at www.gam.com.LIECHTENSTEIN: The legal documents in English and the KID/KIID in German, can be obtained free of charge from the paying agent Liechtenstein LGT Bank AG, Herrengasse 12, FL-9400 Vaduz or on the internet at www.gam.com.LIECHTENSTEIN: The English version of the prospectus and the Lituaeniourg) SA or on the internet at www.gam.com.NETHURANIX: The English version of the KID/KID can be obtained free of charge, from GAM (Luxembourg) SA or on the internet at www.gam.com.NETHERLANDS. The English version of the KID/KID can be obtained free of charge, on the internet at www.gam.com.NORWAY: The English version of the KID/KID can be obtained free of charge, on the internet at www.gam.com.SPAIN. The legal documents can be obtained free of charge, on the internet at www.gam.com.SPAIN. The legal documents can be obtained free of charge or on the internet at www.gam.com.SVAINED can be obtained free of charge from the Paying Agent. In Spain, ATL 12 Capital Inversiones A.V., S.A., Montalbán 9, 28014 Madrid or on the internet at www.gam.com.SVAINED can be obtained in German, free of charge, from the Saving Agent. MFEX Mutual Funds Exchange AB, Linnégatan 9-11, SE-1144 77 Stockholm or on the internet at www.gam.com.SVAINED can be obtained in German, free of charge from the Paying Agent MFEX Mutual Funds Exchange AB, Linnégatan 9-13, SE-1144 77 Stockholm or on the internet at www.gam.com.SVAINED can be obtained in GERMA Muticin, Zurich Branch, Beethoventsrase 19, CH-8027 Zurich. UNITED KINGDOM: As far as UCITS described herein are recognised schemes under section 264 of the Financial Services and Markets Act 2000: Copies of the legal documents can be obtained in Financial Services and Markets Act 2000: Copies of the legal documents and be oftained in English, free of charge, on the internet at www.gam.com.Howstement Linet, a finishury Gircus, Lindon EC2M TGB (authorised and regulated by the FCA) or on the internet at www.gam.com.Investiment IN the Savins