GAM Luxury Brands Equity B EUR Acc

Marketing Material - Data as of 30.09.2024 NAV per share EUR 415.74



Investment objective and overview

The fund aims to achieve long-term capital growth by investing in companies worldwide which own established brands and offer products and services in the luxury goods sector. The fund selects leading luxury companies with excellent brands, high quality products and continuous innovation. The fund manager follows a bottom-up stock selection. The fund is suitable for long-term oriented investors willing to accept higher risk and to have an equity exposure in their portfolios towards luxury goods.

Opportunities

The Fund invests in a broadly diversified equity universe and seeks opportunities for returns wherever they exist.

The Fund gives investors easy access to the emerging markets. Many of these countries may offer attractive potential returns in various asset

The Fund gives access to an actively managed portfolio of equities in the luxury goods industry.

The objective is to identify the potential investments that, in the Investment manager's opinion, are attractive and could generate positive opportunities for investors.

A highly qualified and experienced management team actively manages the Fund on the basis of a fundamental valuation approach.

Risk factors

Capital at Risk: All financial investments involve an element of risk. Therefore, the value of the investment and the income from it will vary and the initial investment amount cannot be guaranteed.

Currency Risk: The value of investments in assets that are denominated in currencies other than the base currency will be affected by changes in

the relevant exchange rates which may cause a decline.

Currency Risk - Non Base Currency Share Class: Non-base currency share classes may or may not be hedged to the base currency of the Fund.

Changes in exchange rates will have an impact on the value of shares in the Fund which are not denominated in the base currency. Where hedging strategies are employed, they may not be fully effective.

strategies are employed, they may not be unity enecuave. **Equity:** Investments in equities (directly or indirectly via derivatives) may be subject to significant fluctuations in value. **Market Risk / Emerging Markets:** Emerging markets will generally be subject to greater political, market, counterparty and operational risks. **Shanghai-Hong Kong Stock Connect / Shenzhen Connect Risk:** The Fund may be investing in China A Shares via the Shanghai - Hong Kong Stock Connect which may entail additional clearing and settlement, regulatory, operational and counterparty risks. **Special Country Risk / China:** Changes in China's political, social or economic policies may significantly affect the value of the Fund's investments.

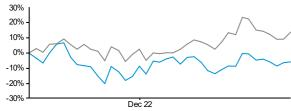
China's tax law is also applied under policies that may change without notice and with retrospective effect

List Not Exhaustive: This list of risk factors is not exhaustive. Please refer to the relevant Fund's prospectus

Fund performance

Performance in %	0				Cumula	ative				Aı	nnualised	
	YTD	1M	3M	6M	1Y	2Y	3Y	5Y	Since launch	3Y	5Y	Since launch
Fund	3.04	0.60	-0.04	-5.36	6.59	15.09	0.81	34.58	315.74	0.27	6.11	8.92
Benchmark	0.35	4.26	1.28	-7.06	7.95	20.66	13.26	n.a.	n.a.	4.23	n.a.	n.a.
Rolling performan	nce											
Sep - Sep (%)			2019 - 20	020	2020	- 2021	2	021 - 2022	20	22 - 2023	20	023 - 2024
Fund			1	.71		31.25		-12.41		7.97		6.59
Benchmark			ı	n.a.		n.a.		-6.14		11.78		7.95

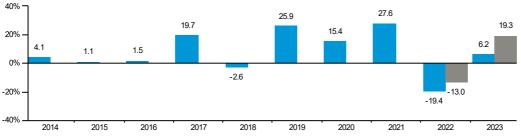
Performance - % Growth



Fund statistics*

Statistic	Fund	Benchmark
Annualised standard deviation (%)	18.10	14.74
Beta	1.01	n.a.
Correlation	0.82	n.a.
Sharpe ratio**	-0.10	0.14
Tracking error (%)	10.35	n.a.
* Computed over 3 years		
**Risk free rate is Average EUR 1 Month Deposit Rate		

Calendar year performance in %



Risk profile

Lower risk	Higher risk
Typically lower rewards	Typically higher rewards
1 2 3 4	5 6 7

Investments

Fund facts

Fund management company: GAM (Luxembourg)

Investment management company: GAM International Management Limited
Fund managed by: Niall Gallagher, Flavio Cereda,

Chris Legg, Christopher Sellers
Legal structure: SICAV (LU) - Partie I

Domicile: Luxembourg
Benchmark: S&P Global Luxury Brand in EUR Net Total Return

IA Sector: Global

Inception date of the fund: 31.01.2008 Inception date of the class: 31.01.2008 Total fund assets: EUR 357.19 m Base currency of the class: EUR Currency hedging: not hedged against base

currency

Dealing day: Daily Subscriptions (Cut off): Daily (15:00 CET) Redemptions (Cut off): Daily (15:00 CET) Management fee: 1.60%

Please see the current fund prospectus for further details on fees and charges. Ongoing charge: 2.05%, 30.06.2024 ISIN: LU0329429897

Bloomberg: JMSLXEB LX SEDOL: B9CV5T7 Valoren: 3506041

Data sources: RIMES, Bloomberg

Contact details

GAM (Luxembourg) S.A Grand-Rue 25 1661 Luxembourd Tel: +352 26 48 44 01

For updates on this fund see www.gam.com. Access may be subject to certain restrictions.

Key to charts and tables:

Fund: GAM Luxury Brands Equity B EUR Acc Benchmark: S&P Global Luxury Brand in EUR Net Total Return

Past performance is not an indicator of future performance and current or future trends. The performance values refer to the net asset value and are calculated without the commission and costs incurred on issue, redemption or swapping (e.g. transaction and custody costs of the investor). The fund does not include the security of capital which is characteristic of a deposit with a bank or building society. The indications are based on figures denominated in EUR. If this currency is different from the currency of the country in which the investor is resident, the return may increase or decrease as a result of currency fluctuations. Indices cannot be purchased directly.

Before subscribing, please read the prospectus and the KID/KIID which are available at www.gam.com or from your distributor.

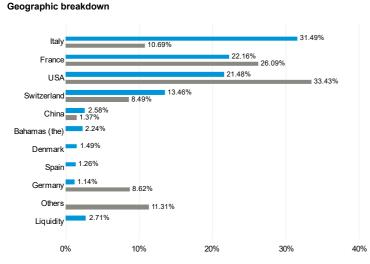
The benchmark index is applicable from 01.07.2021. There is no benchmark index for performance before this date Performance - % Growth: Fund and Benchmark performance is shown from 01.07.2021. Benchmark: Until 1.11.2023 MSCI AC World Net Total Return.

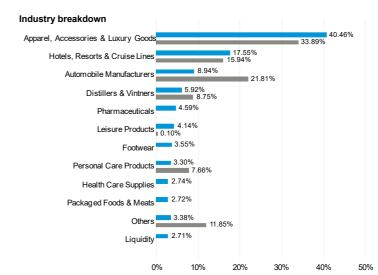


Asset allocation

Top 10 holdings







Key to charts and tables:

Fund: GAM Luxury Brands Equity B EUR Acc Benchmark: S&P Global Luxury Brand in EUR Net Total Return

Allocations and holdings are subject to change. Geographic breakdown is classified using country of risk. Past performance is not an indicator of future performance and current or future frends

Glossary

Ongoing charge: the ongoing charge is a measure of the annual expenses incurred by a fund and is expressed as a percentage. It allows an accurate comparison of the costs of funds from different companies to be made.

companies to be made.

Risk rating: The summary risk indicator is a combination of a market risk measure and credit risk measure. The market risk measure is based on an annualized volatility measure, calculated over the last 5 years of history if available. Where 5 years' performance history is not available the data is supplemented by proxy fund, benchmark data or a simulated historical series as appropriate. This profile is determined using historical data, as such may not be a reliable indication for the future risk profile. The credit risk measure is assessing credit and concentration risk within the portfolio. The indicators are not guaranteed and may shift over time. The lowest category does not mean 'risk free'.

Important legal information

Source: SAM, unless otherwise stated. (Where applicable and, unless otherwise noted, performance is shown net of fees, on a NAV to NAV basis). GAM has not independently verified the information from other sources and GAM gives no assurance, expressed or implied, as to whether such information is accurate, true or complete. This document is not intended for distribution to or use by persons or entities with nationality of or with their residence, domicile or registered office in a State or Country in which such distribution, publication, making available or use is contrary to laws or other registations. The responsibility for the further use of fund descriptions contained in this document lies solely with the intermediary. Nothing contained herein constitutes investment, legal, tax or other advice, nor is it to be solely relied on in making an investment or other decision. This document qualifies as an arketing material. The views expressed herein are those of the manager at the time and are subject to change. This price of shares may go down as well as up and the price will depend on fluctuations in financial. The views expressed herein an investor may not get back the amount invested. Past performance is not indicative of future performance and real remains an extension of the price of shares may go down as well as up and the price will depend on fluctuations in financial markets outside GAM's control. As a result an investor may not get back the amount invested. Past performance is not indicative of future performance and real remains an expression of the price of shares may go down as well as up an artificial price of shares and government of the price of shares and government and not an invitation to invest in any GAM product or strategy. Investments should only be made after at thorough an investor in the prospecture of the current funding the person of the prospecture of association become in the current funding the prospecture of the prospecture of the current funding the prospecture of the prospecture o



AS, Balasta dambis 1a, LV-1048 Riga or at www.gam.com.LIECHTENSTEIN: The legal documents in English and the KID/KIID in German, can be obtained free of charge from the paying agent Liechtenstein LGT Bank AG, Herrengasse 12, FL-9490 Vaduz or on the internet at www.gam.com.LITHUANIA: The English version of the prospectus and the Lithuanian version of the KID/KIID can be obtained free of charge, from GAM (Luxembourg) SA or on the internet at www.gam.com.NETHERLANDS: The English version of the prospectus and the Dutch version of the KID/KIID can be obtained free of charge, from GAM (Luxembourg) SA or on the internet at www.gam.com.NETHERLANDS: The English version of the prospectus and the Dutch version of the KID/KIID can be obtained free of charge, on the internet at www.gam.com.PGMAY: The English version of the KID/KIID can be obtained free of charge, from the Norwegian version of the KID/KIID can be obtained free of charge, from the Paying Agent in Spain, AT: 12 Capital Inversiones AV., A, Montalbán 9, 28014 Madrid or on the internet at www.gam.com.SWIDETEN.The English version of the KID/KIID can be obtained in English, respectively for the prospectus and the Swedish version of the KID/KIID can be obtained, free of charge, from the Paying Agent in Spain, AT: 12 Capital Inversiones AV., A, Montalbán 9, 28014 Madrid or on the internet at www.gam.com.SWIDETEN.The English version of the KID/KIID can be obtained in English, respectively for the prospectus and the Swedish version of the KID/KIID can be obtained in German, free of charge, from the Paying Agent is State Street Bank International GmbH, Munich, Zurich Branch, Beethovenstrasse 19, CH-8027 Zurich UNITED KINGDOM: As far as UCITS described herein are recognised schemes under section 264 of the Financial Services and Markets AC 2000: Copies of the legal documents can be obtained in English, respectively for the Swiss Representative: Came Global Fund Managerers (Schweiz) AG, Beethovenstrasse 48, CH-8002 Cardio and Cardio Agent Cardio Agent Cardio Agent Cardio A