GAM Emerging Markets Opportunities Bond B USD Acc

Marketing Material - Data as of 31.01.2025 NAV per share USD 120.59



Investment objective and overview

The fund invests in an actively managed and broadly diversified portfolio of emerging market bonds. Investments are mainly in debt instruments of sovereign, quasi-sovereign and corporate issuers, which may be denominated in local or hard currency of the issuer. The individual segments and investment types are selected and weighted by exploiting opportunities as they arise, which means that the investment focus can vary depending on the market assessment at the time. The fund is suitable for long-term oriented investors aiming to benefit from an exposure across emerging market

Opportunities

The Fund invests broadly across various bond categories, currencies and countries, in accordance with its flexible investment strategy

The Fund invests in a broadly diversified bond universe and seeks various opportunities for returns

The Fund gives investors easy access to emerging markets corporate bonds, which may offer attractive potential returns in various countries and

The objective is to identify the potential investments that, in the Investment manager's opinion, are attractive and could generate positive opportunities for investors.

A highly qualified and experienced management team actively manages the Fund.

Risk factors

Capital at Risk: All financial investments involve an element of risk. Therefore, the value of the investment and the income from it will vary and the initial investment amount cannot be guaranteed.

Counterparty / Derivatives Risk: If a counterparty to a financial derivative contract were to default, the value of the contract, the cost to replace it and any cash or securities held by the counterparty to facilitate it, may be lost.

Credit Risk / Debt Securities: Bonds may be subject to significant fluctuations in value. Bonds are subject to credit risk and interest rate risk. Credit Risk / Non-Investment Grade: Non-investment grade securities, which will generally pay higher yields than more highly rated securities, will

be subject to greater market and credit risk, affecting the performance of the Fund.

Currency Risk: The value of investments in assets that are denominated in currencies other than the base currency will be affected by changes in

the relevant exchange rates which may cause a decline Interest Rate Risk: A rise or fall in interest rates causes fluctuations in the value of fixed income securities, which may result in a decline or an increase in the value of such investments.

Market Risk / Emerging Markets: Emerging markets will generally be subject to greater political, market, counterparty and operational risks.

Special Country Risk / China: Changes in China's political, social or economic policies may significantly affect the value of the Fund's investments.

China's tax law is also applied under policies that may change without notice and with retrospective effect.

List Not Exhaustive: This list of risk factors is not exhaustive. Please refer to the relevant Fund's prospectus

Dec 20

Dec 18

Dec 22

Fund performance

Performance - % Growth

30% 20% 10%

0% -10%

Dec 14

Performance in %		Cumulative								Annualised		
	YTD	1M	3M	6M	1Y	2Y	3Y	5Y	Since launch	3Y	5Y	Since launch
Fund	2.92	2.92	1.61	3.70	5.47	13.84	6.01	2.35	20.59	1.96	0.47	1.73
Benchmark	1.74	1.74	0.36	2.43	5.15	12.00	0.50	-2.54	21.97	0.17	-0.51	1.83
Rolling performan	ce											
Jan - Jan (%)		2020 - 2021		2021 - 2022		2022 - 2023		2023 - 2024		2024 - 2025		
Fund			4.	.41		-7.54		-6.87		7.94		5.47
Benchmark			2.	.78		-5.65		-10.27		6.52		5.15

Fund statistics*

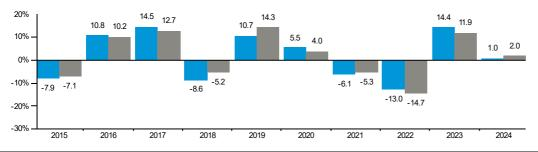
Statistic	Fund	Benchmark
Annualised standard deviation (%)	11.12	10.73
Beta	0.99	n.a.
Correlation	0.95	n.a.
Sharpe ratio**	-0.20	-0.37
Tracking error (%)	3.35	n.a.
* Computed over 3 years		
**Risk free rate is Average USD 1 Month Deposit Rate		

Portfolio statistics

Statistic	Fund
Average maturity in years	6.71
Modified duration	4.33
Yield to maturity (%)	6.72

Calendar year performance in %

Dec 16



Dec 24

Key to charts and tables:

Fund: GAM Emerging Markets Opportunities Bond B USD Acc Benchmark: 50% JPM GBI-EM Global Div / 50% EMBI Global Div in USD

Past performance is not an indicator of future performance and current or future trends. The performance values refer to the net asset value and are calculated without the commission and costs incurred on issue, redemption or swapping (e.g. transaction and custody costs of the investor). The fund does not include the security of capital which is characteristic of a deposit with a bank or building society. The indications are based on figures denominated in USD. If this currency is different from the currency of the country in which the investor is resident, the return may increase or decrease as a result of currency fluctuations. Indices cannot be purchased directly

Before subscribing, please read the prospectus and the KID/KIID which are available at www.gam.com or from your distributor.

Modified duration/Yield to maturity exclude defaulted bonds



Risk profile

Lower ri	sk				Hig	her risk	
Typically lower rewards				Typically higher reward			
1	2	3	4	5	6	7	

Fund facts

Fund management company: FundRock Management Company S.A Investment management company: GAM International Management Limited
Fund managed by: Paul McNamara Legal structure: SICAV (LU) - Partie I Domicile: Luxembourg

Benchmark: 50% JPM GBI-EM Global Div / 50% EMBI Global Div in USD

IA Sector: Global Emerging Markets Bond - Blended Inception date of the fund: 28.02.2014 Inception date of the class: 28.02.2014 Total fund assets: USD 5.36 m Base currency of the class: USD Currency hedging: not hedged against base

currency

Dealing day: Daily Subscriptions (Cut off): Daily (15:00 CET) Redemptions (Cut off): Daily (15:00 CET)

Management fee: 1.10%

Please see the current fund prospectus for further details on fees and charges. Ongoing charge: 1.35%, 30.06.2024

ISIN: LU1001759080 Bloomberg: EMOPPBU LX SEDOL: BLRL9D8 Valoren: 23027715 WKN: A1W935

Data sources: RIMES, Bloomberg

Contact details

FundRock Management Company S.A. H20 Building, L-5826 Hesperange Luxembourg Tel: +352 (0)2 6484401

For updates on this fund see www.gam.com. Access

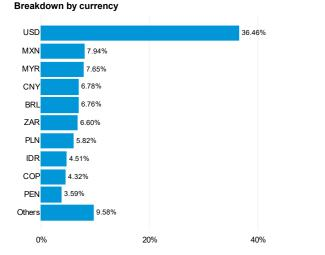
may be subject to certain restrictions.



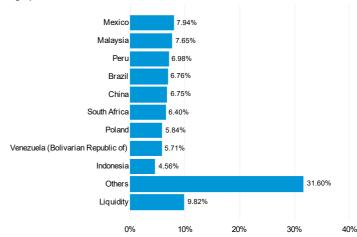
Asset allocation

Top 10 holdings





Geographic breakdown



Allocations and holdings are subject to change. Geographic breakdown is classified using country of domicile. Past performance is not an indicator of future performance and current or future trends

wn by currency: Derivative financial instruments are taken into account with their exposure in the fund breakdowns. The sum of the breakdowns may deviate from 100% if the fund is invested in these instruments. The base currency of this sub fund is defined in the prospectus.

Glossary

Average maturity in years: Average maturity calculates the average maturity period for all the bonds in a portfolio.

Modified duration: a risk indicator that measures the effect of price fluctuations on a bond issue or a portfolio of bond issues.

Ongoing charge: the ongoing charge is a measure of the annual expenses incurred by a fund and is expressed as a percentage. It allows an accurate comparison of the costs of funds from different companies to be made.

Risk rating: The summary risk indicator is a combination of a market risk measure and credit risk measure. The market risk measure is based on an annualized volatility measure, calculated over the last 5 years of history if available. Where 5 years' performance history is not available the data is supplemented by proxy fund, benchmark data or a simulated historical series as appropriate. This profile is determined using historical data, as such may not be a reliable indication for the future risk profile. The credit risk measure is assessing credit and concentration risk within the portfolio. The indicators are not guaranteed

and may shift over time. The lowest category does not mean 'risk free'.

Yield to maturity (%): the yield to maturity is the average yield generated by an investment each year if it is held until expiry.

Important legal information

Source: GAM, unless otherwise stated. (Where applicable and, unless otherwise noted, performance is shown net of fees, on a NAV to NAV basis). GAM has not independently verified the information from other sources and GAM gives no assurance, expressed or implied, as to whether such information is accurate, true or complete. This document is not intended for distribution to or use by persons or entities with nationality of or with their residence, domicile or registered office in a State or Country in which such distribution, publication, making available or use is contrary to laws or other regulations. The responsibility for the further use of fund descriptions contained in this document lies solely with the intermediary. Nothing contained herein constitutes investment, legal, tax or other advice, nor is it to be solely relied on in making an investment or other decision. This document qualifies as marketing material. The views expressed herein are those of the manager at the time and are subject to change. The price of shares may go down as well as up and the price will depend on fluctuations in financial markets outside GAM's control. As a result an investor may not get back the amount invested. Past performance is not indicative of future performance and reference to a security is not a recommendation to buy or sell that security. Allocations and holdings are subject to change. This document is a mere advertisement and not an invitation to invest in any GAM product or strategy. Investments should only be made after a thorough reading of the current prospectus, the collective investment agreement (contractual funds), the articles of association/investment regulations/company agreement (corporate funds), the Key Information Document/Key Investor Information Document (KID/KIID, BIB or similar) and the current annual and semi-annual reports (the legal documents), as well as after consulting an independent finance and tax specialist. The legal documents can be obtained in hard copy and free of charge from the addresses indicated below. Some of the sub-funds may not be registered for sale in all jurisdictions. Therefore, no active marketing must be carried out for them. Subscriptions will only be received and shares or units issued on the basis of the current fund prospectus. Shares of the fund have not been registered under the US Securities Act of 1933, as amended (the "Securities Act") and the fund is not registered under the US Investment Company Act of 1940, as amended (the "Company Act"). Accordingly, such shares may not be offered, sold or distributed in the United States or to US persons unless an exemption from registration under the Securities Act and the Company Act is available. In addition, certain GAM products are closed to all US investors. This material/presentation mentions one or several sub-funds of GAM Funds domiciled in Luxembourg, registered office center, 5 Heienhaff, L-1736 Senningerberg, Luxembourg, an umbrella investment company with variable capital and segregated liability between the sub-funds, incorporated under the laws of Luxembourg and authorised by the CSSF as a UCITS Fund in accordance with the Directive 2009/65/EC. Management Company is FundRock Management Company S.A., H20 Building, 33, rue de Gasperich L-5826 Hesperange, Luxembourg. AUSTRIA: The legal documents in English and the KID/KIID in German can be obtained free of charge, from the Paying Agent in Austria, Erste Bank der oesterreichischen Sparkassen AG, Graben 21, A-1010 Vienna or on the internet at www.gam.com. BULGARIA: The English version of the FUD/KIID can be obtained, free of charge, on the internet at www.gam.com. CHILE: The fund is registered with the CCR for pension fund purposes only. The Fund can otherwise not be the subject of a public offer in Chile. CYPRUS: The English version of the prospectus and the KID/KIID can be obtained, free of charge, on the internet at www.gam.com or from the representative in Cyprus: Cyprus Development Bank Public Company Ltd, 50 Arch. Makarios III Ave., 1508 Nicosia, Cyprus. DENMARK: This document is destined exclusively for professional or institutional investors in Denmark and shall not be passed on to third parties. Particularly, this document shall not be used as advertising material for distribution to retail investors or any other kind of public offering of the funds, their sub-funds or share categories. The English version of the prospectus, the articles of association and the most recent published annual- and semi-annual report, as well as the Danish version of the KID/KIID, can be obtained free of charge on the internet at www.gam.com. ESTONIA: The English version of the prospectus and the Estonian version of the KID/KIID can be obtained free of charge from the distributor: Swedbank, AS, Livalaia 8, EE-15040 Tallinn or at www.gam.com. FINLAND: The English version of the prospectus and the Finnish version of the KID/KIID can be obtained, free of charge, on the internet at www.gam.com. FRANCE: The prospectus, the annual report and the most recent half-yearly report in English and the KID/KIID in French can be obtained free of charge from the centralising agent in France, CACEIS Bank, 1-3, place Valhubert - 75013 Paris or on the internet at www.gam.com. GERMANY: The legal documents in English and the KID/KIID in German can be obtained free of charge, from the information agent GAM (Luxembourg) S.A. - Zweigniederlassung Deutschland, Bockenheimer Landstr. 51-53 60325 Frankfurt am Main or on the internet at www.gam.com. Paying Agent is DekaBank Deutsche Girozentrale, Hahnstrasse 55, D-60528 Frankfurt am Main. ICELAND: The English version of the prospectus and the Icelandic version of the KID/KIID can be obtained, free of charge, on the internet at www.gam.com. IRELAND: The legal documents can be obtained in English, free of charge, from Bridge Fund Management Limited, Percy Exchange, 8/34 Percy Place, Dublin 4, D04 P5K3 or on the internet at www.gam.com. ITALY: This documents can be obtained in English, tree of charge, from Bridge Fund windingement Limited, Percy Exchange, 8/34 Percy Place, Dublin's 4, Du4 PSA's or on the internet at www.gam.com. ITALY: This document is destribed exclusively for intermediaries appointed by GAM and/or institutional or qualified investors and shall not be passed on to third parties. Particularly, this document shall not be used as advertising material for public distribution or any other kind of public offering of the funds, their sub-funds or share categories. The Prospectus, the Key Information Document/Key Investor Information Document-KID/KIID, the annual, the semi-annual reports as well as the subscription form and the Italian distribution partners' list of each subfund are not included in the above mentioned restriction. The English version of the prospectus and the Latvian version of the KID/KIID can be obtained free of charge, on the internet at www.gam.com



LIECHTENSTEIN: The legal documents in English and the KID/KIID in German, can be obtained free of charge from the paying agent Liechtenstein LGT Bank AG, Herrengasse 12, FL-9490 Vaduz or on the internet at www.gam.com. LITH/MAIN: The English version of the prospectus and the Lithuanian version of the KID/KIID can be obtained free of charge from the authorized representative: Swedbank AB, Konstitucips pp. 20A, LT - 03502 Vinitus or at www.gam.com. LUXEMBOURG: The legal documents in English can be obtained free of charge, from FundRock Management Company S.A. or on the internet at www.gam.com. NETHERLANDS: The English version of the prospectus and the Norwegian version of the KID/KIID can be obtained, free of charge, on the internet at www.gam.com. NORWAY: The English version of the VERNAMS: The English version o