**Fund description** 

# GAM Local Emerging Bond B EUR Hdg Acc

Marketing Material - Data as of 31.01.2025

# NAV per share EUR 158.37

#### Investment objective and overview

The fund invests primarily in bonds issued by debtors in emerging markets and/or which are denominated in or pegged to the respective local currency. The fund is suitable for investors with a high risk tolerance as an additional basis in a globally diversified portfolio

#### Opportunities

The Fund invests broadly across various bond categories, currencies and countries, in accordance with its flexible investment strategy.

The Fund invests in a broadly diversified bond universe and seeks various opportunities for returns.

The Fund gives investors easy access to emerging markets corporate bonds, which may offer attractive potential returns in various countries and

The objective is to identify the potential investments that, in the Investment manager's opinion, are attractive and could generate positive

A highly qualified and experienced management team actively manages the Fund.

Capital at Risk: All financial investments involve an element of risk. Therefore, the value of the investment and the income from it will vary and the initial investment amount cannot be guaranteed.

Counterparty / Derivatives Risk: If a counterparty to a financial derivative contract were to default, the value of the contract, the cost to replace it

and any cash or securities held by the counterparty to facilitate it, may be lost.

Credit Risk / Debt Securities: Bonds may be subject to significant fluctuations in value. Bonds are subject to credit risk and interest rate risk.

Credit Risk / Non-Investment Grade: Non-investment grade securities, which will generally pay higher yields than more highly rated securities, will be subject to greater market and credit risk, affecting the performance of the Fund. Currency Risk: The value of investments in assets that are denominated in currencies other than the base currency will be affected by changes in the relevant exchange rates which may cause a decline.

Interest Rate Risk: A rise or fall in interest rates causes fluctuations in the value of fixed income securities, which may result in a decline or an

se in the value of such investments Market Risk / Emerging Markets: Emerging markets will generally be subject to greater political, market, counterparty and operational risks.

Special Country Risk / China: Changes in China's political, social or economic policies may significantly affect the value of the Fund's investments. China's tax law is also applied under policies that may change without notice and with retrospective effect.

List Not Exhaustive: This list of risk factors is not exhaustive. Please refer to the relevant Fund's prospectus

## **Fund performance**

Performance in %		Cumulative						А	Annualised			
	YTD	1M	3M	6M	1Y	2Y	3Y	5Y	Since launch	3Y	5Y	Since launch
Fund	1.93	1.93	-1.72	-1.46	-4.05	-1.20	-8.40	-18.16	11.29	-2.88	-3.92	0.57
Benchmark	0.70	0.70	0.91	1.50	2.64	6.95	-2.46	-6.27	14.74	-0.83	-1.28	0.74
Rolling performan	ce											
Jan - Jan (%)			2020 - 20	)21	2021	- 2022	2	2022 - 2023	20	23 - 2024	20	024 - 2025
Fund			0	.32		-10.94		-7.29		2.97		-4.05
Benchmark			3	.27		-6.95		-8.80		4.20		2.64

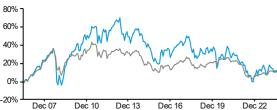
# Fund statistics

Statistic	Fund	Benchmark
Annualised standard deviation (%)	11.85	5.16
Beta	1.79	n.a.
Correlation	0.75	n.a.
Sharpe ratio**	-0.45	-0.64
Tracking error (%)	8.65	n.a.
* Computed over 3 years		
**Risk free rate is Average EUR 1 Month		

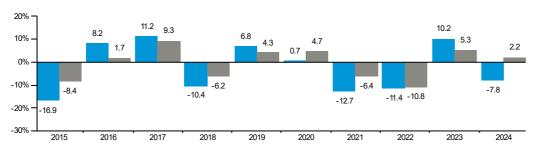
# Portfolio statistics

Statistic	Fund	Benchmark
Average maturity in years	7.11	7.65
Modified duration	5.09	5.21
Yield to maturity (%)	7.20	6.89

# Performance - % Growth



## Calendar year performance in %



## Key to charts and tables:

Fund: GAM Local Emerging Bond B EUR Hdg Acc Benchmark: JPM GBI-EM Global Diversified Composite Hedged in EUR

Past performance is not an indicator of future performance and current or future trends. The performance values refer to the net asset value and are calculated without the commission and costs incurred on issue, redemption or swapping (e.g. transaction and custody costs of the investor). The fund does not include the security of capital which is characteristic of a deposit with a bank or building society. The indications are based on figures denominated in EUR. If this currency is different from the currency of the country in which the investor is resident, the return may increase or decrease as a result

Before subscribing, please read the prospectus and the KID/KIID which are available at www.gam.com or from your distributor.

Benchmark: Until 01 07 2019 JPM FI MI+ Composite Hedged



## Risk profile

Lower risk	Higher risk				
Typically lower rewards	Typically higher rewards				
1 2 3	4	5 6 7			

#### **Fund facts**

Fund management company: FundRock Management Company S.A Investment management company: GAM International Management Limited

Fund managed by: Paul McNamara, Michael Biggs,

Markus Heider

Legal structure: SICAV (LU) - Partie I Domicile: Luxembourg
Benchmark: JPM GBI-EM Global Diversified

Composite Hedged in EUR

IA Sector: Global Emerging Markets Bond - Local

Currency Inception date of the fund: 28.04.2000 Inception date of the class: 31.05.2006 Total fund assets: EUR 201.77 m Base currency of the class: EUR Currency hedging: hedged against base currency

Dealing day: Daily Subscriptions (Cut off): Daily (15:00 CET) Redemptions (Cut off): Daily (15:00 CET)
Management fee: 1.40%

Please see the current fund prospectus for

further details on fees and charges. Ongoing charge: 1.95%, 30.06.2024 ISIN: LU0256064774

Bloomberg: JBLEMAB LX SEDOL: B3Y70X0 Valoren: 2566424

Data sources: RIMES, Bloomberg

#### **Contact details**

FundRock Management Company S.A H20 Building, 33. rue de Gasperich. L-5826 Hesperange Luxembourg Tel: +352 (0)2 6484401

For updates on this fund see www.gam.com, Access

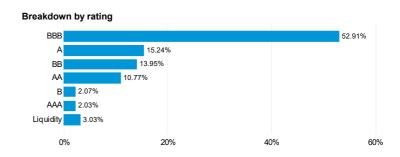
may be subject to certain restrictions.



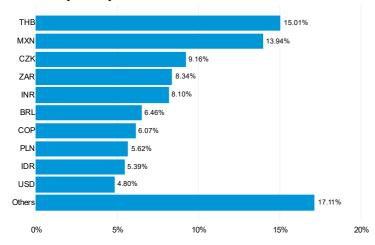
#### Asset allocation

#### Top 10 holdings

Name	% of Fund
Thailand Government Bond 2.25% 17/03/2027	13.57
Mexican Bonos 8.5% 31/05/2029	10.87
Republic of South Africa Government Bond 8.5% 31/01/2037	5.89
Czech Republic Government Bond 1.2% 13/03/2031	5.36
India Government Bond 7.26% 06/02/2033	4.77
Republic of Poland Government Bond 2.75% 25/04/2028	4.59
Brazil Notas do Tesouro Nacional Serie F 10% 01/01/2031	4.02
Indonesia Treasury Bond 8.375% 15/04/2039	4.01
Malaysia Government Bond 3.844% 15/04/2033	3.74
India Government Bond 7.1% 08/04/2034	3.32
Total	60.14



#### Breakdown by currency



Allocations and holdings are subject to change. Past performance is not an indicator of future performance and current or future trends.

Breakdown by currency. Derivative financial instruments are taken into account with their exposure in the fund breakdowns. The sum of the breakdowns may deviate from 100% if the fund is invested in these instruments. The base currency of this sub fund is defined in the prospectus.

Breakdown by rating: Based on a GAM composite rating which is calculated using an average of various ratings. If the average does not correspond to one of the available categories (e.g. average between AA/AA-/A), the lower rating is used (adjusted downward).

## **Glossary**

Average maturity in years: Average maturity calculates the average maturity period for all the bonds in a portfolio.

Modified duration: a risk indicator that measures the effect of price fluctuations on a bond issue or a portfolio of bond issues

Ongoing charge: the ongoing charge is a measure of the annual expenses incurred by a fund and is expressed as a percentage. It allows an accurate comparison of the costs of funds from different companies to be made.

Risk rating: The summary risk indicator is a combination of a market risk measure and credit risk measure. The market risk measure is based on an annualized volatility measure, calculated over the last 5 years of history if available. Where 5 years' performance history is not available the data is supplemented by proxy fund, benchmark data or a simulated historical series as appropriate. This profile is determined using historical data, as such may not be a reliable indication for the future in the credit risk measure is assessing credit and concentration risk within the portfolio. The indicators are not guaranteed and may shift over time. The lowest category does not mean 'risk free'.

Yield to maturity (%): the yield to maturity is the average yield generated by an investment each year if it is held until expiry

# Important legal information

Source: GAM, unless otherwise stated. (Where applicable and, unless otherwise noted, performance is shown net of fees, on a NAV to NAV basis). GAM has not independently verified the information from other sources and GAM gives no assurance, expressed or implied, as to whether such information is accurate, true or complete. This document is not intended for distribution to or use by persons or entities with nationality of or with their residence, domicial or registered office in a State or Country in which such distribution, publication, publication, making available or use is contrary to laws or other registered office in a State or Country in which such distribution, publication, making available or use is contrary to laws or other registered office in a State or Country in which such distribution, publication, making available or use is contrary to laws or other registered office in a state or Country in which such as a state of the manager at the time and are subject to change. The price of shares may go down as well as up and the price will be performed in a state of the manager at the time and are subject to change. The price of shares may go down as well as up and the price will be price of shares may go down as well as up and the price will be price of shares may go down as well as up and the price will be price of shares may go down as well as up and the price will be price of shares may go down as well as up and the price will be price of shares and the price of shares are advertisement and not an investion and the price of shares are advertisement and not an investion and the price of shares are advertisement and not an investion and the price of shares are advertisement and not an investion of a share and the price of shares are advertisement and the shares of association/investment regulations: Comprehensive shares and the shares of association/investment regulations company agreement (contractual funds), the articles of association/investment and the price of shares and the shares of association/in



version of the prospectus and the Latvian version of the KID/KIID can be obtained free of charge from the authorized representative: Swedbank AS, Balasta dambis 1a, LV-1048 Riga or at www.gam.com. LITHUANIA: The English version of the prospectus and the Lithuanian version of the KID/KIID can be obtained free of charge from the authorized representative: Swedbank AB, Konstitucijos pr. 204, LT- 03502 Vilnius or at www.gam.com. LUXEMBOURG: The legal documents in English one be obtained free of charge from the authorized representative: Swedbank AB, Konstitucijos pr. 204, LT- 03502 Vilnius or at www.gam.com. LUXEMBOURG: The legal documents in English can be obtained free of charge, from FundRock Management Company SA, or on the Internet at www.gam.com. NORWAY: The English version of the prospectus and the Norwegian version of the KID/KIID can be obtained, free of charge, and the Dutch version of the KID/KIID can be obtained, free of charge, on the internet at www.gam.com. PORTUGAL: The English version of the prospectus and the Portuguese version of the KID/KIID can be obtained, free of charge, on the internet at www.gam.com. PORTUGAL: The English version of the prospectus and the Portuguese version of the KID/KIID can be obtained, free of charge, on the internet at www.gam.com. PORTUGAL: The English version of the prospectus and the Portuguese version of the KID/KIID can be obtained, free of charge, from the Paying Agent, MFE Mutual Funds Exchange AB, Linnégatan Can be obtained in English version of the prospectus and the Swedish version of the KID/KIID can be obtained free of charge, from the Swiss Representative: Carne Global Fund Managers (Schweiz) AG, Cartenstrasse 25, CH-8002 Zurich or on the internet at www.gam.com. SWITZERLAND: The legal documents can be obtained in German, free of charge, from the Swiss Representative: Carne Global Fund Managers (Schweiz) AG, Cartenstrasse 25, CH-8002 Zurich or on the internet at www.gam.com. Switzer AB, Cap 2801 King AB, Cap 2801 King 2801 King 2801 King 2801 King 2801 Kin