GAM Local Emerging Bond B USD Acc

Marketing Material - Data as of 30.06.2024 NAV per share USD 275.74

Fund description

Investment objective and overview

The fund invests primarily in bonds issued by debtors in emerging markets and/or which are denominated in or pegged to the respective local currency. The fund is suitable for investors with a high risk tolerance as an additional basis in a globally diversified portfolio.

Opportunities

The Fund invests broadly across various bond categories, currencies and countries, in accordance with its flexible investment strategy.

The Fund invests in a broadly diversified bond universe and seeks various opportunities for returns.

The Fund gives investors easy access to emerging markets corporate bonds, which may offer attractive potential returns in various countries and

The objective is to identify the potential investments that, in the Investment manager's opinion, are attractive and could generate positive

A highly qualified and experienced management team actively manages the Fund.

Capital at Risk: all financial investments involve an element of risk. Therefore, the value of the investment and the income from it will vary and the initial investment amount cannot be guaranteed.

Counterparty / Derivatives Risk: if a counterparty to a financial derivative contract were to default, the value of the contract, the cost to replace it

and any cash or securities held by the counterparty to facilitate it, may be lost.

Credit Risk / Debt Securities: bonds may be subject to significant fluctuations in value. Bonds are subject to credit risk and interest rate risk.

Credit Risk / Non-Investment Grade: non-investment grade securities, which will generally pay higher yields than more highly rated securities, will be subject to greater market and credit risk, affecting the performance of the Fund.

Currency Risk: the value of investments in assets that are denominated in currencies other than the base currency will be affected by changes in the relevant exchange rates which may cause a decline.

Interest Rate Risk: a rise or fall in interest rates causes fluctuations in the value of fixed income securities, which may result in a decline or an

Market Risk / Emerging Markets: emerging markets will generally be subject to greater political, market, counterparty and operational risks.

Special Country Risk / China: changes in China's political, social or economic policies may significantly affect the value of the Fund's investments. China's tax law is also applied under policies that may change without notice and with retrospective effect.

List Not Exhaustive: This list of risk factors is not exhaustive. Please refer to the relevant Fund's Prospectus

Fund performance

Performance - % Growth

200% 150% 100% 50%

0% -50% Dec 00

Performance in %	Cumulative							Annualised		
	YTD	1M	3M	1Y	3Y	5Y	Since launch	3Y	5Y	Since launch
Fund	-6.02	-1.45	-2.79	-2.28	-8.51	-9.29	175.74	-2.92	-1.93	4.28
Benchmark	-3.71	-1.08	-1.63	0.67	-9.49	-6.27	120.35	-3.27	-1.28	3.32
Rolling performance										
Jun - Jun (%)		2019 - 2	2020	2020 - 2	021	2021 - 20	022	2022 - 2023	20	23 - 2024
Fund		-	4.82	4	1.17	-16	3.30	11.86		-2.28
Benchmark		-	2.82	e	6.57	-19	.28	11.38		0.67

Fund statistics

Statistic	Fund	Benchmark
Annualised standard deviation (%)	11.05	10.53
Beta	1.03	n.a.
Correlation	0.98	n.a.
Sharpe ratio**	-0.56	-0.62
Tracking error (%)	2.23	n.a.
* Computed over 3 years		
**Risk free rate is Average USD 1 Month		

Portfolio statistics

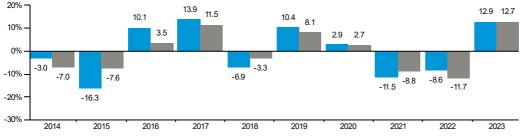
Statistic	Fund	Benchmark
Average maturity in years	7.24	7.16
Modified duration	5.12	4.96
Yield to maturity (%)	8.03	6.98

Calendar year performance in %

Dec 04

Dec 08

Dec 12



Key to charts and tables:

Fund: GAM Local Emerging Bond B USD Acc Benchmark: JPM GBI-EM Global Diversified Composite in USD

Past performance is not an indicator of future performance and current or future trends. The performance values refer to the net asset value and are calculated without the commission and costs incurred on issue, redemption or swapping (e.g. transaction and custody costs of the investor). The fund does not include the security of capital which is characteristic of a deposit with a bank or building society. The indications are based on figures denominated in USD. If this currency is different from the currency of the country in which the investor is resident, the return may increase or decrease as a result

Before subscribing, please read the prospectus and the KID/KIID which are available at www.gam.com or from your distributor.

Benchmark: Until 01.07.2019 JPM ELMI+ Composite Unhedged.



Risk profile

Lower risk		Higher risk			
Typically lower rewards		Typically higher rewards			
1 2 3	4	5 6 7			

Fund facts

Fund management company: GAM (Luxembourg)

Investment management company: GAM

International Management Limited
Fund managed by: Paul McNamara, Michael Biggs,

Markus Heider

Legal structure: SICAV (LU) - Partie I Domicile: Luxembourg
Benchmark: JPM GBI-EM Global Diversified Composite in USD

IA Sector: Global Emerging Markets Bond - Local

Currency Inception date of the fund: 28.04.2000

Inception date of the class: 28.04.2000 Total fund assets: USD 406.17 m Base currency of the class: USD Currency hedging: not hedged against base currency

Dealing day: Daily

Subscriptions (Cut off): Daily (15:00 CET) Redemptions (Cut off): Daily (15:00 CET)

Management fee: 1.40%

Please see the current fund prospectus for further details on fees and charges Ongoing charge: 1.95%, 31.12.2023

ISIN: LU0107852195 Bloomberg: JBLEMBB LX SEDOL: B8K5DZ6 Valoren: 1047925 WKN: 933785

Data sources: RIMES, Bloomberg

Contact details

GAM (Luxembourg) S.A. Grand-Rue 25 1661 Luxembourg Tel: +352 26 48 44 01

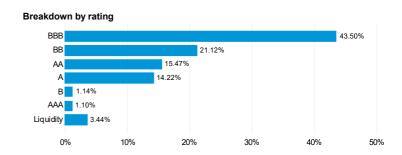
For updates on this fund see www.gam.com. Access may be subject to certain restrictions.



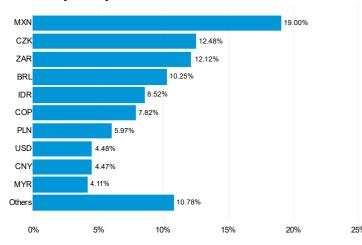
Asset allocation

Top 10 holdings

Name	% of Fund
Mexican Bonos 8.5% 31/05/2029	13.56
Czech Republic Government Bond 1.2% 13/03/2031	6.44
Republic of South Africa Government Bond 8.5% 31/01/2037	6.41
Brazil Notas do Tesouro Nacional Serie F 10% 01/01/2029	4.91
Republic of Poland Government Bond 2.75% 25/04/2028	4.21
Indonesia Treasury Bond 7.5% 15/08/2032	3.99
Rec Fxd MXN 8.31 (12May23-05May28) v MXIBTIIE28 @	3.73
Mexican Bonos 10% 20/11/2036	3.72
Czech Republic Government Bond 0.05% 29/11/2029	3.56
Colombian TES 7% 30/06/2032	3.51
Total	54.04



Breakdown by currency



Allocations and holdings are subject to change. Past performance is not an indicator of future performance and current or future trends.

Breakdown by currency: Derivative financial instruments are taken into account with their exposure in the fund breakdowns. The sum of the breakdowns may deviate from 100% if the fund is invested in these instruments. The base currency of this sub fund is defined in the prospectus.

Breakdown by rating: Based on a GAM composite rating which is calculated using an average of various ratings. If the average does not correspond to one of the available categories (e.g. average between AA/AA-/A), the lower rating is used (adjusted downward).

Glossary

Average maturity in years: Average maturity calculates the average maturity period for all the bonds in a portfolio.

Modified duration: a risk indicator that measures the effect of price fluctuations on a bond issue or a portfolio of bond issues

Ongoing charge: the ongoing charge is a measure of the annual expenses incurred by a fund and is expressed as a percentage. It allows an accurate comparison of the costs of funds from different companies to be made.

Risk rating: The summary risk indicator is a combination of a market risk measure and credit risk measure. The market risk measure is based on an annualized volatility measure, calculated over the last 5 years of history if available. Where 5 years' performance history is not available the data is supplemented by proxy fund, benchmark data or a simulated historical series as appropriate. This profile is determined using historical data, as such may not be a reliable indication for the future in the credit risk measure is assessing credit and concentration risk within the portfolio. The indicators are not guaranteed and may shift over time. The lowest category does not mean 'risk free'.

Yield to maturity (%): the yield to maturity is the average yield generated by an investment each year if it is held until expiry.

Important legal information

Source: GAM, unless otherwise stated, (Where applicable and, unless otherwise noted, performance is shown net of fees, on a NAY to NAV basis). GAM has not independently verified the information from other sources and GAM gives no assurance, expressed or implied, as to whether such information is accurate, nor compilete. This document is not intended for distribution to use by persons or entities with nationality of or with their residence, domicile or registered office in a State or Country in which such distribution, publication, making available or use is contrary to laws or other regulations. The responsibility for the further use of fund descriptions contained in this document in this occument lite solely with the intermediary, Nothing contained herein constitutes investment, legal, tax or other advice, nor is it to be solely relied on in making an investment or other decision. This document qualifies as marketing material. The views expressed herein are those of the manager at the time and are subject to change. The price of shares may go down as well as up and the price will depend on financial markets outside GAM's control. As a result an investor may not get back the amount invested. Past performance is not indicative of future performance and reference to a security is not a recommendation to buy or sell that security. Allocations and holdings are subject to change. This document is a mere advertisement and not an invitation to invest in any GAM product or strategy. Investments should only be made and and semi-animal reports (the legal documents), as well as a single and the current annual and semi-animal reports (the legal documents), as well as a single and the current annual and semi-animal reports (the legal documents), as well as a single and the semi-animal reports (the legal documents), as well as a single and the semi-animal reports (the legal documents), as well as a single and the semi-animal reports (the legal documents), as well as single and an adversage in decided below. Some of the subje



representative: Swedbank AS, Balasta dambis 1a, LV-1048 Riga or at www.gam.com LIECHTENSTEIN: The legal documents in English and the KID/KIID in German, can be obtained free of charge from the paying agent Liechtenstein LGT Bank AG, Herrengasse 12, FL-9490 Vaduz or on the internet at www.gam.com. LITHUANIA: The English version of the prospectus and the Lithuanian version of the KID/KIID can be obtained free of charge from the authorized representative: Swedbank AB, Konstitucijos pr. 204. To 30520 Vilnius or at www.gam.com. LVBMBOURG: The legal documents in English can be obtained free of charge, from GAM (Luxembourg) SA or on the internet at www.gam.com. NETHERLANDS: The English version of the KID/KIID can be obtained, free of charge, on the internet at www.gam.com. NETHERLANDS: The English version of the KID/KIID can be obtained, free of charge, on the internet at www.gam.com. SPAIN: The legal documents can be obtained in English, respectively for the KID/KIID in Spanish, free of charge, from the Paying Agent in Spain, ATL Capital Inversiones AV., SA, Montablan 9, 28014 Madrid or on the internet at www.gam.com. SPAIN: The legal documents can be obtained free of charge, from the KID/KIID in Spanish, free of charge, from the Paying Agent in Spain, ATL Capital Inversiones AV. SA, Montablan 9, 28014 Madrid or on the internet at www.gam.com. SPAIN: The legal documents can be obtained free of charge, from the Swiss Representative: Carne Global Fund Managers (Schweiz). AG, Beethovenstrasse 48, CH-8002 Zurich or on the internet at www.gam.com. Paying Agent is State Street Bank International GmbH, Munich, Zurich Branch, Beethovenstrasse 19, CH-8027 Zurich. UNITED KINGDOM: As far as UCITS described herein are recognised schemes under section 264 of the Financial Services and Markets Act 2000: Copies of the legal documents can be obtained in English, free of charge, from the Facilities Agent GAM Sterling Management Limited, 8 Finabury Circus, London ECZM 7GB (authorised and regulated by the FCA) or on the internet at www