Monthly Factsheet | 30 NOVEMBER 2024

For professional and accredited investors only. Not for further distribution. Marketing communication. Refer to the Fund prospectus, KID/KIID and/or offering documents before making investment decisions.

Wellington Global Impact Bond Fund

WELLINGTON MANAGEMENT®

USD DL Accumulating Unhedged

SUMMARY RISK INDICATOR



Capital at risk: please refer to the bottom of this page for details about the Summary Risk Indicator.

MORNINGSTAR™ RATING*: ★★

FUND DETAILS

Fund Inception: April 2019 Share Class Inception: November 2021 Fund Assets: USD 905.2 million NAV: USD 9.64 Currency Hedging Type: Unhedged

KEY INFORMATION

Domicile: Ireland
Regulatory Regime: UCITS
Legal Structure: Public Limited Company
Dealing Frequency: Daily
Country Registration: Ireland, Italy, Singapore, Switzerland.
ISIN: IE000W0ZD4P0

FUND CHARACTERISTICS

	Fund	Benchmark				
Average Quality *:	AA-	AA-				
Effective Duration:	6.2 yrs	6.5 yrs				
Yield to Worst:	5.1%	4.8%				
Ontion Adjusted Spread	80 hns	_				

"Quality ratings are based on the middle of Moody's, S&P, and Fitch (split low). Ratings do not apply to the Fund itself. Ratings may change.

FEES AND PRICING

Minimum Investment: USD 5,000

Management Fee: 0.30% p.a.

Ongoing Charges Figure *: 1.50%

*The ongoing charges figure excludes Fund transaction costs, except in the case of depositary fees and an entry/exit charge paid by the Fund when buying or selling Shares in another collective investment undertaking. A detailed description of the charges that apply is set out in the section "Charges and Expenses" in the Prospectus. The ongoing charges figure may change over time. Charges applied will reduce the return potential of investments. | If an investor's own currency is different from the currency shown, costs could increase or decrease due to currency or exchange related fluctuations.

For more information, please visit www.wellingtonfunds.com

SUMMARY OF INVESTMENT OBJECTIVE AND POLICY

The Wellington Global Impact Bond Fund is actively managed and seeks to deliver long-term total returns in excess of the Bloomberg Global Aggregate Index (USD Hedged) by investing primarily in debt issued by companies and organisations, with the belief they are addressing specific environmental and social challenges in a differentiated way through their core products, services and projects. The Fund seeks to improve access to, and the quality of, basic life essentials, reduce inequality and mitigate the effects of climate change.

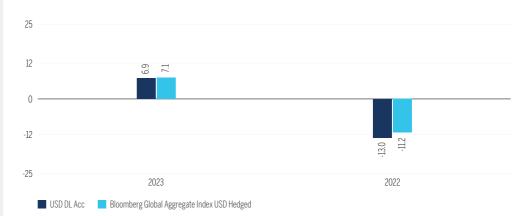
FUND PERFORMANCE (%)

Past performance does not predict future returns.

TOTAL RETURNS NET OF FEES AND EXPENSES

	YTD	1 MO	3 MOS	1 YR	3 YRS	5 YRS	10 YRS	SINCE INCEPTION
USD DL Acc	4.0	1.1	0.4	7.4	-1.3	-	-	-1.2
Bloomberg Global Aggregate Index USD Hedged	4.2	1.2	1.0	7.5	-0.4	-	-	-0.3

CALENDAR YEAR RETURNS



DISCRETE ANNUAL PERFORMANCE

									DEC '15 - NOV '16	
USD DL Acc	7.4	2.5	-12.7	-	-	-	-	-	-	-
Bloomberg Global Aggregate Index USD Hedged	7.5	2.6	-10.5	-	-	-	-	-	-	-

Past results are not necessarily indicative of future results and an investment can lose value.

The inception date of the USD DL Acc share class is 12 November 2021. | Periods greater than one year are annualised. | If an investor's own currency is different from the currency in which the fund is denominated, the investment return may increase or decrease as a result of currency fluctuations. | Fund returns shown are net of USD DL Acc share class fees and expenses. Fund returns shown are net of actual (but not necessarily maximum) withholding and capital gains tas but are not otherwise adjusted for the effects of taxation and assume reinvestment of dividends and capital gains. The index returns, where applicable, are shown net of maximum withholding tax and assume reinvestment of dividends. | Please note the fund has a swing pricing mechanism in place. | If the last business day of the month is not a business day for the Fund, performance is calculated using the last available NAV. This may result in a performance differential between the fund and the index. | Source: Fund - Wellington Management. Index - Bloomberg.

FUND MANAGEMENT



Campe Goodman, CFA 26 years of experience

Wellington Management Company LLP (WMC) is an independently owned investment adviser registered with the US Securities and Exchange Commission. WMC, along with its affiliates (collectively, Wellington Management), provides investment management and investment advisory services to institutions around the world.] This material and its contents may not be reproduced or distributed, in whole or in part, without the express written consent of Wellington Management. Nothing in this document should be interpreted as advice, nor is it a recommendation to buy or sell shares in Wellington Management Funds (reland) plc (the Fund). Investment in the Fund may not be suitable for all investors. Fund shares are made available only in jurisdictions where such offer or solicitation is lawful. Please read the latest Key Information Document (KID). Prospectus, and latest annual report) before investing. For each country where the Fund S registered for sale, the prospectus, complaints procedure and summary of investor rights in English, and an official language (for Belgium: Dutch, French and German), are available free of charge from the Funds Transfer Agent State Street Fund Services (reland). Limited, 78 Sir John Rogerson's Quay, Dublin 2, Ireland and from https://sites wellington.com/KIDS_wmf/Countries/belgium.html. Complaints can be submitted to the Complaints Officer at the address of the Funds Transfer Agent or by email to Wellington doffering documents can be obtained from shares in an EU Member State by giving 30 working days' notice. I In Switzerland, the Fund offering documents can be obtained from the local Representative are available in English. J Moningstar Rating: *A at 30211/2024. The Information contained herein: (1) is proprietary to Morningstar rating or a are available in English. J Moningstar Rating: *A at 30211/2024. The Information contained herein: (2) is proprietary to Morningstar rating or a sequilable in English. J Moningstar Asting: *A at 30211/2024. The Information contained herein: (2) is proprietar

Monthly Factsheet Wellington Global Impact Bond Fund | USD DL Accumulating Unhedged

WHAT ARE THE RISKS?

BELOW INVESTMENT GRADE: Lower rated or unrated securities may have a significantly greater risk of default than investment grade securities, can be more volatile, less liquid, and involve higher transaction costs

CAPITAL: Investment markets are subject to economic, regulatory, market sentiment and political risks. All investors should consider the risks that may impact their capital, before investing. The value of your investment may become worth more or less than at the time of the original investment. The Fund may experience a high volatility from time to time

CONCENTRATION: Concentration of investments within securities, sectors or industries, or geographical regions may impact performance

CREDIT. The value of a bond may decline, or the issuer/guarantor may fail to meet payment obligations. Typically lower-rated bonds carry a greater degree of credit risk than higher-rated bonds.

CURRENCY: The value of the Fund may be affected by changes in currency exchange rates. Unhedged currency risk may subject the Fund to significant volatility.

EMERGING MARKETS: Emerging markets may be subject to custodial and political risks, and volatility. Investment in foreign currency entails exchange risks.

HEDGING: Any hedging strategy using derivatives may not achieve a perfect hedge

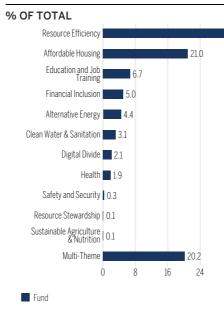
INTEREST RATES: The value of bonds tends to decline as interest rates rise. The change in value is greater for longer term than shorter term bonds

LEVERAGE: The use of leverage can provide more market exposure than the money paid or deposited when the transaction is entered into. Losses may therefore exceed the original amount invested.

SUSTAINABILITY: A Sustainability Risk can be defined as an environmental, social or governance event or condition that, if it occurs, could cause an actual or potential material negative impact on the value of an investment.

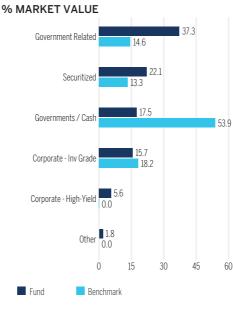
Before subscribing, please refer to the Fund offering documents/prospectus for further risk factors and pre-investment disclosures. For the latest NAV, please visit www.fundinfo.com

THEME DISTRIBUTION



Totals may not add up to 100% due to rounding. | Chart excludes cash and cash

SECTOR DISTRIBUTION

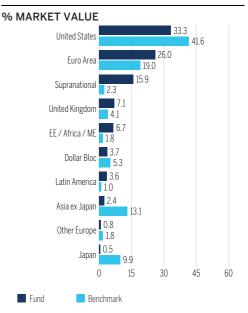


Totals may not add up to 100% due to rounding

GEOGRAPHIC DISTRIBUTION

319

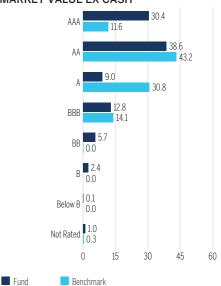
32



Totals may not add up to 100% due to rounding. | EE stands for Emerging Europe & ME stands for Middle Eas

QUALITY DISTRIBUTION

% MARKET VALUE EX CASH



Totals may not add up to 100% due to rounding. J Quality ratings are based on the middle of Moody's, S&P, and Fitch (split low). Ratings do not apply to the Fund itself. Ratings may change

In the following countries, this material is provided by: Canada: Wellington Management Canada ULC, a British Columbia unlimited liability company registered in the provinces of Alberta, British Columbia, Manitoba, New Brunswick, Newfoundland and Labrador, Nova Scotia, Ontario, Prince Edward Island, Quebec, and Saskatchewan in the categories of Portfolio Management Europe GmbH which is authorised and regulated by the German Federal Financial Supervisory Authority (BaFin). Shares of the Fund is not admitted for distributed or marketed in any way to German retail or semi-professional investors if the Fund is not admitted for distribution to these investor categories by BaFin. In Spain CMW registration number 1285 for Wellington Management Funds (Luxembourg) CMW registration number 1182 for within and regulated by the Other vision and regulated by Investment Trusts Association, Japan (TA) and the Type II Financial Instruments Firms Association (T2FIFA). WM Hong Kong and WM Japan are also registered as investment advisers with the SEC however, they will comply with the substantive provisions of the US Investment Advisers Act only with respect to their US clients. @2024 Wellington Management. All rights reserved. WELLINGTON MANAGEMENT FUNDS * is a registered service mark of Wellington Group Holdings LLP | All index data is provided "as is". The Fund described herein is not sponsored or endorsed by the index provider. In no event shall the index provider, its affiliates or any data provider have any liability of any kind in connection with the index data or the Fund described herein. No further distribution or dissemination of the index data is permitted without the index provider's express written consent. | 346N