

# **Wellington Global Impact Bond Fund**

Fund prospectus, KID/KIID and/or offering documents before making investment decisions.

WELLINGTON MANAGEMENT®

**EUR DL Accumulating Hedged** 

# SUMMARY RISK INDICATOR



Lowest Risk
Capital at risk: please refer to the bottom of this page for details about the Summary Risk
Lowisator.

### **FUND DETAILS**

Fund Inception: April 2019

Share Class Inception: November 2021

Fund Assets: USD 867.8 million

**NAV:** EUR 9.02

Currency Hedging Type: NAV Hedged

## **KEY INFORMATION**

Domicile: Ireland

Regulatory Regime: UCITS

Legal Structure: Public Limited Company

**Dealing Frequency:** Daily

Country Registration: Ireland, Italy, Singapore \*, Switzerland.

ISIN: IE0007PHNLB4
\*Restricted scheme

# **FUND CHARACTERISTICS**

	Fund	Benchmark
Average Quality *:	AA-	AA-
Effective Duration:	6.8 yrs	6.6 yrs
Yield to Worst:	5.1%	5.0%
Option Adjusted Spread:	80 bps	-

 $\label{eq:continuous} $$ ``Quality ratings are based on the middle of Moody's, S&P, and Fitch (split low). Ratings do not apply to the Fund itself. Ratings may change.$ 

### **FEES AND PRICING**

Minimum Investment: USD 5,000 Management Fee: 0.30% p.a. Ongoing Charges Figure \*: 1.50%

\*The ongoing charges figure excludes Fund transaction costs, except in the case of depositary fees and an entry/exit charge paid by the Fund when buying or selling Shares in another collective investment undertaking. A detailed description of the charges that apply is set out in the section "Charges and Expenses" in the Prospectus. The ongoing charges figure may change over time. Charges applied will reduce the return potential of investments. | If an investor's own currency is different from the currency shown, costs could increase or decrease due to currency or exchange related fluctuations.

For more information, please visit

www.wellingtonfunds.com

### SUMMARY OF INVESTMENT OBJECTIVE AND POLICY

The Wellington Global Impact Bond Fund is actively managed and seeks to deliver long-term total returns in excess of the Bloomberg Global Aggregate Index (USD Hedged) by investing primarily in debt issued by companies and organisations, with the belief they are addressing specific environmental and social challenges in a differentiated way through their core products, services and projects. The Fund seeks to improve access to, and the quality of, basic life essentials, reduce inequality and mitigate the effects of climate change.

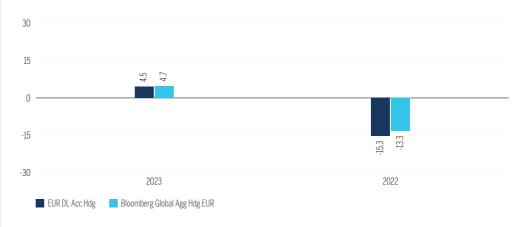
### **FUND PERFORMANCE (%)**

Past performance does not predict future returns.

### TOTAL RETURNS NET OF FEES AND EXPENSES

	YTD	1 MO	3 MOS	1 YR	3 YRS	5 YRS	10 YRS	SINCE INCEPTION
EUR DL Acc Hdg	2.3	0.8	3.3	6.0	-	-	-	-3.6
Bloomberg Global Agg Hdg EUR	2.1	0.9	3.5	5.6	-	-	-	-2.7

#### CALENDAR YEAR RETURNS



# **DISCRETE ANNUAL PERFORMANCE**

SEP '23 - SEP '22 - SEP '21 - SEP '20 - SEP '19 - SEP '18 - SEP '17 - SEP '16 - SEP '15 - SEP '14 - AUG '24 AUG '23 AUG '22 AUG '21 AUG '20 AUG '19 AUG '18 AUG '17 AUG '16 AUG '15

EUR DL Acc Hdg	6.0	-2.6	-	-	-	-	-	-	-	-
Bloomherg Clobal Agg Hdg FLIR	5.6	-2 N								_

Past results are not necessarily indicative of future results and an investment can lose value.

The inception date of the EUR DL Acc Hdg share class is 12 November 2021. | Periods greater than one year are annualised. | If an investor's own currency is different

The inception date of the EUR DL Acc Hog share class is 12 November 2021. J Periods greater than one year are annualised. If an investor's own currency is different from the currency in which the fund is denominated, the investment return may increase or decrease as a result of currency fluctuations. J Fund returns shown are net of EUR DL Acc Hog share class fees and expenses. Fund returns shown are net of actual (but not necessarily maximum) withholding and capital gains tax but are not otherwise adjusted for the effects of taxation and assume reinvestment of dividends and capital gains. The index returns, where applicable, are shown net of maximum withholding tax and assume reinvestment of dividends. J Please note the fund has a swing pricing mechanism in place. Index - Bloomberg, J If the last business day of the month is not a business day for the Fund, performance is calculated using the last available NAV. This may result in a performance differential between the fund and the index. J Source: Fund - Wellington Management.

### **FUND MANAGEMENT**



Campe Goodman, CFA 26 years of experience

# Monthly Factsheet Wellington Global Impact Bond Fund | EUR DL Accumulating Hedged

### WHAT ARE THE RISKS?

BELOW INVESTMENT GRADE: Lower rated or unrated securities may have a significantly greater risk of default than investment grade securities, can be more volatile, less liquid, and involve higher transaction costs.

CAPITAL: Investment markets are subject to economic, regulatory, market sentiment and political risks. All investors should consider the risks that may impact their capital, before investing. The value of your investment may become worth more or less than at the time of the original investment. The Fund may experience a high volatility from time to time

**CONCENTRATION:** Concentration of investments within securities, sectors or industries, or geographical regions may impact performance.

CREDIT: The value of a bond may decline, or the issuer/guarantor may fail to meet payment obligations. Typically lower-rated bonds carry a greater degree of credit risk than higher-rated bonds.

CURRENCY: The value of the Fund may be affected by changes in currency exchange rates. Unhedged currency risk may subject the Fund to significant volatility.

EMERGING MARKETS: Emerging markets may be subject to custodial and political risks, and volatility. Investment in foreign currency entails exchange risks.

**HEDGING:** Any hedging strategy using derivatives may not achieve a perfect hedge.

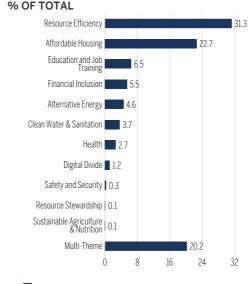
INTEREST RATES: The value of bonds tends to decline as interest rates rise. The change in value is greater for longer term than shorter term bonds

**LEVERAGE:** The use of leverage can provide more market exposure than the money paid or deposited when the transaction is entered into. Losses may therefore exceed the original amount invested.

SUSTAINABILITY: A Sustainability Risk can be defined as an environmental, social or governance event or condition that, if it occurs, could cause an actual or potential material negative impact on the value of an investment.

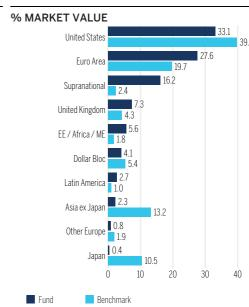
Before subscribing, please refer to the Fund offering documents/prospectus for further risk factors and pre-investment disclosures. For the latest NAV, please visit www.fundinfo.com.

## THEME DISTRIBUTION



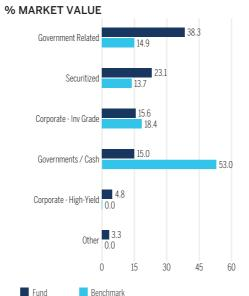
Totals may not add up to 100% due to rounding. | Chart excludes cash and cash equivalents

## **GEOGRAPHIC DISTRIBUTION**



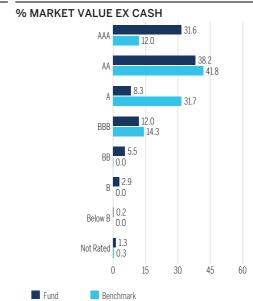
Totals may not add up to 100% due to rounding. | EE stands for Emerging Europe & ME stands for Middle East.

# SECTOR DISTRIBUTION



Totals may not add up to 100% due to rounding

# QUALITY DISTRIBUTION



Totals may not add up to 100% due to rounding. | Quality ratings are based on the middle of Moody's, S&P, and Fitch (split low). Ratings do not apply to the Fund itself. Ratings may change.

In the following countries, this material is provided by: Canada: Wellington Management Canada ULC, a British Columbia unlimited liability company registered in the provinces of Alberta, British Columbia, Manitoba, New Brunswick, Newfoundland and Labrador, Nova Scotia, Ontario, Prince Edward Island, Quebec, and Saskatchewan in the categories of Portfolio Management Market Dealer. UK: Wellington Management International Limited (WMIL), authorised and regulated by the Financial Conduct Authority (Reference number: 208573). Europe (ex. UK and Świtzerland): marketing entity Wellington Management International Supervisory Authority (BaFin). Shares of the Fund may not be distribution to these investor categories by BaFin. In Spain CNMV registration number: 1285 for Wellington Management Funds (Luxembourg) CNMV registration number: 1286 for Wellington Management Funds (Luxembourg) CNMV registration number: 1287 for Wellington Management Funds (Luxembourg) CNMV registration number: 1286 for Wellington Management International Supervisory Authority ("DFSA"). To the extent floor of the Europe Composition of the Pund for the Pund of the Pund for the Pund