#### Monthly Factsheet | 30 SEPTEMBER 2024

For professional and accredited investors only. Not for further distribution. Marketing communication. Refer to the Fund prospectus, KID/KIID and/or offering documents before making investment decisions.

# WELLINGTON MANAGEMENT®

# Wellington Blended Opportunistic Emerging Markets Debt Fund

## **GBP N Accumulating Hedged**

## SUMMARY RISK INDICATOR

1	2	3	4	5	6	7
Lowes	Risk High				est Risk	

Capital at risk: please refer to the bottom of this page for details about the Summary Risk Indicator

#### **FUND DETAILS**

Fund Inception: April 2019 Share Class Inception: April 2019 Fund Assets: USD 1.5 billion NAV: GBP 10.54 Currency Hedging Type: NAV Hedged

## **KEY INFORMATION**

#### Domicile: Ireland

Regulatory Regime: UCITS Legal Structure: Public Limited Company Dealing Frequency: Daily Country Registration: Austria, Denmark, Finland, France, Germany, Ireland, Italy, Luxembourg, Netherlands, Norway, Singapore\*, Spain, Sweden, Switzerland, United Kingdom. ISIN: IE00BJ09MS11 \*Restricted scheme

#### FUND CHARACTERISTICS

	Fund	Benchmark
Effective Duration:	5.9 yrs	6.0 yrs
Yield to Worst:	7.2%	6.4%
Local Market Exposure:	68.7%	-

#### FEES AND PRICING

Minimum Investment: USD 5 000

#### Management Fee: 0.55% p.a.

Ongoing Charges Figure \*: 0.76%

\*The ongoing charges figure excludes Fund transaction costs, except in the case of A depositary fees and an entry/exit charge paid by the fund when buying or selling Shares in another collective investment undertaking. A detailed description of the charges that apply is set out in the section "Charges and Expenses" in the Prospectus. The ongoing charges figure may change over time. Charges applied will reduce the return potential of investments. | If an investor's own currency is different from the currency shown, costs could increase or decrease due to currency or exchange related fluctuations.

For more information, please visit www.wellingtonfunds.com

## SUMMARY OF INVESTMENT OBJECTIVE AND POLICY

The Wellington Blended Opportunistic Emerging Markets Debt Fund seeks long-term total returns. The Investment Manager will actively manage the Fund against a blended index of 50% JPMorgan Emerging Market Bond Index - Global Diversified and 50% JPMorgan Government Bond Index - Emerging Markets Global Diversified, seeking to achieve the objective by investing primarily in a diversified portfolio of US Dollar and local currency denominated emerging markets debt securities and currency instruments.

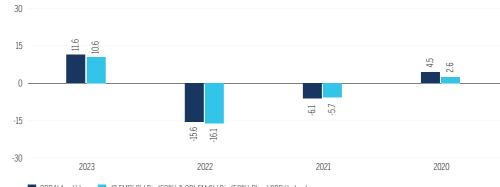
#### **FUND PERFORMANCE (%)**

Past performance does not predict future returns.

## TOTAL RETURNS NET OF FEES AND EXPENSES

	YTD	1 MO	3 MOS	1 YR	3 YRS	5 YRS	10 YRS	SINCE INCEPTION
GBP N Acc Hdg	5.9	2.7	7.5	15.4	-0.7	0.2	-	1.0
JP EMBI Gbl Div (50%) & GBI-EM Gbl Div (50%) Blend GBP Hedged	6.4	2.5	7.4	15.3	-1.0	-0.3	-	0.4

#### CALENDAR YEAR RETURNS



GBP N Acc Hdg JP EMBI Gbl Div (50%) & GBI-EM Gbl Div (50%) Blend GBP Hedged

#### DISCRETE ANNUAL PERFORMANCE

	OCT '23 -	OCT '22 -	OCT '21 -	OCT '20 -	OCT '19 -	OCT '18 -	OCT '17 -	OCT '16 -	OCT '15 -	OCT '14 -
	SEP '24	SEP '23	SEP '22	SEP '21	SEP '20	SEP '19	SEP '18	SEP '17	SEP '16	SEP '15
GBP N Acc Hdg	15.4	10.3	-23.1	3.8	-0.5	-	-	-	-	-
JP EMBI GbI Div (50%) & GBI-EM GbI Div (50%) Blend GBP Hedged	15.3	10.1	-23.5	3.0	-1.6	-	-	-	-	-

#### Past results are not necessarily indicative of future results and an investment can lose value.

The inception date of the GBP N Acc Hdg share class is 1 April 2019. | Periods greater than one year are annualised. | If an investor's own currency is different from the currency in which the fund is denominated, the investment return may increase or decrease as a result of currency fluctuations. | Fund returns shown are net of GBP N Acc Hdg share class fees and expenses. Fund returns shown are net of actual (but not necessarily maximum) withholding and capital gains tax but are not otherwise adjusted for the effects of taxation and assume reinvestment of dividends and capital gains. The index returns, where applicable, are shown net of maximum withholding tax and assume reinvestment of dividends. I Please note the fund has a swing pricing mechanism in place. If the last business day of the month is not a business day for the Fund, performance is calculated using the last available NAV. This may result in a performance differential between the fund and the index. | Source: Fund - Wellington Management. Index - JP Morgan.

#### **FUND MANAGEMENT**



Kevin Murphy 36 years of experience



Michael Henry 28 years of experience



Gillian Edgeworth 22 years of experience

Wellington Management Company LLP (WMC) is an independently owned investment adviser registered with the US Securities and Exchange Commission. WMC, along with its affiliates (collectively, Wellington Management), provides investment management and Wellington Management Company LLP (WMC) is an independently owned investment adviser registered with the US securities and Exchange Commission. WMC, along with its affiliates (collectively, Wellington Management), provides investment management and advice, nor is it a recommendation to buy or sell shares in Wellington Management Funds (Ireland) plc (the Fund). Investment in the Fund may not be suitable for all investors. Fund shares are made available only in jurisdictions where such offer or solicitation is lawful. Please read the latest Key Information Document (KID), Prospectus, and latest annual report (and semi-annual report) before investing. For each country where the Fund is registered for sale, the prospectus, complaints procedure and summary of investor rights in English, and the KID in English and an official language (for Belgium: Dutch, French and German), are available for all the Complaints Franker Agent State Street Fund Services (Ireland) Limited, 78 Sir John Rogerson's Quay, Dublin 2, Ireland and from https://sites.wellington.com/KIIDS\_wmf/Countries/belgium.thml. Complaints can be submitted to the Complaints Officer at the address of the Funds Transfer Agent or by email to WellingtonGlobalTA@statestreet.com. The Fund is authorised and regulated as a UCITS scheme by the Central Bank of Ireland. The Fund may decide to terminate marketing arrangements for shares in an EU Member State by giving 30 working days' notice. I In Switzerland, the Fund Greing Accuments can be obtained from the local Representative and Paying Agent, BNP Paribas Securities Services, Selnaustrasse 16, 8002 Zurich, Switzerland. The Prospectuses are available in English. | Summary Risk Indicator: based on a combination of market and credit risk measures. Historical data may not be a reliable indication for the future. Risk category shown is not guaranteed and may shift over time. The lowest category does not mean 'risk free'. Please refer to page 2 for more details about risks.

## Monthly Factsheet Wellington Blended Opportunistic Emerging Markets Debt Fund | GBP N Accumulating Hedged

#### WHAT ARE THE RISKS?

BELOW INVESTMENT GRADE: Lower rated or unrated securities may have a significantly greater risk of default than investment grade securities, can be more volatile, less liquid, and involve higher transaction costs.

CAPITAL: Investment markets are subject to economic, regulatory, market sentiment and political risks. All investors should consider the risks that may impact their capital, before investing. The value of your investment may become worth more or less than at the time of the original investment. The Fund may experience a high volatility from time to time.

**CREDIT:** The value of a bond may decline, or the issuer/guarantor may fail to meet payment obligations. Typically lower-rated bonds carry a greater degree of credit risk than higher-rated bonds.

**CURRENCY:** The value of the Fund may be affected by changes in currency exchange rates. Unhedged currency risk may subject the Fund to significant volatility.

EMERGING MARKETS: Emerging markets may be subject to custodial and political risks, and volatility. Investment in foreign currency entails exchange risks.

**HEDGING:** Any hedging strategy using derivatives may not achieve a perfect hedge.

**INTEREST RATES:** The value of bonds tends to decline as interest rates rise. The change in value is greater for longer term than shorter term bonds.

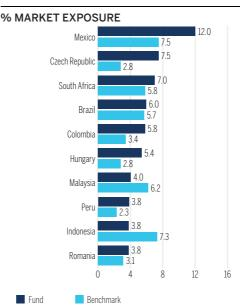
**LEVERAGE:** The use of leverage can provide more market exposure than the money paid or deposited when the transaction is entered into. Losses may therefore exceed the original amount invested.

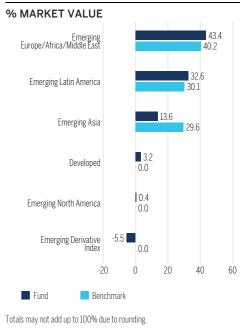
MANAGER: Investment performance depends on the investment management team and their investment strategies. If the strategies do not perform as expected, if opportunities to implement them do not arise, or if the team does not implement its investment strategies successfully; then a fund may underperform or experience losses.

SUSTAINABILITY: A Sustainability Risk can be defined as an environmental, social or governance event or condition that, if it occurs, could cause an actual or potential material negative impact on the value of an investment.

Before subscribing, please refer to the Fund offering documents/prospectus for further risk factors and pre-investment disclosures. For the latest NAV, please visit www.fundinfo.com.

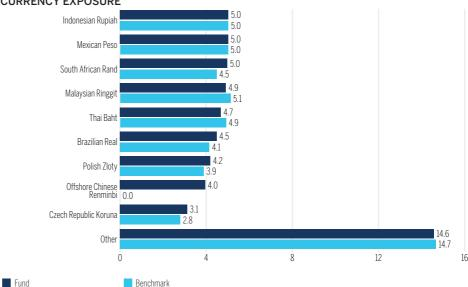
## **TOP 10 MARKETS**





EMERGING MARKETS CURRENCY EXPOSURE

#### % CURRENCY EXPOSURE



Exposure to local emerging market currency is taken opportunistically and may be 0% at times

In the following countries, this material is provided by: Canada: Wellington Management Canada ULC, a British Columbia unlimited liability company registered in the provinces of Alberta, British Columbia. Manitoba, New Brunswick, Newfoundland and Labrador, Nova Scotia, Ontario, Prince Edward Island, Quebec, and Saskatchewan in the categories of Portfolio Manager and Exempt Market Dealer. UK: Wellington Management International Limited (WMIL), authorised and regulated by the Financial Conduct Authority (Reference number: 208573). Europe (ex. UK and Świtzerland): marketing entity Wellington Management Turope GmbH which is authorised and regulated by the German Federal Financial Supervisory Authority (BaFin). Shares of the Fund Sino number 1286 for Wellington Management Funds (Livenbourg) CMVW registration number 1281. In Spain CMWV registration number 1286 for Wellington Management Funds (Livenbourg) CMVW registration number 1281. In Spain CMWV registration and product to which this document netates to a financial product, such financial product is not subject to any form a sociated documents nor taken any steps to verify the information set out in this document not any other associated documents nor taken any steps to verify the information set out in this document not any other associated documents nor taken any steps to verify the information set out in this document not any other associated document son taken any steps to verify the information set out in this document not an other associated document son taken any person-Hong Korg. Wellington Management Funds (IwPFM), which is an unregulated attivities. Neulington Management Funds (WPFM), which is an unregulated entity incorporated in China, is a wholly-owned subjicary of WM Hong Kong), a corpacities may be lifed. This document not any tere associated documents on take as emptopersonal Dilet of attract their own due diligence on any such financial product. If you do not understand the contents of this document ny other associated occuments any steps to verif

#### **REGIONAL DISTRIBUTION**