Wellington FinTech Fund



**USD S Accumulating Unhedged** 

SUMMARY RISK INDICATOR

1 2 3 4 5 6 7

**Lowest Risk**Highest Risk

Capital at risk: please refer to the bottom of this page for details about the Summary Risk

Indicator.

# MORNINGSTAR™ RATING\*: ★

# **FUND DETAILS**

Fund Inception: October 2018 Share Class Inception: October 2018 Fund Assets: USD 147.9 million NAV: USD 15.37

Currency Hedging Type: Unhedged

## **KEY INFORMATION**

Domicile: Ireland

Regulatory Regime: UCITS

Legal Structure: Public Limited Company

**Dealing Frequency:** Daily

Country Registration: Austria, Chile, Denmark, Finland, France, Germany, Ireland, Italy, Luxembourg, Netherlands, Norway, Singapore \*, Spain, Sweden, Switzerland, United Kingdom.

ISIN: IE00BDTMQ092

"Restricted scrieme

## **FUND CHARACTERISTICS**

Asset-Weighted Market Capitalisation: USD 87.1 billion
Beta (3 Yr): 1.40
Tracking Risk (3 Yr, Annualised): 12.8%
Turnover: 30.5%

### **FEES AND PRICING**

Minimum Investment: USD 1 million Management Fee: 0.80% p.a. Ongoing Charges Figure \*: 0.95%

"The ongoing charges figure excludes Fund transaction costs, except in the case of depositary fees and an entry/exit charge paid by the Fund when buying or selling Shares in another collective investment undertaking. A detailed description of the charges that apply is set out in the section "Charges and Expenses" in the Prospectus. The ongoing charges figure may change over time. Charges applied will reduce the return potential of investments. | If an investor's own currency is different from the currency shown, costs could increase or decrease due to currency or exchange related fluctuations.

For more information, please visit

www.wellingtonfunds.com

### SUMMARY OF INVESTMENT OBJECTIVE AND POLICY

The Wellington FinTech Fund is actively managed and seeks long-term total returns in excess of the MSCI All Country World Index by investing primarily in companies globally that leverage technology to enhance or disrupt traditional financial services. Using fundamental, bottom-up, company specific analysis, the Fund aims to invest in financial technology companies and/or companies where the key growth driver is to provide or use technology to deliver the next generation of financial services (FinTech).

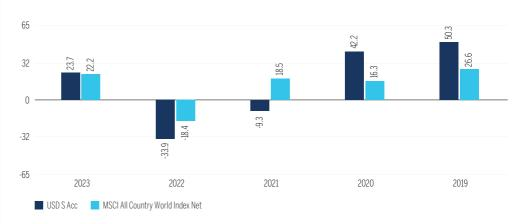
# **FUND PERFORMANCE (%)**

Past performance does not predict future returns.

#### TOTAL RETURNS NET OF FEES AND EXPENSES

	YTD	1 MO	3 MOS	1 YR	3 YRS	5 YRS	10 YRS	INCEPTION
USD S Acc	9.6	2.4	17.2	28.0	-6.4	4.6	-	7.5
MSCI All Country World Index Net	18.7	2.3	6.6	31.8	8.1	12.2	-	11.2

#### **CALENDAR YEAR RETURNS**



# **DISCRETE ANNUAL PERFORMANCE**

OCT '23 - OCT '22 - OCT '21 - OCT '20 - OCT '19 - OCT '18 - OCT '17 - OCT '16 - OCT '15 - OCT '14 - SEP '24 SEP '23 SEP '22 SEP '21 SEP '20 SEP '19 SEP '18 SEP '17 SEP '16 SEP '15

	<b>0</b>	JJ	·			<b></b>	<b>0</b>	J,	0	J
USD S Acc	28.0	12.2	-42.9	20.9	26.1	-	-	-	-	-
MSCLAIL Country World Index Net	31.8	20.8	-20.7	27.4	10.4	_	-	-	-	_

Past results are not necessarily indicative of future results and an investment can lose value.

The inception date of the USD S Acc share class is 16 October 2018. | Periods greater than one year are annualised. | If an investor's own currency is different from the currency in which the fund is denominated, the investment return may increase or decrease as a result of currency fluctuations. | Fund returns shown are net of LSD S Acc share class fees and expenses. Fund returns shown are net of actual (but not necessarily maximum) withholding and capital gains tax but are not otherwise adjusted for the effects of taxation and assume reinvestment of dividends and capital gains. The index returns, where applicable, are shown net of maximum withholding tax and assume reinvestment of dividends. | Please note the fund has a swing pricing mechanism in place. | If the last business day of the month is not a business day for the Fund, performance is calculated using the last available NAV. This may result in a performance differential between the fund and the index. | Source: Fund - Wellington Management. Index - MSCI.

### **FUND MANAGEMENT**



Bruce Glazer 32 years of experience

# Monthly Factsheet Wellington FinTech Fund | USD S Accumulating Unhedged

#### WHAT ARE THE RISKS?

CAPITAL: Investment markets are subject to economic, regulatory, market sentiment and political risks. All investors should consider the risks that may impact their capital, before investing. The value of your investment may become worth more or less than at the time of the original investment. The Fund may experience a high volatility from time to time.

**CONCENTRATION:** Concentration of investments within securities, sectors or industries, or geographical regions may impact performance

CURRENCY: The value of the Fund may be affected by changes in currency exchange rates. Unhedged currency risk may subject the Fund to significant volatility.

DERIVATIVES: Derivatives may provide more market exposure than the money paid or deposited when the transaction is entered into (sometimes referred to as Leverage). Market movements can therefore result in a loss exceeding the original amount invested. Derivatives may be difficult to value. Derivatives may also be used for efficient risk and portfolio management, but there may be some mismatch in exposure when derivatives are used as hedges.

**EMERGING MARKETS:** Emerging markets may be subject to custodial and political risks, and volatility. Investment in foreign currency entails exchange risks.

**EQUITIES:** Investments may be volatile and may fluctuate according to market conditions, the performance of individual companies and that of the broader equity market.

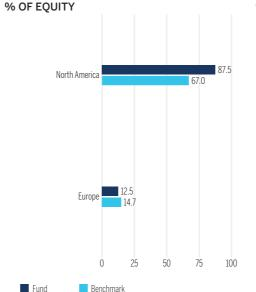
MANAGER: Investment performance depends on the investment management team and their investment strategies. If the strategies do not perform as expected, if opportunities to implement them do not arise, or if the team does not implement its investment strategies successfully; then a fund may underperform or experience losses.

SMALL AND MID-CAP COMPANY: Small and mid-cap companies' valuations may be more volatile than those of large cap companies. They may also be less liquid.

SUSTAINABILITY: A Sustainability Risk can be defined as an environmental, social or governance event or condition that, if it occurs, could cause an actual or potential material negative impact on the value of an investment.

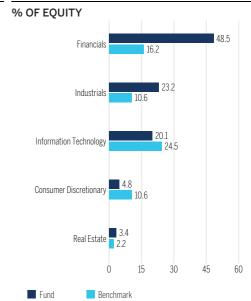
Before subscribing, please refer to the Fund offering documents/prospectus for further risk factors and pre-investment disclosures. For the latest NAV, please visit www.fundinfo.com

# **REGIONAL DISTRIBUTION**



Totals may not add up to 100% due to rounding

#### **SECTOR DISTRIBUTION**



Totals may not add up to 100% due to rounding. I Although the Fund is not constructed relative to a benchmark, the MSCI All Country World index can serve as a proxy for the broad equity market and is shown here for contextual purposes.

#### **TOP 10 HOLDINGS**

COMPANY NAME	MARKET	INDUSTRY	% OF EQUITY
WEX Inc	United States	Financial Services	5.1
TransUnion	United States	Commercial & Professional Services	5.0
Shopify Inc	Canada	Software & Services	5.0
Experian PLC	United Kingdom	Commercial & Professional Services	4.8
MercadoLibre Inc	United States	Consumer Discretionary Dst & Retail	4.8
Block Inc	United States	Financial Services	4.8
Corpay Inc	United States	Financial Services	4.6
Trupanion Inc	United States	Insurance	4.6
Equifax Inc	United States	Commercial & Professional Services	4.5
PayPal Holdings Inc	United States	Financial Services	4.4
Total of Top 10			47.6
N 1 (5 2 N			

Number of Equity Names

The individual issuers listed should not be considered a recommendation to buy or sell. The weightings do not reflect exposure gained through the use of derivatives. Holdings vary and there is no guarantee that the Fund currently holds any of the securities listed. Please refer to the annual and semi-annual report for the full holdings.

In the following countries, this material is provided by: Canada: Wellington Management Canada ULC, a British Columbia unlimited liability company registered in the provinces of Alberta. British Columbia, Manitoba, New Brunswick, Newfoundland and Labrador, Nova Scotia, Ontario, Prince Edward Island, Quebec, and Saskatchewan in the categories of Portfolio Management Europe GmbH which is authorised and regulated by the German Federal Financial Supervisory, Authority (BaFin), Shares of the Fund may not be distributed or marketed in any way to German retail or semi-professional investors if the Fund is not darithted for distribution to the serious expension of the Fund is not admitted for distribution or many may to be distributed or marketed in any way to German retail or semi-professional investors if the Fund is not darithted for distribution or many may to be distributed or marketed in any way to German retail or semi-professional investors if the Fund is not darithted for distribution or many may to be distributed or marketed in any way to German retail or semi-professional investors if the Fund is not darithted for distribution or any other associated document (Jung Poly Columber 1781). The DFSA has no responsibility for reviewing or verifying any prospectus or other documents in connection with any financial product to which this document may financial product to which this document may form of regulation or approval by the DFSA. The DFSA has no responsibility for reviewing or verifying any prospectus or other documents in connection with any financial product to which this document may financial product to which this document may be so the reviewing or verifying any prospectus or other documents in connection with any financial product to which this document may be so the reviewing or verifying any prospectus or other documents in connection with any financial product to which this document may financial adviser. This document may be so the professional Client and that you will not copy, distribute or any s