#### Monthly Factsheet | 31 OCTOBER 2024

For professional and accredited investors only. Not for further distribution. Marketing communication. Refer to the Fund prospectus, KID/KIID and/or offering documents before making investment decisions.

# Wellington Opportunistic Fixed Income Fund

### WELLINGTON MANAGEMENT<sup>®</sup>

USD D Q1 Distributing Unhedged

#### SUMMARY RISK INDICATOR



Capital at risk: please refer to the bottom of this page for details about the Summary Risk Indicator.

#### MORNINGSTAR™ RATING\*: ★

#### MORNINGSTAR™ MEDALIST RATING:



Analyst-Driven %: 10 Data Coverage %: 99 Morningstar Medalist Date: 30 September 2024

#### FUND DETAILS

Fund Inception: December 2017 Share Class Inception: February 2020 Fund Assets: USD 890.6 million NAV: USD 8.56 Currency Hedging Type: Unhedged KEY INFORMATION

Domicile: Ireland Regulatory Regime: UCITS Legal Structure: Public Limited Company Dealing Frequency: Daily Distribution Frequency: Quarterly Country Registration: Austria, Chile, Denmark, Finland, France, Germany, Ireland, Italy, Luxembourg, Netherlands, Norway, Portugal, Singapore \*, Spain, Sweden, Switzerland, United Kingdom. ISIN: IEO0BL4PQQ52 \*Restricted scheme

#### FUND CHARACTERISTICS

and the second se						
Average Quality *:	AAA					
Effective Duration:	7.2 yrs					
Yield to Worst:	5.1%					
*Quality ratings are based on the highest of Moody's, S&P, and Fitch. Ratings do not apply to the Fund itself. Ratings may change.						

FEES AND PRICING

Minimum Investment: USD 5,000 Management Fee: 0.50% p.a.

#### Ongoing Charges Figure \*: 1.22%

\*The ongoing charges figure excludes Fund transaction costs, except in the case of depositary fees and an entry/exit charge paid by the Fund when buying or selling Shares in another collective investment undertaking. A detailed description of the charges that apply is set out in the section "Charges and Expenses" in the Prospectus. The ongoing charges figure may change over time. Charges applied will reduce the return potential of investments. | If an investor's own currency is different from the currency shown, costs could increase or decrease due to currency or exchange related fluctuations.

For more information, please visit www.wellingtonfunds.com

#### SUMMARY OF INVESTMENT OBJECTIVE AND POLICY

The Wellington Opportunistic Fixed Income Fund seeks to generate returns of 5% – 7% a year before the deduction of fees. The Investment Manager will actively manage the Fund, seeking to achieve the objective by providing long and short exposure in an unconstrained manner, either directly or via derivatives, to a broad range of fixed income securities and strategies across multiple regions, including securities with both investment-grade and non-investment-grade credit ratings. There is no guarantee that the return objective will be achieved, and capital is at risk. The Fund is not constructed relative to a benchmark and does not use a benchmark for performance comparison purposes.

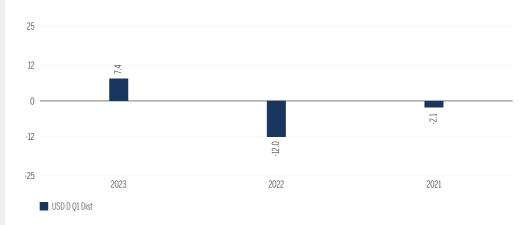
#### FUND PERFORMANCE (%)

Past performance does not predict future returns.

#### TOTAL RETURNS NET OF FEES AND EXPENSES

	YTD	1 MO	3 MOS	1 YR	3 YRS	5 YRS	10 YRS	SINCE INCEPTION
USD D Q1 Dist	0.3	-2.8	0.3	8.3	-1.7	-	-	-0.1

#### CALENDAR YEAR RETURNS



#### DISCRETE ANNUAL PERFORMANCE

	NOV '23 -	NOV '22 -	NOV '21 -	NOV '20 -	NOV '19 -	NOV '18 -	NOV '17 -	NOV '16 -	NOV '15 -	NOV '14 -
	0CT '24	OCT '23	0CT '22	OCT '21	OCT '20	OCT '19	OCT '18	OCT '17	OCT '16	OCT '15
USD D Q1 Dist	8.3	3.4	-15.3	1.3	-	-	-	-	-	-

#### Past results are not necessarily indicative of future results and an investment can lose value

The inception date of the USD D Q1 Dist share class is 12 February 2020. | Periods greater than one year are annualised. | If an investor's own currency is different from the currency in which the fund is denominated, the investment return may increase or decrease as a result of currency fluctuations. | Fund returns shown are net of USD D Q1 Dist share class fees and expenses. Fund returns shown are net of actual (but not necessarily maximum) withholding and capital gains tax but are not otherwise adjusted for the effects of taxation and assume reinvestment of dividends and capital gains. | Please note the fund has a swing pricing mechanism in place. | If the last business day of the month is not a business day for the Fund, performance is calculated using the last available NAV. This may result in a performance differential between the fund and the index. | Source: Fund - Wellington Management.

#### FUND MANAGEMENT





Brij Khurana 16 years of experience

Wellington Management Company LLP (WMC) is an independently owned investment advisor registered with the US Securities and Exchange Commission. WMC, along with its affiliates (collectively, Wellington Management), provides investment and investment advisory services to institutions around the world. This material and its contents may not be reproduced or distributed, in whole or in part, without the express written consent of Wellington Management. Nothing in this document should be interpreted as advice, nor is it a recommendation to buy or sell shares in Wellington Management Funds (Ireland) plc (the Fund). Investment in the Fund may not be suitable for all investors. Fund shares are made available only in jurisdictions where such offer or solicitation is lawful. Please read the latest Key Information Document (KID), Prospectus, and latest annual report) for a emi-annual report (and semi-annual report) before investing. For each country where the Fund is registered for sale, the prospectus, complaints procedure and summary of investor rights in English, and the KID in English and an official language (for Belgium: Dutch, French and German), are available fore of charge from the Funds Transfer Agent State Street Fund Services (Ireland). Limited, 78 Sir John Rogerson's Quay, Dublin 2, Ireland and from https://sites.wellington.com/KIIDS\_wmf/Countries/belgium.html. Complaints can be submitted to the Complaints Officer at the address of the Funds Transfer Agent or by email to WellingtonGlobalTA@statestreet.com. The Fund supportsed as a UCITS scheme by the Central Bank of Ireland. The Fund may decide to terminate marketing arrangements for shares in an EU Member State by giving 30 working days' notice. I In Switzerland, the Fund Offering documents can be obtained from the local Representative and Paying Agent, BNP Paribas Securities Services, Selnaustrasse 16, 8002 Zurich, Switzerland. The Prospectuses are available in English. I Morningstar Rating: \*As at 31/10/2024. The information contained herein: (1) is propri

### Monthly Factsheet Wellington Opportunistic Fixed Income Fund | USD D Q1 Distributing Unhedged

#### WHAT ARE THE RISKS?

BELOW INVESTMENT GRADE: Lower rated or unrated securities may have a significantly greater risk of default than investment grade securities, can be more volatile, less liquid, and involve higher transaction costs.

CAPITAL: Investment markets are subject to economic, regulatory, market sentiment and political risks. All investors should consider the risks that may impact their capital, before investing. The value of your investment may become worth more or less than at the time of the original investment. The Fund may experience a high volatility from time to time.

**CONCENTRATION:** Concentration of investments within securities, sectors or industries, or geographical regions may impact performance.

**CREDIT.** The value of a bond may decline, or the issuer/guarantor may fail to meet payment obligations. Typically lower-rated bonds carry a greater degree of credit risk than higher-rated bonds.

**CURRENCY:** The value of the Fund may be affected by changes in currency exchange rates. Unhedged currency risk may subject the Fund to significant volatility.

DERIVATIVES: Derivatives may provide more market exposure than the money paid or deposited when the transaction is entered into (sometimes referred to as Leverage). Market movements can therefore result in a loss exceeding the original amount invested. Derivatives may be difficult to value. Derivatives may also be used for efficient risk and portfolio management, but there may be some mismatch in exposure when derivatives are used as hedges. The use of derivatives forms an important part of the investment strategy.

**EMERGING MARKETS:** Emerging markets may be subject to custodial and political risks, and volatility. Investment in foreign currency entails exchange risks.

**HEDGING:** Any hedging strategy using derivatives may not achieve a perfect hedge.

**INTEREST RATES:** The value of bonds tends to decline as interest rates rise. The change in value is greater for longer term than shorter term bonds.

**LEVERAGE:** The use of leverage can provide more market exposure than the money paid or deposited when the transaction is entered into. Losses may therefore exceed the original amount invested.

MANAGER: Investment performance depends on the investment management team and their investment strategies. If the strategies do not perform as expected, if opportunities to implement them do not arise, or if the team does not implement its investment strategies successfully; then a fund may underperform or experience losses.

SHORT SELLING: A short sale exposes the Fund to the risk of an increase in market price of a security sold short; this could result in a theoretically unlimited loss.

SUSTAINABILITY: A Sustainability Risk can be defined as an environmental, social or governance event or condition that, if it occurs, could cause an actual or potential material negative impact on the value of an investment.

Before subscribing, please refer to the Fund offering documents/prospectus for further risk factors and pre-investment disclosures. For the latest NAV, please visit www.fundinfo.com.



#### Iceland Krona 2.6 Brazilian Real 2.5 Indonesian Rupiah 2.3 2.2 Euro Currency Turkish Lira 1.1 New Zealand Dollar 111 Swiss Franc -1.1 Canadian Dollar -11 US Dollar 83.5 Other 60 -30 30 60 90 0 Fund

30.6

-279

18.7

18 1

16.1

2.7

2.5

2.5

3.2

50

100

0

SECTOR DISTRIBUTION

Nominal Government &

EM External

IG Corporate

Developed Market Inflation-Linked

EM Local

MBS

RMBS

ABS

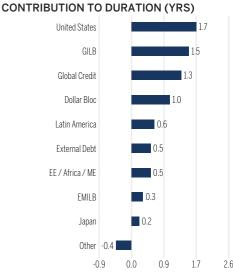
Other

-100

Bank Loans

% MARKET VALUE

## GEOGRAPHIC DISTRIBUTION

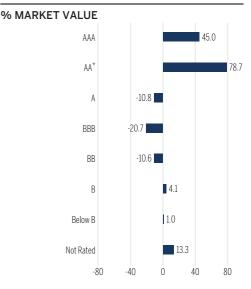


Fund

94.9

EE stands for Emerging Europe & ME stands for Middle East

#### QUALITY DISTRIBUTION



Fund

Totals may not add up to 100% due to rounding. | Chart excludes cash and cash equivalents.

-50

Fund

Totals may not add up to 100% due to rounding. | Quality ratings are based on the highest of Moody's, S&P, and Fitch. | Ratings do not apply to the Fund itself. Ratings may change. | \*AA includes AA, cash, cash offset, and other.

In the following countries, this material is provided by: Canada: Wellington Management Canada ULC, a British Columbia unlimited liability company registered in the provinces of Alberta. British Columbia, Manitoba, New Brunswick, Newfoundland and Labrador, Nova Scotia, Ontario, Prince Edward Island, Quebec, and Saskatchewan in the categories of Portfolio Manager and Exempt Market Dealer. UK: Wellington Management International Limited (WMIL), authorised and regulated by the Fund and vertice of the Fund may not be distributed or marketed in any way to German retail or semi-professional investors if the Fund is not admitted for distribution to these investor categories by BaFin. In Spain CNMV registration number 1286 for Wellington Management Funds (Ireland) plc. Dubai: Wellington Management (DIFC) Limited (WM DIFC), a firm registered in the DIFC with number 7181 and regulated by the Dubai Financial Succes Authority (DFSA<sup>-</sup>). To the extent this document relates to a financial product is not subject to any form of regulation or approval by the DFSA. The DFSA has no responsibility for reviewing or verifying any prospectus or other documents in connection with any financial advicer. This document is provided and/or subject to a financial advicer. This document for the basis that you are a Professional Client and that you will not copy, distribute or othewise make this material available to any person. Hong Kong: Wellington Management Sundardor Subject Yos 1 (dealing in securities). Type 4 (davising on securities), and Type 9 (asset management) regulated activities. Wellington Private Fund Manager ment Sundardor Nowa Sundardor Subject Yos 1 (dealing in securities). Type 4 (davising on securities), and Type 9 (asset management) regulated activities. Wellington Management Sundardor Subject Yos 1 (dealing in securities). Type 4 (davising on securities), and Type 9 (asset management) regulated activities. Wellington Management Sundardor Subject Yos 1 (dealing in securites). Type 4 (davising on securites), and Type 9 (as