Monthly Factsheet | 31 OCTOBER 2024

For professional and accredited investors only. Not for further distribution. Marketing communication. Refer to the Fund prospectus, KID/KIID and/or offering documents before making investment decisions.

Wellington Global Impact Fund

WELLINGTON MANAGEMENT[®]

USD N Accumulating Unhedged

SUMMARY RISK INDICATOR



Capital at risk: please refer to the bottom of this page for details about the Summary Risk Indicator.

MORNINGSTAR™ RATING*: ★★★

FUND DETAILS

Fund Inception: December 2016 Share Class Inception: December 2016 Fund Assets: USD 963.3 million

NAV: USD 20.86

Currency Hedging Type: Unhedged

KEY INFORMATION

Domicile: Ireland

Regulatory Regime: UCITS Legal Structure: Public Limited Company

Dealing Frequency: Daily

Country Registration: Austria, Belgium, Denmark, Finland, France, Germany, Ireland, Italy, Luxembourg, Netherlands, Norway, Portugal, Singapore *, Spain, Sweden, Switzerland, United Kingdom. ISIN: IE00BD72Z263

*Restricted scheme

FUND CHARACTERISTICS

Asset-Weighted Market Capitalisation:	USD 57.3 billion
Beta (3 Yr):	1.08
Tracking Risk (3 Yr, Annualised):	6.5%
Turnover:	33.9%

FEES AND PRICING

Minimum Investment: USD 5,000 Management Fee: 0.65% p.a.

Ongoing Charges Figure *: 0.95%

*The ongoing charges figure excludes Fund transaction costs, except in the case of depositary fees and an entry/exit charge paid by the Fund when buying or selling Shares in another collective investment undertaking. A detailed description of the charges that apply is set out in the section "Charges and Expenses" in the Prospectus. The ongoing charges figure may change over time. Charges applied will reduce the return potential of investments. | If an investor's own currency is different from the currency shown, costs could increase or decrease due to currency or exchange related fluctuations.

For more information, please visit www.wellingtonfunds.com

SUMMARY OF INVESTMENT OBJECTIVE AND POLICY

The Wellington Global Impact Fund is actively managed and seeks to understand some of the world's social and environmental problems and to identify and invest primarily in the equities of companies, with the belief they are addressing these needs in a differentiated way through their core products and services. The Fund seeks to improve access to, and the quality of, basic life essentials, reduce inequality and mitigate the effects of climate change. The Fund seeks to deliver long-term total returns in excess of the MSCI All Country World Index.

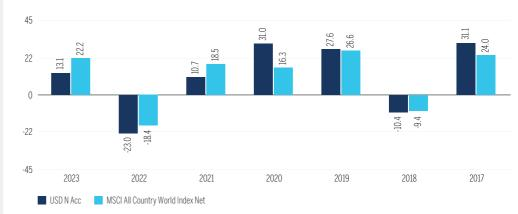
FUND PERFORMANCE (%)

Past performance does not predict future returns.

TOTAL RETURNS NET OF FEES AND EXPENSES

	YTD	1 MO	3 MOS	1 YR	3 YRS	5 YRS	10 YRS	SINCE INCEPTION
USD N Acc	10.0	-3.5	3.1	32.4	-2.2	7.8	-	9.8
MSCI All Country World Index Net	16.0	-2.2	2.6	32.8	5.5	11.1	-	10.9

CALENDAR YEAR RETURNS



DISCRETE ANNUAL PERFORMANCE

									NOV '15 - OCT '16	NOV '14 - OCT '15
USD N Acc	32.4	-5.2	-25.4	35.6	14.6	17.2	-2.0	-	-	-
MSCI All Country World Index Net	32.8	10.5	-20.0	37.3	4.9	12.6	-0.5	-	-	-

Past results are not necessarily indicative of future results and an investment can lose value

The inception date of the USD N Acc share class is 8 December 2016. | Periods greater than one year are annualised. | If an investor's own currency is different from the currency in which the fund is denominated, the investment return may increase or decrease as a result of currency fluctuations. | Fund returns shown are net of USD N Acc share class fees and expenses. Fund returns shown are net of actual (but not necessarily maximum) withholding and capital gains tax but are not otherwise adjusted for the effects of taxation and assume reinvestment of dividends and capital gains. The index returns, where applicable, are shown net of maximum withholding tax and assume reinvestment of dividends. | Please note the fund has a swing pricing mechanism in place. | If the last business day of the month is not a business day for the Fund, performance is calculated using the last available NAV. This may result in a performance differential between the fund and the index. | Source: Fund - Wellington Management. Index - MSCI. | From 1 October 2019-31 March 2020 the Management Fee was temporarily reduced to 0%. If a fee had been applied during this period the performance shown would have been lower.

FUND MANAGEMENT



Jason Goins, CFA 21 years of experience

Wellington Management Company LLP (WMC) is an independently owned investment adviser registered with the US Securities and Exchange Commission. WMC, along with its affiliates (collectively, Wellington Management), provides investment and investment advisory services to institutions around the world.] This material and its contents may not be reproduced or distributed, in whole or in part, without the express written consent of Wellington Management. Nothing in this document should be interpreted as advice, nor is it a recommendation to buy or sell shares in Wellington Management Funds (Ireland) plc (the Fund). Investment in the Fund may not be suitable for all investors. Fund shares are made available only in jurisdictions where such offer or solicitation is lawful. Please read the latest Key Information Document (KID), Prospectus, and latest annual report (and semi-annual report) before investing. For each country where the Fund is registered for sale, the prospectus, complaints procedure and summary of investor rights in English. and an official language (for Belgium. Duchr, French and German), are available form the Funds Transfer Agent or by email to WellingtonGlobalTA@statestreet.com. The Fund may decide to terminate marketing arrangements for shares in an EU Member State by giving 30 working days' notice. I In Switzerland, the Fund offering documents can be obtained from the Local Representative and Paying Agent. BNP Paribas Securities Services, Selnaustrasse 16, 8002 Zurich, Switzerland. The Prospectus content providers are responsible for any damages or losses arising from any use of this information. The Overall Morningstar Rating for a fund is derived for a weighted average of the funds. Securities evend. For more detailed information on Morningstar statings and methodologies, please go to global.morningstar. All Nights Reserved. For more detailed information on Morningstar's ratings and methodologies, please go to global.morningstar. All Nights Reserved. For more detailed information on Morningstar's

Monthly Factsheet Wellington Global Impact Fund | USD N Accumulating Unhedged

WHAT ARE THE RISKS?

CAPITAL: Investment markets are subject to economic, regulatory, market sentiment and political risks. All investors should consider the risks that may impact their capital, before investing. The value of your investment may become worth more or less than at the time of the original investment. The Fund may experience a high volatility from time to time.

CONCENTRATION: Concentration of investments within securities, sectors or industries, or geographical regions may impact performance.

CURRENCY: The value of the Fund may be affected by changes in currency exchange rates. Unhedged currency risk may subject the Fund to significant volatility.

EMERGING MARKETS: Emerging markets may be subject to custodial and political risks, and volatility. Investment in foreign currency entails exchange risks.

EQUITIES: Investments may be volatile and may fluctuate according to market conditions, the performance of individual companies and that of the broader equity market.

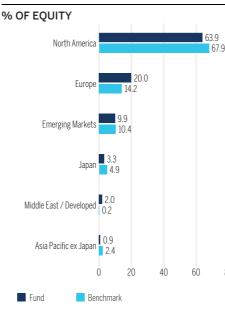
HEDGING: Any hedging strategy using derivatives may not achieve a perfect hedge.

SMALL AND MID-CAP COMPANY: Small and mid-cap companies' valuations may be more volatile than those of large cap companies. They may also be less liquid.

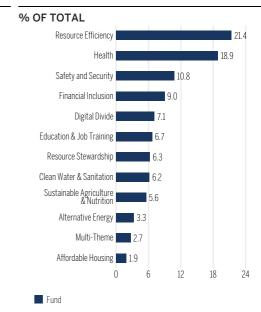
SUSTAINABILITY: A Sustainability Risk can be defined as an environmental, social or governance event or condition that, if it occurs, could cause an actual or potential material negative impact on the value of an investment.

Before subscribing, please refer to the Fund offering documents/prospectus for further risk factors and pre-investment disclosures. For the latest NAV, please visit www fundinfo com

REGIONAL DISTRIBUTION



THEME DISTRIBUTION



Totals may not add up to 100% due to rounding. Totals may not add up to 100% due to rounding

80

TOP 10 HOLDINGS

COMPANY NAME	MARKET	INDUSTRY	% OF EQUITY
Boston Scientific	United States	Health	3.5
Westinghouse Air	United States	Resource Efficiency	3.2
Trane Tech PLC	United States	Resource Efficiency	3.1
GoDaddy Inc	United States	Digital Divide	2.9
Xylem Inc	United States	Clean Water & Sanitation	2.7
Hubbell Inc	United States	Resource Efficiency	2.6
Autodesk Inc	United States	Resource Efficiency	2.4
Adtalem Global Educa	United States	Education & Job Training	2.4
Beazley PLC	United Kingdom	Safety and Security	2.3
Schneider Electric	France	Resource Efficiency	2.2
Total of Top 10			27.3

The individual issuers listed should not be considered a recommendation to buy or sell. The weightings do not reflect exposure gained through the use of derivatives. Holdings vary and there is no guarantee that the Fund currently holds any of the securities listed. Please refer to the annual and semi-annual report for the full holdings.

In the following countries, this material is provided by: Canada: Wellington Management Canada ULC, a British Columbia unlimited liability company registered in the provinces of Alberta, British Columbia, Manitoba, New Brunswick, Newfoundland and Labrador, Nova Scotta, Ontario, Prince Edward Island, Quebec, and Sakatchewan in the categories of Portfolio Manager and Exempt Market Dealer, UK: Wellington Management International Limited (WML), authoridy (BaFin). Shares of the Fund may not be distributed or marketed in any way to German relation semi-professional investors if the Fund is not admitted for distribution to these investor categories by BaFin. In Spain C/NWV registration number 1283 for Wellington Management IUFC) Limited (WM DIC), a firm registered in the DIFC with number 7181 and regulated by the Dubai Financial Services Authority ("DFA"). To the extent this document relates any steps to a financial product is not aupicet to any often associated documents nor taken any steps to verify the information set out in this document, and has no responsibility for it. Any financial product to which this document relates may be elliquid and/o subject to or any other associated documents nor taken any steps to verify the information set out in this document, and has no responsibility for it. Any financial product to which this document relates any person. Hong Kong: Wellington Management June Cony, distribute or otherwise make this material available to any person. Hong Kong: Wellington Management June 2 (dealing in futures contracts), Type 4 (daking on securities). Jupe 2 (dealing in futures contracts), Type 4 (daking on securities), and Type 9 (kaleng in accurited and cativities. Wellington Management (Shangha) Limited (WM Hong Kong). Lengtone 2 (dealing in futures contracts), Type 4 (daking on securities), and Type 9 (dealing in securities). Type 2 (dealing in futures contracts), Type 4 (daking on securities), and Type 9 (kaleng in a wolly-owned entity and subsidiary of WPFM and is registered to a a rivate fu