

# Fund prospectus, KID/KIID and/or offering documents before making investment decisions.

# WELLINGTON MANAGEMENT®

**USD S Accumulating Hedged** 

# Wellington Global High Yield Bond Fund

# SUMMARY RISK INDICATOR

2 3 5 Lowest Risk Highest Risk

Capital at risk: please refer to the bottom of this page for details about the Summary Risk

# MORNINGSTAR™ RATING\*: ★★★★ MORNINGSTAR™ MEDALIST RATING:



Analyst-Driven %: 10 Data Coverage %: 96 Morningstar Medalist Date: 31 July 2024

## **FUND DETAILS**

Fund Inception: July 2012

Share Class Inception: September 2020 Fund Assets: USD 562.1 million

Currency Hedging Type: Benchmark Hedged

## **KEY INFORMATION**

Domicile: Ireland

Regulatory Regime: UCITS

Legal Structure: Public Limited Company

Dealing Frequency: Daily

Country Registration: Chile, Ireland, Singapore \*, Switzerland, United Kingdom

ISIN: IE00BL5GZN70

\*Restricted scheme

## **FUND CHARACTERISTICS**

	Fund	Benchmark			
Average Quality *:	BB-	B+			
Effective Duration:	3.0 yrs	3.0 yrs			
Yield to Worst:	6.5%	7.0%			
Option Adjusted Spread:	290 bps	-			

\*Quality ratings are based on the lowest of Moody's, S&P, and Fitch. Ratings do not apply to the Fund itself. Ratings may change

## **FEES AND PRICING**

Minimum Investment: USD 1 million Management Fee: 0.45% p.a. Ongoing Charges Figure \*: 0.55%

\*The ongoing charges figure excludes Fund transaction costs, except in the case of depositary fees and an entry/exit charge paid by the Fund when buying or selling Shares in another collective investment undertaking. A detailed description of the charges that apply is set out in the section "Charges and Expenses" in the Prospectus. The ongoing charges figure may change over time. Charges applied will reduce the return potential of investments. | If an investor's own currency is different from the currency shown, costs could increase or decrease or decrease of the tour the currency of the course of could increase or decrease due to currency or exchange related fluctuations.

For more information, please visit www.wellingtonfunds.com

## SUMMARY OF INVESTMENT OBJECTIVE AND POLICY

The Wellington Global High Yield Bond Fund seeks long-term total returns. The Investment Manager will actively manage the Fund against the ICE BofA Global High Yield Constrained Index, seeking to achieve the objective by utilising bottom-up fundamental research to invest primarily in debt securities worldwide which are considered to be below investment grade.

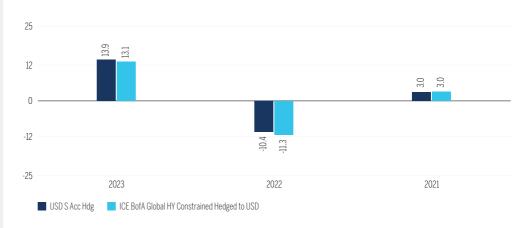
## **FUND PERFORMANCE (%)**

Past performance does not predict future returns.

### TOTAL RETURNS NET OF FEES AND EXPENSES

	YTD	1 MO	3 MOS	1 YR	3 YRS	5 YRS	10 YRS	INCEPTION
USD S Acc Hdg	6.3	1.7	4.4	13.4	2.8	-	-	4.1
ICE BofA Global HY Constrained Hedged to USD	7.1	1.5	4.3	13.5	2.2	-	-	4.0

#### CALENDAR YEAR RETURNS



## DISCRETE ANNUAL PERFORMANCE

SEP '23 - SEP '22 - SEP '21 - SEP '20 - SEP '19 - SEP '18 - SEP '17 - SEP '16 - SEP '15 - SEP '14 -AUG '24 AUG '23 AUG '22 AUG '21 AUG '20 AUG '19 AUG '18 AUG '17 AUG '16 AUG '15

USD S Acc Hdg	13.4	7.8	-11.2	-	-	-	-	-	-	-
ICE BofA Global HY Constrained Hedged to USD	13.5	7.6	-12.7	-	-	-	-	-	-	-

Past results are not necessarily indicative of future results and an investment can lose value.

The inception date of the USD S Acc Hdg share class is 10 September 2020. | Periods greater than one year are annualised. | If an investor's own currency is different from the currency in which the fund is denominated, the investment return may increase or decrease as a result of currency fluctuations. | Fund returns shown are net of USD S Acc Hdg share class fees and expenses. Fund returns shown are net of actual (but not necessarily maximum) withholding and capital gains tax but are not otherwise adjusted for the effects of taxation and assume reinvestment of dividends and capital gains. The index returns, where applicable, are shown net of maximum withholding tax and assume reinvestment of dividends. | Please note the fund has a swing pricing mechanism in place. Index - ICE BofA. | If the last business day of the month is not a business day for the Fund, performance is calculated using the last available NAV. This may result in a performance differential between the fund and the index. | Source: Fund - Wellington Management.

## **FUND MANAGEMENT**



Konstantin Leidman, 22 years of experience

Wellington Management Company LLP (WMC) is an independently owned investment advisor registered with the US Securities and Exchange Commission. WMC, along with its affiliates (collectively, Wellington Management), provides investment and investment advisory services to institutions around the world. This material and its contents may not be reproduced or distributed, in whole or in part, without the express written consent of Wellington Management. Nothing in this document should be interpreted as a divice, nor is it a recommendation to buy or sell shares in Wellington Management Funds (Ireland) plc (the Fund. Investment in the Fund may not be suitable for all investors. Fund shares are made available only in jurisdictions where such offer or solicitation is lawful. Please read the latest Key Information Document (KID), Prospectus, and latest annual report (and semi-annual report) before investing. For each country where the Fund is registered for sale, the prospectus, complaints procedure and summary of investor rights in English, and the KID in English and an official language (for Belgium: Dutch, French and German), are available free of charge from the Funds Transfer Agent State Street Fund Services (Ireland) Limited, 78 Sir John Rogerson's Quay, Dublin 2, Ireland and from https://sites.wellington.com/KIIDS\_wmf/Countries/belgium.html. Complaints can be submitted to the Complaints Officer at the address of the Funds Transfer Agent or by email to Wellington.GlobalTA@statestreet.com. The Fund is registered for sale, the prospectuses of the Funds Transfer Agent or by email to Wellington. The Fund may decide to terminate marketing arrangements for shares in an EU Member State by giving 30 working days' notice. In Switzerland, the Fund offering documents can be obtained from the local Representative and Paying Agent, BNP Paribas Securities Services, Selnaustrasse 16, 8002 Zurich, Switzerland. The Prospectuses are available in English. I Morningstar Rating: \*\*As at 31/08/2024. | The information contained herein: ( Wellington Management Company LLP (WMC) is an independently owned investment adviser registered with the US Securities and Exchange Commission. WMC, along with its affiliates (collectively, Wellington Management), provides investment management and refer to page 2 for more details about risks

## Monthly Factsheet Wellington Global High Yield Bond Fund | USD S Accumulating Hedged

## WHAT ARE THE RISKS?

BELOW INVESTMENT GRADE: Lower rated or unrated securities may have a significantly greater risk of default than investment grade securities, can be more volatile, less liquid, and involve higher transaction costs.

CAPITAL: Investment markets are subject to economic, regulatory, market sentiment and political risks. All investors should consider the risks that may impact their capital, before investing. The value of your investment may become worth more or less than at the time of the original investment. The Fund may experience a high volatility from time to time.

**CREDIT:** The value of a bond may decline, or the issuer/guarantor may fail to meet payment obligations. Typically lower-rated bonds carry a greater degree of credit risk than higher-rated bonds.

EMERGING MARKETS: Emerging markets may be subject to custodial and political risks, and volatility. Investment in foreign currency entails exchange risks.

**HEDGING:** Any hedging strategy using derivatives may not achieve a perfect hedge.

INTEREST RATES: The value of bonds tends to decline as interest rates rise. The change in value is greater for longer term than shorter term honds

MANAGER: Investment performance depends on the investment management team and their investment strategies. If the strategies do not perform as expected, if opportunities to implement them do not arise, or if the team does not implement its investment strategies successfully; then a fund may underperform or experience losses.

SUSTAINABILITY: A Sustainability Risk can be defined as an environmental, social or governance event or condition that, if it occurs, could cause an actual or potential material negative impact on the value of an investment.

Before subscribing, please refer to the Fund offering documents/prospectus for further risk factors and pre-investment disclosures. For the latest NAV, please visit www.fundinfo.com.

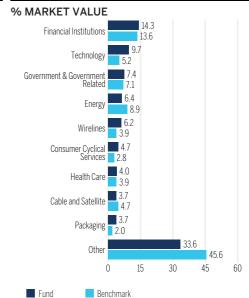
dissemination of the index data is permitted without the index provider's express written consent. | 97N2

## **GEOGRAPHIC DISTRIBUTION**

# % MARKET VALUE 49 0 United States 54 C Furo Area 16 ° United Kingdom Latin America EE / Africa / ME Other Europe Other Countries Asia ex Japan 0 45 60 15 30

Totals may not add up to 100% due to rounding. | EE stands for Emerging Europe & MF stands for Middle Fast

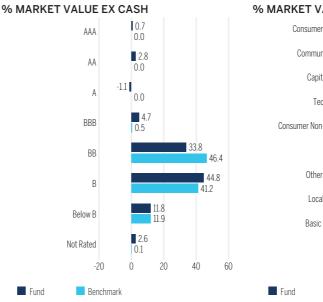
## **SECTOR DISTRIBUTION**



Totals may not add up to 100% due to rounding.

## **QUALITY DISTRIBUTION**

## **TOP 10 CREDIT INDUSTRIES**



Totals may not add up to 100% due to rounding. | Quality ratings are based on the lowest of Moody's, S&P, and Fitch. Ratings do not apply to the Fund itself. Ratings may change.

