Monthly Factsheet | 30 NOVEMBER 2024

For professional and accredited investors only. Not for further distribution. Marketing communication. Refer to the Fund prospectus, KID/KIID and/or offering documents before making investment decisions.

Wellington Global High Yield Bond Fund

WELLINGTON MANAGEMENT®

CAD S Accumulating Hedged

SUMMARY RISK INDICATOR



Capital at risk: please refer to the bottom of this page for details about the Summary Risk Indicator

FUND DETAILS

Fund Inception: July 2012 Share Class Inception: May 2018 Fund Assets: USD 556.5 million NAV: CAD 13.08 Currency Hedging Type: Benchmark Hedged

KEY INFORMATION

Domicile: Ireland Regulatory Regime: UCITS Legal Structure: Public Limited Company Dealing Frequency: Daily Country Registration: Chile, Ireland, Singapore, Switzerland. ISIN: IEOOBD96NK00

FUND CHARACTERISTICS

	Fund	Benchmark
Average Quality *:	B+	B+
Effective Duration:	3.1 yrs	3.0 yrs
Yield to Worst:	6.5%	6.8%
Option Adjusted Spread:	278 bps	-

*Ouality ratings are based on the lowest of Moody's, S&P, and Fitch. Ratings do not apply to the Fund itself. Ratings may change

FEES AND PRICING

Minimum Investment: USD 1 million

Management Fee: 0.45% p.a.

Ongoing Charges Figure *: 0.55%

"The ongoing charges figure excludes Fund transaction costs, except in the case of depositary fees and an entry/exit charge paid by the Fund when buying or selling Shares in another collective investment undertaking. A detailed description of the charges that apply is set out in the section "Charges and Expenses" in the Prospectus. The ongoing charges figure may change over time. Charges applied will reduce the return potential of investments. [If an investor's own currency is different from the currency shown, costs wild investe and enserve and hence any enabled fluctuations.] could increase or decrease due to currency or exchange related fluctuations

For more information, please visit www.wellingtonfunds.com

SUMMARY OF INVESTMENT OBJECTIVE AND POLICY

The Wellington Global High Yield Bond Fund seeks long-term total returns. The Investment Manager will actively manage the Fund against the ICE BofA Global High Yield Constrained Index, seeking to achieve the objective by utilising bottom-up fundamental research to invest primarily in debt securities worldwide which are considered to be below investment grade.

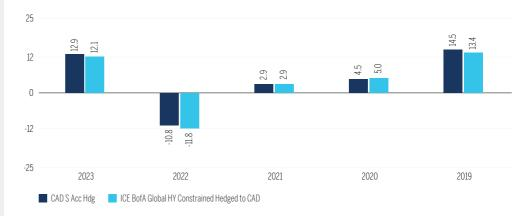
FUND PERFORMANCE (%)

Past performance does not predict future returns.

TOTAL RETURNS NET OF FEES AND EXPENSES

	YTD	1 MO	3 MOS	1 YR	3 YRS	5 YRS	10 YRS	SINCE INCEPTION
CAD S Acc Hdg	7.6	0.8	1.8	11.4	3.3	3.5	-	4.2
ICE BofA Global HY Constrained Hedged to CAD	8.7	0.9	2.0	12.4	2.9	3.4	-	4.1

CALENDAR YEAR RETURNS



DISCRETE ANNUAL PERFORMANCE

									DEC '15 - NOV '16	DEC '14 - NOV '15
CAD S Acc Hdg	11.4	8.6	-8.9	2.7	4.9	10.4	-	-	-	-
ICE BofA Global HY Constrained Hedged to CAD	12.4	8.4	-10.5	3.4	4.9	10.0	-	-	-	-

Past results are not necessarily indicative of future results and an investment can lose value. The inception date of the CAD S Acc Hdg share class is 29 May 2018. | Periods greater than one year are annualised. | If an investor's own currency is different from the currency in which the fund is denominated, the investment return may increase or decrease as a result of currency fluctuations. | Fund returns shown are net of AcD S Acc Hdg share class fees and expenses. Fund returns shown are net of actual (but not necessarily maximum) withholding and capital gains tax but are not otherwise adjusted for the effects of taxation and assume reinvestment of dividends and capital gains. The index returns, where applicable, are shown net of maximum withholding tax and assume reinvestment of dividends. | Please note the fund has a swing pricing mechanism in place. | If the last business day of the month is not a business day for the Fund, performance is calculated using the last available NAV. This may result in a performance differential between the fund and the index. | Source: Fund - Wellington Management. Index - ICE BofA.

FUND MANAGEMENT

CFA

Konstantin Leidman,

22 years of experience



Wellington Management Company LLP (WMC) is an independently owned investment adviser registered with the US Securities and Exchange Commission. WMC, along with its affiliates (collectively, Wellington Management), provides investment management and Wellington Management Company LLP (WMC) is an independently owned investment adviser registered with the US securities and Exchange Commission. WMC, along with its affiliates (collectively, Wellington Management), provides investment management and advice, nor is it a recommendation to buy or sell shares in Wellington Management Funds (Ireland) plc (the Fund). Investment in the Fund may not be suitable for all investors. Fund shares are made available only in jurisdictions where such offer or solicitation is lawful. Please read the latest Key Information Document (KID), Prospectus, and latest annual report (and semi-annual report) before investing. For each country where the Fund is registered for sale, the prospectus, complaints procedure and summary of investor rights in English, and the KID in English and an official language (for Belgium: Dutch, French and German), are available for all the Complaints Franker Agent State Street Fund Services (Ireland) Limited, 78 Sir John Rogerson's Quay, Dublin 2, Ireland and from https://sites.wellington.com/KIIDS_wmf/Countries/belgium.thml. Complaints can be submitted to the Complaints Officer at the address of the Funds Transfer Agent or by email to WellingtonGlobalTA@statestreet.com. The Fund is authorised and regulated as a UCITS scheme by the Central Bank of Ireland. The Fund may decide to terminate marketing arrangements for shares in an EU Member State by giving 30 working days' notice. I In Switzerland, the Fund Greing Accuments can be obtained from the local Representative and Paying Agent, BNP Paribas Securities Services, Selnaustrasse 16, 8002 Zurich, Switzerland. The Prospectuses are available in English. | Summary Risk Indicator: based on a combination of market and credit risk measures. Historical data may not be a reliable indication for the future. Risk category shown is not guaranteed and may shift over time. The lowest category does not mean 'risk free'. Please refer to page 2 for more details about risks.

Monthly Factsheet Wellington Global High Yield Bond Fund | CAD S Accumulating Hedged

WHAT ARE THE RISKS?

BELOW INVESTMENT GRADE: Lower rated or unrated securities may have a significantly greater risk of default than investment grade securities, can be more volatile, less liquid, and involve higher transaction costs.

CAPITAL: Investment markets are subject to economic, regulatory, market sentiment and political risks. All investors should consider the risks that may impact their capital, before investing. The value of your investment may become worth more or less than at the time of the original investment. The Fund may experience a high volatility from time to time.

CREDIT: The value of a bond may decline, or the issuer/guarantor may fail to meet payment obligations. Typically lower-rated bonds carry a greater degree of credit risk than higher-rated bonds.

EMERGING MARKETS: Emerging markets may be subject to custodial and political risks, and volatility. Investment in foreign currency entails exchange risks.

HEDGING: Any hedging strategy using derivatives may not achieve a perfect hedge.

INTEREST RATES: The value of bonds tends to decline as interest rates rise. The change in value is greater for longer term than shorter term bonds.

MANAGER: Investment performance depends on the investment management team and their investment strategies. If the strategies do not perform as expected, if opportunities to implement them do not arise, or if the team does not implement its investment strategies successfully; then a fund may underperform or experience losses.

SUSTAINABILITY: A Sustainability Risk can be defined as an environmental, social or governance event or condition that, if it occurs, could cause an actual or potential material negative impact on the value of an investment.

Before subscribing, please refer to the Fund offering documents/prospectus for further risk factors and pre-investment disclosures. For the latest NAV, please visit www.fundinfo.com.

GEOGRAPHIC DISTRIBUTION

% MARKET VALUE 45 9 United States 30.7 Furo Area 16.2 84 United Kingdom Latin America Dollar Blo EE / Africa / ME Other Furope Asia ex Japar 04 Other Countries 0 45 15 30 Fund Benchmark

Totals may not add up to 100% due to rounding. | EE stands for Emerging Europe & ME stands for Middle East.

0.5

0.0

1.1

0.0

0.0

4.5

12.2

20

QUALITY DISTRIBUTION

AAA

AA

A

BBB

R

-20

Below B

Not Rated



557

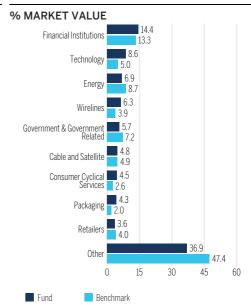
60

447

412

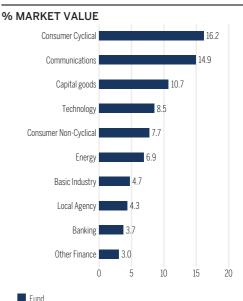
40

60



Totals may not add up to 100% due to rounding

TOP 10 CREDIT INDUSTRIES



BB 35.6 46.3

-10

Fund Benchmark
Totals may not add up to 100% due to rounding. | Quality ratings are based on the
lowest of Moody's, S&P, and Fitch. Ratings do not apply to the Fund itself. Ratings
may change.

0

In the following countries, this material is provided by: Canada: Wellington Management Canada ULC, a British Columbia unlimited liability company registered in the provinces of Alberta, British Columbia, Manitoba, New Brunswick, Newfoundland and Labrador, Nova Scotia, Ontario, Prince Edward Island, Quebec, and Saskatchewan in the categories of Portfolio Manager and Exempt Market Dealer. UK: Wellington Management Linerational Limited (WMIL), authorised and regulated by the Girman retail or semi-professional investors if the Fund is not admitted for distribution to these investor categories by BaFin. In Spain CNW registration number 1236 for Wellington Management Funds (Lixembourg) CNW registration number 1236 for Wellington Management Funds (Lixembourg) CNW registration number 1236 for Wellington Management funds (Lixembourg) CNW registration number 1236 for Wellington Management funds (Lixembourg) CNW registration number 1236 for Wellington Management funds (Lixembourg) CNW registration number 1236 for Wellington Management funds (Lixembourg) CNW registration number 1236 for Wellington Management funds (Lixembourg) CNW registration number 1236 for Wellington Management funds (Lixembourg) CNW registration number 1236 for Wellington Management funds (Lixembourg) CNW registration number 1236 for Wellington Management funds (Lixembourg) CNW registration number 1236 for Wellington Management funds (Lixembourg) CNW registration number 1236 for Wellington Management funds (Lixembourg) CNW registration number 1236 for Wellington Management funds (Lixembourg) CNW registration number 1236 for the sociated documents nor taken any steps to verify the information set out in this document nor any other associated documents nor taken any steps to verify the information set out in this document number 1236 for the sociated documents and that you will and/or subject to any protociate whethis material available to any person. Hong Kong, Wellington Management Hong Kong, wellington Management Hong Kong, Ne 2 (dealing in futures c