Fund prospectus, KID/KIID and/or offering documents before making investment decisions.



# Wellington Global Credit ESG Fund



SGD S Accumulating Hedged

# SUMMARY RISK INDICATOR



Lowest Risk
Capital at risk: please refer to the bottom of this page for details about the Summary Risk
Indicator.

#### **FUND DETAILS\***

Fund Inception: February 2012 Share Class Inception: December 2022 Fund Assets: USD 1.4 billion NAV: SGD 10.64

Currency Hedging Type: Benchmark Hedged

\*Effective 4th November 2022, the Fund's name changed from the Wellington Global Credit Plus Fund to the Wellington Global Credit ESG Fund. A shareholder notice was issued to existing shareholders in advance of the change.

## **KEY INFORMATION**

Domicile: Ireland Regulatory Regime: UCITS

Legal Structure: Public Limited Company

Dealing Frequency: Daily

Country Registration: Ireland, Singapore \*, Switzerland.

ISIN: IE0006FDFU94
\*Restricted scheme

## **FUND CHARACTERISTICS**

Fund	Benchmark
BBB+	A-
6.2 yrs	5.9 yrs
5.0%	4.7%
123 bps	-
	BBB+ 6.2 yrs 5.0%

\*Quality ratings are based on the highest of Moody's, S&P, and Fitch. Ratings do not apply to the Fund itself. Ratings may change.

FFFC AND DDICING

# **FEES AND PRICING**

Minimum Investment: USD 1 million Management Fee: 0.35% p.a. Ongoing Charges Figure\*: 0.42%

"The ongoing charges figure excludes Fund transaction costs, except in the case of depositary fees and an entry/exit charge paid by the Fund when buying or selling Shares in another collective investment undertaking. A detailed description of the charges that apply is set out in the section "Charges and Expenses" in the Prospectus. The ongoing charges figure may change over time. Charges applied will reduce the return potential of investments. | If an investor's own currency is different from the currency shown, costs could increase or decrease due to currency or exchange related fluctuations.

For more information, please visit

www.wellingtonfunds.com

## SUMMARY OF INVESTMENT OBJECTIVE AND POLICY

The Wellington Global Credit ESG Fund seeks long-term total returns in excess of the Custom Bloomberg Global Aggregate Corporate (Fin 40% cap) USD/EUR/GBP 1% Cap USD 500M Min Index (ex Tier 1, Upper Tier 2, and Capital Credit securities) Index. The Investment Manager will actively manage the Fund, seeking to achieve the objective by investing primarily in a diversified portfolio of investment grade corporate debt instruments, including exchange-traded and over-the-counter derivatives.

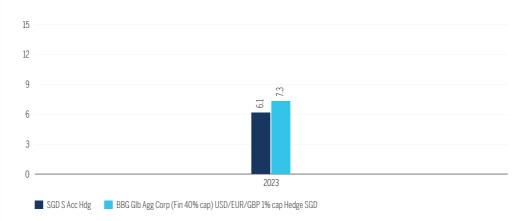
## **FUND PERFORMANCE (%)**

Past performance does not predict future returns.

#### TOTAL RETURNS NET OF FEES AND EXPENSES

	YTD	1 MO	3 MOS	1 YR	3 YRS	5 YRS	10 YRS	INCEPTION
SGD S Acc Hdg	2.7	-1.7	0.7	11.2	-	-	-	3.3
BBG Glb Agg Corp (Fin 40% cap) USD/EUR/GBP 1% cap Hedge SGD	1.7	-1.9	0.4	10.1	-	-	-	3.4

#### **CALENDAR YEAR RETURNS**



# **DISCRETE ANNUAL PERFORMANCE**

NOV '23 - NOV '22 - NOV '21 - NOV '20 - NOV '19 - NOV '18 - NOV '17 - NOV '16 - NOV '15 - NOV '14 - OCT '24 OCT '23 OCT '22 OCT '21 OCT '20 OCT '19 OCT '18 OCT '17 OCT '16 OCT '15

		· · ·	· · ·		JJJ	00. 20	00. 20		00. 20	
SGD S Acc Hdg	11.2	-	-	-	-	-	-	-	-	-
BBG Glb Agg Corp (Fin 40% cap)	10.1	-	-	-	-	-	-	-	-	-

## Past results are not necessarily indicative of future results and an investment can lose value.

The inception date of the SGD S Acc Hdg share class is 14 December 2022. | Periods greater than one year are annualised. | If an investor's own currency is different from the currency in which the fund is denominated, the investment return may increase or decrease as a result of currency fluctuations. | Fund returns shown are net of SGD S Acc Hdg share class fees and expenses. Fund returns shown are net of actual (but not necessarily maximum) withholding and capital gains tax but are not otherwise adjusted for the effects of taxation and assume reinvestment of dividends and capital gains. The index returns, where applicable, are shown net of maximum withholding tax and assume reinvestment of dividends. | Please note the fund has a swing pricing mechanism in place. | If the last business day of the month is not a business day for the Fund, performance is calculated using the last available NAV. This may result in a performance differential between the fund and the index. | Source: Fund - Wellington Management. Index - Bloomberg.

# **FUND MANAGEMENT**



Joe Ramos 32 years of experience

# Monthly Factsheet Wellington Global Credit ESG Fund | SGD S Accumulating Hedged

#### WHAT ARE THE RISKS?

BELOW INVESTMENT GRADE: Lower rated or unrated securities may have a significantly greater risk of default than investment grade securities, can be more volatile, less liquid, and involve higher transaction costs.

CAPITAL: Investment markets are subject to economic, regulatory, market sentiment and political risks. All investors should consider the risks that may impact their capital, before investing. The value of your investment may become worth more or less than at the time of the original investment. The Fund may experience a high volatility from time to time.

**CREDIT:** The value of a bond may decline, or the issuer/guarantor may fail to meet payment obligations. Typically lower-rated bonds carry a greater degree of credit risk than higher-rated bonds.

CURRENCY: The value of the Fund may be affected by changes in currency exchange rates. Unhedged currency risk may subject the Fund to significant volatility.

DERIVATIVES: Derivatives may provide more market exposure than the money paid or deposited when the transaction is entered into (sometimes referred to as Leverage). Market movements can therefore result in a loss exceeding the original amount invested. Derivatives may be difficult to value. Derivatives may also be used for efficient risk and portfolio management, but there may be some mismatch in exposure when derivatives are used as hedges. The use of derivatives forms an important part of the investment strategy.

**HEDGING:** Any hedging strategy using derivatives may not achieve a perfect hedge.

INTEREST RATES: The value of bonds tends to decline as interest rates rise. The change in value is greater for longer term than shorter term bonds

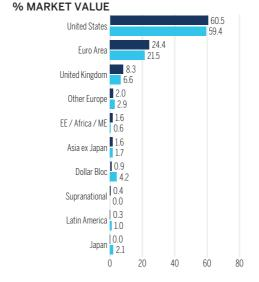
MANAGER: Investment performance depends on the investment management team and their investment strategies. If the strategies do not perform as expected, if opportunities to implement them do not arise, or if the team does not implement its investment strategies successfully; then a fund may underperform or experience losses.

**SHORT SELLING:** A short sale exposes the Fund to the risk of an increase in market price of a security sold short; this could result in a theoretically unlimited loss.

SUSTAINABILITY: A Sustainability Risk can be defined as an environmental, social or governance event or condition that, if it occurs, could cause an actual or potential material negative impact on the value of an investment.

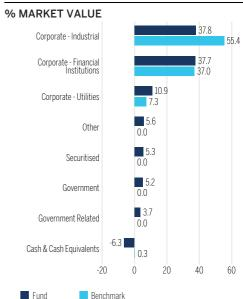
Before subscribing, please refer to the Fund offering documents/prospectus for further risk factors and pre-investment disclosures. For the latest NAV, please visit www.fundinfo.com

# **GEOGRAPHIC DISTRIBUTION**



Totals may not add up to 100% due to rounding. | EE stands for Emerging Europe & MF stands for Middle Fast.

# SECTOR DISTRIBUTION

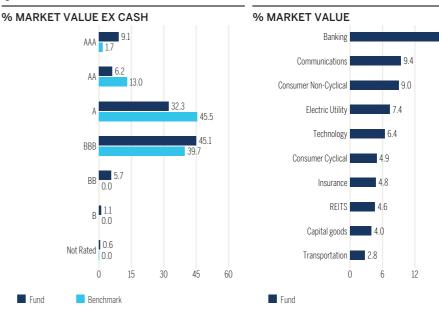


18

Totals may not add up to 100% due to rounding.

# **QUALITY DISTRIBUTION**

# TRIBUTION TOP 10 CREDIT INDUSTRIES



Totals may not add up to 100% due to rounding. | Quality ratings are based on the highest of Moody's, S&P, and Fitch. Ratings do not apply to the Fund itself. Ratings may change.

In the following countries, this material is provided by: Canada: Wellington Management Canada ULC, a British Columbia unlimited liability company registered in the provinces of Alberta, British Columbia, Manitoba, New Brunswick, Newfoundland and Labrador, Nova contains, Prince Edward Island, Quebec, and Saskatchewan in the categories of Portfolio Management Europe GmbH which is authorised and regulated by the German Federal Financial Supervisory Authority (BaFin). Shares of the Fund may not be distributed or marketed in any way to German retail or semi-professional investors if the Fund is not admitted for distribution to these investor categories by BaFin. In Spain CNMV registration number 1236 for Wellington Management Funds (Luxembourg) CNMV registration number 1182 for Wellington Management (DIFC) Limited (WM DIFC), a registered in the DIFC with number 7181 and regulated by the Dubai Financial Survivos (PortSA). To the extent this Gucument relates to a financial product, such financial product is not subject to any often associated documents not taken any steps to verify the information set out in this document, and has no responsibility for rit. Any financial product to which this document relates may be illiquid and/or subject to restrictions on its resale. Prospective purchasers should conduct their own due diligence on any such financial product. If you do not understand the contents of this document you should consult an authorised financial adviser. This document is provided on the basis that you are a Professional Client and that you will not copy, distribute or otherwise make this material available to any person. Hong Kong; Wellington Management Hong Kong, a corporation licensed by the Securities and Futures Contractists), Type 4 (advising on securities), and Type 9 (asset management) regulated activities. Wellington Private Fund Management (Shangha) Limited (WFM) in sa wholly-owned entity and subsidiary of WFM and is registered as a private fund management (Shangpaore) (Registration Number) possi