Monthly Factsheet | 31 AUGUST 2024

For professional and accredited investors only. Not for further distribution. Marketing communication. Refer to the Fund prospectus, KID/KIID and/or offering documents before making investment decisions.

WELLINGTON MANAGEMENT[®]

GBP S Q1 Distributing Hedged

SUMMARY RISK INDICATOR



Wellington Global Bond Fund

Capital at risk: please refer to the bottom of this page for details about the Summary Risk Indicator

MORNINGSTAR[™] RATING*: ★★★

MORNINGSTAR™ MEDALIST RATING:

×	Silver
---	--------

Analyst-Driven %: 10 Data Coverage %: 68 Morningstar Medalist Date: 31 July 2024

FUND DETAILS

Fund Inception: August 1999	
Share Class Inception: June 2012	
Fund Assets: USD 748.9 million	
NAV: GBP 10.10	
Currency Hedging Type: Benchmark Hedged	
KEY INFORMATION	
Domicile: Ireland	
Regulatory Regime: UCITS	
Legal Structure: Public Limited Company	
Dealing Frequency: Daily	
Distribution Frequency: Quarterly	
Country Registration: Chile, Ireland, Singapore *, Switzerland, U	Inite

ISIN: IE00B8J4FY78

*Restricted scheme

FUND CHARACTERISTICS

	Fund	Benchmark			
Average Quality *:	A+	AA-			
Effective Duration:	5.8 yrs	6.6 yrs			
Yield to Worst:	3.6%	3.5%			

*Ouality ratings are based on the higher of Moody's and S&P. Ratings do not apply to the Fund itself. Ratings may change

FEES AND PRICING

Minimum Investment: USD 1 million

Management Fee: 0.35% p.a. Ongoing Charges Figure *: 0.46%

"The ongoing charges figure excludes Fund transaction costs, except in the case of depositary fees and an entry/exit charge paid by the Fund when buying or selling Shares in another collective investment undertaking. A detailed description of the charges that apply is set out in the section "Charges and Expenses" in the Prospectus. The ongoing charges figure may change over time. Charges applied will reduce the return potential of investments. | If an investor's own currency is different from the currency shown, costs could increase or decrease due to currency or exchange related fluctuations.

For more information, please visit

www.wellingtonfunds.com

SUMMARY OF INVESTMENT OBJECTIVE AND POLICY

The Wellington Global Bond Fund seeks long-term total returns. The Investment Manager will actively manage the Fund against the Bloomberg Global Aggregate index, seeking to achieve the objective by investing directly and via derivatives in a globally diversified Fund of currencies and fixed income securities across a broad credit spectrum within a rigorous risk management framework.

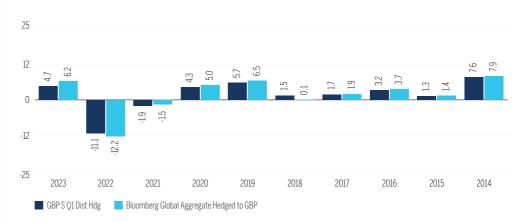
FUND PERFORMANCE (%)

Past performance does not predict future returns.

TOTAL RETURNS NET OF FEES AND EXPENSES

TOTAL REPORTS REFOR TELS AND EAR ENGES									
	YTD	1 MO	3 MOS	1 YR	3 YRS	5 YRS	10 YRS		
GBP S Q1 Dist Hdg	2.9	1.1	3.6	6.7	-1.9	-0.8	1.3		
Bloomberg Global Aggregate Hedged to GBP	3.0	1.0	3.8	6.9	-1.7	-0.4	1.5		

CALENDAR YEAR RETURNS



DISCRETE ANNUAL PERFORMANCE

									SEP '15 - AUG '16	
GBP S Q1 Dist Hdg	6.7	-1.3	-10.3	0.4	1.1	9.5	0.1	-1.3	7.1	2.7
Bloomberg Global Aggregate Hedged to GBP	6.9	-0.5	-10.5	0.6	2.3	8.8	-0.7	-0.7	7.3	2.7

Past results are not necessarily indicative of future results and an investment can lose value. The inception date of the GBP S Q1 Dist Hdg share class is 8 June 2012. | Periods greater than one year are annualised. | If an investor's own currency is different from the currency in which the fund is denominated, the investment return may increase or decrease as a result of currency fluctuations. | Fund returns shown are net of the currency in which the fund is denominated, the investment return may increase or decrease as a result of currency incluations. I fund returns shown are net of GBP S QI Dist Hdg share class fees and expenses. Fund returns shown are net of actual (but not necessarily maximum) withholding and capital gains tax but are not otherwise adjusted for the effects of taxation and assume reinvestment of dividends and capital gains. The index returns, where applicable, are shown net of maximum withholding tax and assume reinvestment of dividends. | Please note the fund has a swing pricing mechanism in place. Index - Bloomberg. | If the last business day of the month is not a business day for the Fund, performance is calculated using the last available NAV. This may result in a performance differential between the fund and the index. the index. | Source: Fund - Wellington Management.

FUND MANAGEMENT



Global Bond Team 20 years of average experience

Wellington Management Company LLP (WMC) is an independently owned investment adviser registered with the US Securities and Exchange Commission. WMC, along with its affiliates (collectively, Wellington Management), provides investment management and investment advisory services to institutions around the world. This material and its contents may not be reproduced or distributed, in whole or in part, without the express written consent of Wellington Management. Nothing in this document should be interpreted as advice, nor is it a recommendation to buy or sell shares in Wellington Management Funds (Ireland) plc (the Fund. Investment in the Fund may not be suitable for all investors. Fund shares are made available only in jurisdictions where such offer or solicitation is lawful advice, nor is it a recommendation to buy or sell shares in Wellington Management Funds (Ireland) plc (the Fund. Investment in the Fund may not be suitable for all investors. Fund shares are made available only in jurisdictions where such offer or solicitation is lawful. Please read the latest Key Information Document (KID), Prospectus, and latest annual report) before investing. For each country where the Fund is registered for sale, the prospectus, complaints procedure and summary of investor rights in English, and the KID in English and an official language (for Belgium: html. Complaints can be submitted to the Complaints Officer at the address of the Funds Transfer Agent tor by email to Wellington/GlobalTA@statestreet.com. The Fund is authorised and regulated as a UCITS scheme by the Central Bank of Ireland. The Fund may decide to terminate marketing arrangements for shares in an EU Member State by giving 30 working days' notice.] In Switzerland, the Fund offering documents can be obtained from the local Representative and Paying Agent. BNP Paribas Securities Services, Selnaustrasse 16, 8002 Zurich, Switzerland. The Prospectuses are available in English.] Morningstar Rating: "As at 31/08/2024.] The information contained herein: (1) is proprietary to Morningstar; (2) may not be copied or distributed; and (3) is not warranted to be accurate, complete or timely. Neither Morningstar nor its content providers are responsible for any damages or losses arising from any use of this information. The Overall Morningstar is derived information on Morningstar's ratings and methodologies, please go to global.morningstar com/managerdisclosures.] The Morningstar Atting is the summary expression of Morningstar's ratings and methodologies, please go to global.morningstar com/managerdisclosures.] The Morningstar Atting is the summary expression of Morningstar's ratings and methodologies, please go to global.morningstar com/managerdisclosures.] Event and Negative. Past performance is no guarantee of future results. @2024 Morn refer to page 2 for more details about risks

WHAT ARE THE RISKS?

CAPITAL: Investment markets are subject to economic, regulatory, market sentiment and political risks. All investors should consider the risks that may impact their capital, before investing. The value of your investment may become worth more or less than at the time of the original investment. The Fund may experience a high volatility from time to time

CREDIT. The value of a bond may decline, or the issuer/guarantor may fail to meet payment obligations. Typically lower-rated bonds carry a greater degree of credit risk than higher-rated bonds.

CURRENCY: The value of the Fund may be affected by changes in currency exchange rates. Unhedged currency risk may subject the Fund to significant volatility.

DERIVATIVES: Derivatives may provide more market exposure than the money paid or deposited when the transaction is entered into (sometimes referred to as Leverage). Market movements can therefore result in a loss exceeding the original amount invested. Derivatives may be difficult to value. Derivatives may also be used for efficient risk and portfolio management, but there may be some mismatch in exposure when derivatives used as used as used as used as the endage. when derivatives are used as hedges

EMERGING MARKETS: Emerging markets may be subject to custodial and political risks, and volatility. Investment in foreign currency entails exchange risks

HEDGING: Any hedging strategy using derivatives may not achieve a perfect hedge

INTEREST RATES: The value of bonds tends to decline as interest rates rise. The change in value is greater for longer term than shorter term bonds

LEVERAGE: The use of leverage can provide more market exposure Last than the money paid or deposited when the transaction is entered into. Losses may therefore exceed the original amount invested.

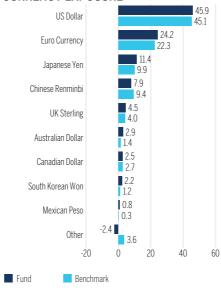
MANAGER: Investment performance depends on the investment management team and their investment strategies. If the strategies do not perform as expected, if opportunities to implement them do not arise, or if the team does not implement its investment strategies successfully; then a fund may underperform or experience losses.

SUSTAINABILITY: A Sustainability Risk can be defined as an environmental, social or governance event or condition that, if it occurs, could cause an actual or potential material negative impact on the value of an investment.

Before subscribing, please refer to the Fund offering documents/prospectus for further risk factors and pre-investment disclosures. For the latest NAV, please visit www.fundinfo.com

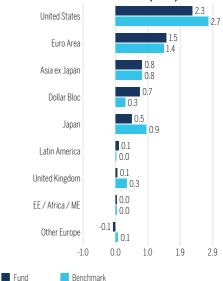


% CURRENCY EXPOSURE



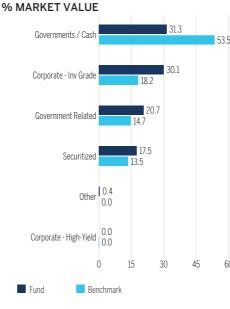


CONTRIBUTION TO DURATION (YRS)



Currency exposures shown are for the fund and do not reflect any hedging within

SECTOR DISTRIBUTION



60

Totals may not add up to 100% due to rounding

EE stands for Emerging Europe & ME stands for Middle East.

QUALITY DISTRIBUTION



Totals may not add up to 100% due to rounding. | Quality ratings are based on the higher of Moody's and S&P. | Ratings do not apply to the Fund itself. Ratings may change, 1 *AA includes AA, cash, cash offset, and other

In the following countries, this material is provided by: Canada: Wellington Management Canada ULC, a British Columbia unlimited liability company registered in the provinces of Alberta, British Columbia, Manitoba, New Brunswick, Newfoundland and Labrador, Nova Scotia, Ontario, Prince Edward Island, Quebec, and Saskatchewan in the categories of Portfolio Management Europe GmbH which is authorised and regulated by the German Federal Financial Supervisory Authority (BaFin). Shares of the Fund is not admitted for distributed or marketed in any way to German retail or semi-professional investors if the Fund is not admitted for distribution to these investor categories by BaFin. In Spain CMW registration number 1285 for Wellington Management Funds (Luxembourg) CMW registration number 1182 for within and regulated by the Other vision and regulated by Investment Trusts Association, Japan (TA) and the Type II Financial Instruments Firms Association (T2FIFA). WM Hong Kong and WM Japan are also registered as investment advisers with the SEC; however, they will comply with the substantive provisions of the US Investment Advisers Act only with respect to their US clients. ©2024 Wellington Management. All rights reserved. WELLINGTON MANAGEMENT FUNDS * is a registered service mark of Wellington Group Holdings LLP | All index data is provided "as is". The Fund described herein is not sponsored or endorsed by the index provider. In no event shall the index provider, its affiliates or any data provider have any liability of any kind in connection with the index data or the Fund described herein. No further distribution or dissemination of the index data is permitted without the index provider's express written consent. | 48L3