# Factsheet August 2024 HELVETIA ALLEGRA 30 - Class H1



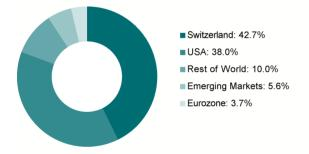
## **Key Information**

ISIN	CH0412078302
Valor number	41207830
Currency	CHF
Domicile	Switzerland
Launch date	02/07/2018
NAV	110.77
Global category	Mixed fund
PRIIPS KID	2
TER	0.37%
Fund size in millions CHF	91.2
Size share class in millions CHF	28.1
Duration	6.76

# Asset allocation



## **Regional equity allocation**



# **Currency allocation**



<sup>CHF: 80.0%
USD: 10.2%
EUR: 0.9%
Others: 8.9%</sup> 

### **Investment Objective**

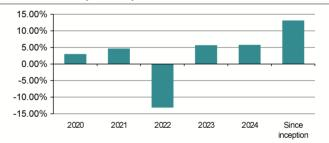
The investment objective is to achieve a sustainable return while simultaneously attempting to limit the risk. The long-term investment horizon prioritizes security before profitability, so that the risks are balanced with the return. Active asset management: The portfolio is highly diversified across asset classes, countries, sectors and currencies. The maximum equity share in the portfolio is 30%.

The sub-fund complies with the BVV 2 investment restrictions.\*

### **Evolution of NAV**



#### **Performance (annual)**



## Performance

	2020	2021	2022	2023	2024	Since inception
HELVETIA ALLEGRA 30 - H1	3.01%	4.67%	-13.11%	5.69%	5.78%	13.16%

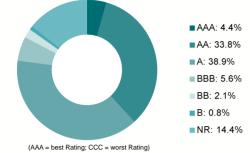
Portfolio woight

# Top 10 positions



### **ESG** Ratings

#### Rating ESG, based on MSCI methodology



No sustainability factors (ESG factors) are taken into account in the management of this sub-fund.

The MSCI ESG Rating measures a company's resilience to long-term material industry environmental, social and governance risks. It is calculated using a rules-based methodology to identify industry leaders and laggards based on their exposure to ESG risks and how they manage these risks compared to other companies. ESG ratings range from leading (AAA, AA) to average (A, BBB, BB) to lagging (B, CCC).

#### Market Review in Q2 2024

The global economy continued to grow moderately in the second quarter, with the US maintaining a clear growth advantage over Europe. In Switzerland, price stability (annual inflation rates below 2%) was restored, while inflation remains elevated in the Eurozone and the US. Due to robust economic growth, US inflation proved particularly persistent. However, core inflation, which excludes volatile components like commodity and energy prices, continued its downward trend. The differing inflation situations were reflected in the monetary policies of the respective economic areas. In June, the Swiss National Bank was able to cut interest rates by 25 basis points for the second time (now 1.25%), and the European Central Bank also responded to declining inflation figures with a rate cut (now 4.25%). The US Federal Reserve, on the other hand, kept its key interest rate unchanged at 5.25% due to persistent inflationary pressures.

Global stock markets achieved positive quarterly returns. The S&P 500 increased by 4.3% and the Swiss SMI by 4.0%. However, Eurozone stocks (-1.6%) suffered from political uncertainties arising after the announcement of French parliamentary elections. Global bonds declined slightly (Bloomberg Global Aggregate -1.1%), with Swiss bonds being an exception, yielding positive returns. They benefited from low inflation, SNB rate cuts, and their status as a safe haven in Europe.

#### Portfolio Activity in Q2 2024

We regularly took profit on outperforming equities and allocated the proceeds to underperforming bonds.

#### \*BVV 2 the investment restrictions

The Helvetia Allegra 30 sub-fund complies with the investment restrictions for pension funds in accordance with the BVG and its implementing ordinance BVV 2 (currently Art. 54ff.).

Important legal information:

The information contained in this document is neither an offer nor an invitation to buy or sell any financial instruments or services. This document is for general information purposes only and therefore not related to the circumstances of individuals or legal entities. Accuracy, completeness and relevance cannot be guaranteed.

The fund is authorized for distribution in Switzerland

Each investment involves risks. In particular, the value and return of fund units may fall or rise. Past performance is no guarantee of future results and actual performance may be higher or lower. The performance shown in this document does not take into account any subscription or redemption commissions and costs. Helvetia Swiss Insurance Company Ltd assumes no liability for any losses. Investments should only be made after a thorough study of the prospectus, key investor information documents and the current annual and semi-annual reports. If necessary, with the assistance of a professional financial advisor. The mentioned documents can be obtained free of charge from Helvetia Swiss Insurance Company Ltd, Dufourstrasse 40, 9001 St. Gallen or CACEIS (Switzerland) SA, Route de Signy 35, 1260 Nvon.

Although Helvetia Swiss Insurance Company Ltd information providers, including without limitation, MSCI ESG Research LLC and its affiliates (the "ESG Parties"), obtain information (the "Information") from sources they consider reliable, none of the ESG Parties warrants or guarantees the originality, accuracy and/or completeness, of any data herein and expressly disclaim all express or implied warranties, including those of merchantability and fitness for a particular purpose. The Information may only be used for your internal use, may not be reproduced or redisseminated in any form and may not be used as a basis for, or a component of, any financial instruments or products or indices, Further, none of the Information can in and of itself be used to determine which securities to buy or sell or when to buy or sell them, None of the ESG Parties shall have any liability for any errors or omissions in connection with any data herein, or any liability for any direct indirect special, punitive, consequential or any other damages (including lost profits) even if notified of the possibility of such damages.

