

zMonthly January 25

European stock markets perform strongly in January

Global equity markets had a subdued start to the year as the prospect of fewer interest rate cuts by the US Federal Reserve continued to have an impact. In addition, equity markets reacted with losses to strong labour market data and the subsequent rise in US government bond yields. The publication of slightly better US inflation figures for December marked a turning point in sentiment. European equity markets in particular began to rally. As the month progressed, attention turned to the actions of the new US President, Donald Trump. He made a dynamic start to his second term by issuing a number of executive orders, but initially refrained from introducing new tariffs, which was greeted with relief. The Chinese start-up DeepSeek caused a brief but severe shock in the technology sector. Its newly launched AI model R1 is said to have been trained at significantly lower costs and with less powerful chips compared to similar chatbots. This sent the shares of tech giant Nvidia in particular tumbling. Emmi reports surprisingly solid organic growth. Together with partners, Emmi launched RecyPac, a nationwide recycling solution for plastic packaging and beverage cartons. Givaudan's shares came under pressure despite strong full year results. The new CO2 reduction target of net zero by 2045 was confirmed by the Science Based Target Initiative. ublox was unable to sell its loss-making cellular business and will now phase it out. The share price reacted with losses. For once, Temenos surprised investors with a positive profit warning, sending its share price up accordingly. The fund rose 6.1% in January.

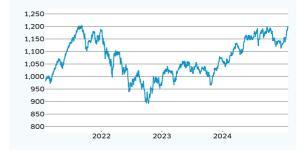
Profits realised at Belimo

We took profits at Belimo after the strong share price performance. On the other hand, positions in Emmi, Landis+Gyr and Novartis were increased.

Trump launches a trade war

The markets had hoped that Trump was bluffing, but now he is doing it after all. The imposition of high tariffs on imports from Canada and Mexico and additional tariffs on goods from China will only create losers and could trigger a spiral of escalation. A trade war will lead to higher prices for consumers and lower economic growth. It is probably only a matter of time before tariffs are imposed on imports from Europe and Switzerland. Uncertainty still surrounds the further impact of the political changes in America. For example, it is still completely unclear what specific measures will be taken in terms of tax policy or regulatory measures. Led by a few large caps, the reporting season has already started in January. This will increasingly occupy us in the coming weeks. The start to the new trading year has been very encouraging for Swiss equities as well, exceeding our expectations. However, visibility remains low and Trump's unpredictability could still bring us some surprises.

Performance since Launch (as of 31/01/2025)



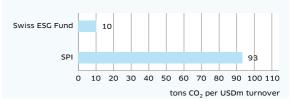
Performance (as of 31/01/2025)

6.1%
6.1%
12.6%
2.7%
5.1%

ESG Key Figures (as of 31/01/2025)

MSCI ESG Rating	AA
RepRisk Rating	А
zRating (Fund / SPI)	69 / 67
Estimated global warming Fund	<1.5°C
Companies which contribute positively to the UN SDGs (Fund / SPI)	83% / 63%

Carbon Intensity (as of 31/01/2025)



Largest Positions (as of 31/01/2025)

1	Roche	9.3%
2	Novartis	8.0%
3	ABB	5.9%
4	Zurich Insurance Group	5.8%
5	Lonza	4.2%
6	Swiss Re	3.6%
7	Givaudan	3.6%
8	SGS	3.3%
9	Temenos	3.2%
10	Geberit	3.0%



Investment Strategy

The zCapital Swiss ESG Fund invests in Swiss equities which zCapital believes qualify as sustainable companies and have an attractive risk and return profile. The fund's assets are invested in a concentrated portfolio of 25 to 35 stocks from the SPI (Swiss Performance Index) universe. In addition to ESG integration, companies which violate social and environmental criteria are excluded. The sustainability of companies is also promoted through engagement and voting. zCapital invests with a long-term horizon and pursues an active selection process.

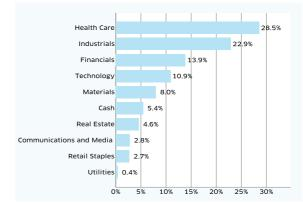
Impact of zCapital

zCapital plants each year 100 trees for every million Swiss francs of assets under management in the zCapital Swiss ESG Fund. In cooperation with myclimate, it is ensured that the trees are cared for in the long term. The project combines nature and climate protection with the creation of new sources of income for small farmers.

Portfolio Structure (as of 31/01/2025)

Net Asset Value	CHF 1,198.30 per Share A
Total Assets	CHF 36 m
Investment Exposure	94.7%
Number of Companies	32

Sectors (as of 31/01/2025)



Termsheet

cimbricet							
Fund-Name	Swiss ESG Fund (Class A)						
Asset Manager	zCapital AG, Zug						
Swiss Security Number / ISIN	59273267 / CH0592732678						
Price Publications	www.zcapital.ch, www.swissfunddata.ch, www.fundinfo.com						
Bloomberg / Reuters	ZCAPESG SW Equity / 59273267.S						
Morningstar-Rating	****						
Minimum Investment / Reference Currency	No minimum investment required / CHF						
Fund Type / Distribution	Swiss Securities Fund / Authorized for public distribution in Switzerland and Germany						
Management Fee (incl. Fund Management and Custodian Fees)	1.25%						
Issue Fee / Redemption Fee	none						
Total Expense Ratio (TER) 30/11/2024	1.36%						
Fund Management Company / Custodian Bank	LLB Swiss Investment AG, Zurich / Bank Julius Baer & Co. Ltd., Zurich						
Subscriptions and Redemptions	On each bank working day at Net Asset Value (NAV). Subscription and redemptio orders received by the custodian bank by 3.45 p.m. CET at the latest on a given ban business day (order day, T) will be settled on the next bank business day (valuatio date) on the basis of the net asset value calculated on that date. The net asset valu used to settle the order is therefore not known when the order is placed (forward pri cing). The net asset value is calculated on the valuation date on the basis of the closin prices on the order day.						
Auditor	PricewaterhouseCoopers AG, Zurich						

Monthly Performance (as of 31/01/2025)

Jan	Feb	Mar	Apr	Мау	Jun	Jul	Aug	Sep	Oct	Nov	Dec	Year
	-0.9%	6.4%	1.2%	3.6%	4.2%	3.2%	2.0%	-6.1%	1.5%	-0.3%	4.5%	20.6%*
-6.5%	-3.4%	1.6%	-1.1%	-3.8%	-6.9%	4.4%	-3.5%	-5.9%	4.4%	3.0%	-1.6%	-18.5%
5.7%	-0.3%	0.2%	2.8%	-0.9%	0.1%	1.0%	-1.1%	-1.5%	-4.0%	5.6%	3.6%	11.4%
-1.0%	2.1%	4.3%	-2.9%	4.8%	-0.3%	3.6%	-0.2%	0.3%	-4.1%	-0.4%	-0.9%	5.1%
6.1%												6.1%
	-6.5% 5.7% -1.0%	-0.9% -6.5% -3.4% 5.7% -0.3% -1.0% 2.1%	-0.9% 6.4% -6.5% -3.4% 1.6% 5.7% -0.3% 0.2% -1.0% 2.1% 4.3%	-0.9% 6.4% 1.2% -6.5% -3.4% 1.6% -1.1% 5.7% -0.3% 0.2% 2.8% -1.0% 2.1% 4.3% -2.9%	-0.9% 6.4% 1.2% 3.6% -6.5% -3.4% 1.6% -1.1% -3.8% 5.7% -0.3% 0.2% 2.8% -0.9% -1.0% 2.1% 4.3% -2.9% 4.8%	-0.9% 6.4% 1.2% 3.6% 4.2% -6.5% -3.4% 1.6% -1.1% -3.8% -6.9% 5.7% -0.3% 0.2% 2.8% -0.9% 0.1% -1.0% 2.1% 4.3% -2.9% 4.8% -0.3%	-0.9% 6.4% 1.2% 3.6% 4.2% 3.2% -6.5% -3.4% 1.6% -1.1% -3.8% -6.9% 4.4% 5.7% -0.3% 0.2% 2.8% -0.9% 0.1% 1.0% -1.0% 2.1% 4.3% -2.9% 4.8% -0.3% 3.6%	-0.9% 6.4% 1.2% 3.6% 4.2% 3.2% 2.0% -6.5% -3.4% 1.6% -1.1% -3.8% -6.9% 4.4% -3.5% 5.7% -0.3% 0.2% 2.8% -0.9% 0.1% 1.0% -1.1% -1.0% 2.1% 4.3% -2.9% 4.8% -0.3% 3.6% -0.2%	-0.9% 6.4% 1.2% 3.6% 4.2% 3.2% 2.0% -6.1% -6.5% -3.4% 1.6% -1.1% -3.8% -6.9% 4.4% -3.5% -5.9% 5.7% -0.3% 0.2% 2.8% -0.9% 0.1% 1.0% -1.1% -1.5% -1.0% 2.1% 4.3% -2.9% 4.8% -0.3% 3.6% -0.2% 0.3%	-0.9% 6.4% 1.2% 3.6% 4.2% 3.2% 2.0% -6.1% 1.5% -6.5% -3.4% 1.6% -1.1% -3.8% -6.9% 4.4% -3.5% -5.9% 4.4% 5.7% -0.3% 0.2% 2.8% -0.9% 0.1% 1.0% -1.1% -1.5% -4.0% -1.0% 2.1% 4.3% -2.9% 4.8% -0.3% 3.6% -0.2% 0.3% -4.1%	-0.9% 6.4% 1.2% 3.6% 4.2% 3.2% 2.0% -6.1% 1.5% -0.3% -6.5% -3.4% 1.6% -1.1% -3.8% -6.9% 4.4% -3.5% -5.9% 4.4% 3.0% 5.7% -0.3% 0.2% 2.8% -0.9% 0.1% 1.0% -1.1% -1.5% -4.0% 5.6% -1.0% 2.1% 4.3% -2.9% 4.8% -0.3% 3.6% -0.2% 0.3% -4.1% -0.4%	-0.9% 6.4% 1.2% 3.6% 4.2% 3.2% 2.0% -6.1% 1.5% -0.3% 4.5% -6.5% -3.4% 1.6% -1.1% -3.8% -6.9% 4.4% -3.5% -5.9% 4.4% 3.0% -1.6% 5.7% -0.3% 0.2% 2.8% -0.9% 0.1% 1.0% -1.1% -1.5% -4.0% 5.6% 3.6% -1.0% 2.1% 4.3% -2.9% 4.8% -0.3% 3.6% -0.2% 0.3% -4.1% -0.4% -0.9%

* since Launch date (29 January 2021)

This document is promotion material. This document of zCapital Ltd does not constitute an offer or recommendation for the purchase or sale of investment funds. The information herein is subject to change at any time. No liability is accepted for any incorrect information. Past performance is not a reliable indicator of current or future performance. The performance figures do not include commissions and costs, which arise at subscription and redemption of units. According to Swiss law, "zCapital Swiss ESG Fund" falls into the category of "Securities Fund". Investors are advised of the risks described in the fund prospectus. Investors have to be prepared to accept and be in a financial position to bear (possibly substantial) losses. The legal fund documents are available free of charge from zCapital Ltd. Baarerstrasse 82, 6300 Zug, Switzerland or on the website www.zcapital.ch. Ombudsman is Finanzombudsstelle Schweiz (FINOS). With respect to any sales restrictions, investors should seek independent advice on the applicable legal, financial or tax principles in the country concerned. This document is not intended for natural persons or legal entities for whom the use would breach the legal system of their state on account of their nationality or the domicile of the respective person or for other reasons. This applies in particular to persons with residence or domicile in the USA, Great Britain and Japan. The fund does not use a benchmark comparison.