

zMonthly November 24

Donald Trump back in the White House

In November, financial markets were dominated by the US presidential election. Donald Trump won the race by an unexpectedly large margin. Trump's promises to re-industrialise the country, reduce corporate taxes, cut red tape and impose sweeping import tariffs were received differently by global stock markets. US equity markets reacted euphorically, with the S&P 500 posting its biggest one-day post-election gain. On the other hand, fears of rising protectionism weighed on European equity markets in particular. As the month progressed, the new president's personnel decisions and the threat of further import tariffs influenced markets. The nomination of anti-vaccination campaigner Robert F. Kennedy Jr. as Secretary of Health and Human Services was the main source of uncertainty, while the proposal to nominate Scott Bessent as future Secretary of the Treasury managed to calm the waters. Zurich IG pleased investors with the targets for the next three years presented at the Investor Day. Sustainability ambitions were also raised. SGS confirmed its targets for 2027 at the Capital Markets Day and expects strong growth, partly due to rising demand for sustainability services. LEM once again reported disappointing quarterly results, which weighed heavily on the share price. The fund was down 0.4% in November.

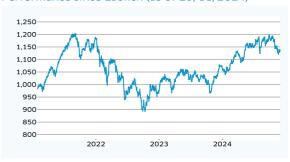
Bachem out of the portfolio

We sold our entire holding in Bachem. We initiated a new position in Landis+Gyr. Demand for smart meters is likely to increase significantly with the growing importance of renewable but volatile energy sources such as wind and solar. We also believe that focusing on the profitable US business is the right strategy. We have also slightly increased our exposure to Givaudan.

Swiss industry hit by weak demand

The situation in the key markets of Germany and China has deteriorated further in recent weeks, led by the European car crisis. Added to this are the uncertainties surrounding Trump's "America First" policy. No one knows what the new US administration will do with the tariffs and other measures it has threatened to impose. This will affect business investment and consumer sentiment in Europe and Asia in particular. As a result, the start to the new year will be slow for many manufacturing companies, and the almost habitual year-end rally is unlikely to materialise. On the other hand, stocks of cyclical companies with healthy balance sheets could slowly but surely find solid ground after the sharp price corrections.

Performance since Launch (as of 29/11/2024)



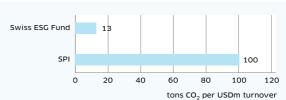
Performance (as of 29/11/2024)

MTD	-0.4%
YTD	6.0%
1 year	10.3%
3 years p.a.	-0.0%
Since launch p.a.	4.0%

ESG Key Figures (as of 29/11/2024)

MSCI ESG Rating	AA
RepRisk Rating	А
zRating (Fund / SPI)	70 / 67
Estimated global warming Fund	<1.5°C
Companies which contribute positively to the UN SDGs (Fund / SPI)	82% / 64%

Carbon Intensity (as of 29/11/2024)



Largest Positions (as of 29/11/2024)

1	Roche	8.9%
2	Novartis	7.0%
3	Zurich Insurance Group	6.8%
4	ABB	6.4%
5	Lonza	4.3%
6	Swiss Re	3.7%
7	Givaudan	3.5%
8	Geberit	3.4%
9	SGS	3.3%
10	Sika	3.0%



Investment Strategy

The zCapital Swiss ESG Fund invests in Swiss equities which zCapital believes qualify as sustainable companies and have an attractive risk and return profile. The fund's assets are invested in a concentrated portfolio of 25 to 35 stocks from the SPI (Swiss Performance Index) universe. In addition to ESG integration, companies which violate social and environmental criteria are excluded. The sustainability of companies is also promoted through engagement and voting. zCapital invests with a long-term horizon and pursues an active selection process.

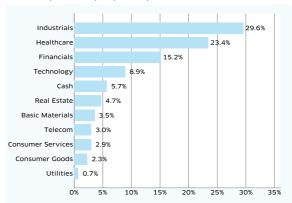
Impact of zCapital

zCapital plants each year 100 trees for every million Swiss francs of assets under management in the zCapital Swiss ESG Fund. In cooperation with myclimate, it is ensured that the trees are cared for in the long term. The project combines nature and climate protection with the creation of new sources of income for small farmers.

Portfolio Structure (as of 29/11/2024)

Net Asset Value	CHF 1,139.38 per Share A
Total Assets	CHF 33 m
Investment Exposure	94.3%
Number of Companies	33
Notifiber of Companies	

Sectors (as of 29/11/2024)



Termsheet

Fund-Name	Swiss ESG Fund (Class A)					
Asset Manager	zCapital AG, Zug					
Swiss Security Number / ISIN	59273267 / CH0592732678					
Price Publications	www.zcapital.ch, www.swissfunddata.ch, www.fundinfo.com					
Bloomberg / Reuters	ZCAPESG SW Equity / 59273267.S					
Morningstar-Rating	***					
Minimum Investment / Reference Currency	No minimum investment required / CHF					
Fund Type / Distribution	Swiss Securities Fund / Authorized for public distribution in Switzerland and Germany					
Management Fee (incl. Fund Management and Custodian Fees)	1.25%					
Issue Fee / Redemption Fee	none					
Total Expense Ratio (TER) 31/05/2024	1.37%					
Fund Management Company / Custodian Bank	LLB Swiss Investment AG, Zurich / Bank Julius Baer & Co. Ltd., Zurich					
Subscriptions and Redemptions	On each bank working day at Net Asset Value (NAV). Subscription and redemption orders received by the custodian bank by 3.45 p.m. CET at the latest on a given bank business day (order day, T) will be settled on the next bank business day (valuation date) on the basis of the net asset value calculated on that date. The net asset value used to settle the order is therefore not known when the order is placed (forward pricing). The net asset value is calculated on the valuation date on the basis of the closing prices on the order day.					
Auditor	PricewaterhouseCoopers AG, Zurich					

Monthly Performance (as of 29/11/2024)

	Jan	Feb	Mar	Apr	May	Jun	Jul	Aug	Sep	Oct	Nov	Dec	Year
2021		-0.9%	6.4%	1.2%	3.6%	4.2%	3.2%	2.0%	-6.1%	1.5%	-0.3%	4.5%	20.6%*
2022	-6.5%	-3.4%	1.6%	-1.1%	-3.8%	-6.9%	4.4%	-3.5%	-5.9%	4.4%	3.0%	-1.6%	-18.5%
2023	5.7%	-0.3%	0.2%	2.8%	-0.9%	0.1%	1.0%	-1.1%	-1.5%	-4.0%	5.6%	3.6%	11.4%
2024	-1.0%	2.1%	4.3%	-2.9%	4.8%	-0.3%	3.6%	-0.2%	0.3%	-4.1%	-0.4%		6.0%

^{*} since Launch date (29 January 2021)

This document is promotion material. This document of zCapital Ltd does not constitute an offer or recommendation for the purchase or sale of investment funds. The information herein is subject to change at any time. No liability is accepted for any incorrect information. Past performance is not a reliable indicator of current or future performance. The performance figures do not include commissions and costs, which arise at subscription and redemption of units. According to Swiss law, "zCapital Swiss ESG Fund" falls into the category of "Securities Fund". Investors are advised of the risks described in the fund prospectus. Investors have to be prepared to accept and be in a financial position to bear (possibly substantial) losses. The legal fund documents are available free of charge from zCapital Ltd, Baarerstrasse 82, 6300 Zug, Switzerland or on the website www.zcapital.ch. Ombudsman is Finanzombudsstelle Schweiz (FINOS). With respect to any sales restrictions, investors should seek independent advice on the applicable legal, financial or tax principles in the country concerned. This document is not intended for natural persons or legal entities for whom the use would breach the legal system of their state on account of their nationality or the domicile of the respective person or for other reasons. This applies in particular to persons with residence or domicile in the USA, Great Britain and Japan. The fund does not use a benchmark comparison.