Enpa Strategy Funds Libra

The Enpa Strategy Funds Libra is an investment fund under Swiss law. The fund invests risk-aware and in all asset classes, in particular in alternative investments. By using various asset classes and a broadly diversified portion in alternative investments, the fund aims to optimize returns and minimize portfolio volatility.



GENERAL INFORMATION

| Fund Inception Date | January 31, 2019 |
|---------------------|------------------|
| NAV per Unit | 123.18 |
| Currency | CHF |
| | |

Suscription / Redemption Weekly / Weekly + 3d Notice
Minimum Investment 1 Unit

Investment Universe Multi Asset Class, worldwide

Fondsdomizil Switzerland

STATISTICS & FEES

| Management Fee p.a. | 0.70% |
|---|--------|
| Total Expense Ratio p.a. as of 31.12.2022 | 0.95% |
| Standard diviation p.a. | n.a. |
| Best Monthly Performance | 5.03% |
| % Positive Months | 64.3% |
| Worst Monthly Performance | -5.79% |

STRATEGIC ASSET ALLOCATION

| | Minimum | Neutral | Maximum |
|-------------------------|---------|---------|---------|
| Liquidity | 0% | 0% | 100% |
| Fixed Income | 0% | 40% | 100% |
| Equities | 0% | 30% | 45% |
| Real Estate | 0% | 5% | 20% |
| Alternative Investments | 0% | 25% | 40% |

PERFORMANCE

| Performance Last Month | 0.82% |
|-----------------------------|--------|
| Performance YTD | 7.24% |
| Performance Since Inception | 24.32% |

MANAGER COMMENTARY

At the beginning of the month, the U.S. presidential elections took center stage. Contrary to concerns that the vote count might be prolonged, the results became clear relatively quickly. Markets had already priced in Trump's reelection, and the so-called "Trump trade" continued to gain momentum in the following weeks. The issue of tariffs came into sharp focus, with potential increases in the cost of imported goods in the U.S. likely to reignite inflationary pressures. Consequently, U.S. interest rates rose, and expectations of further rate cuts were postponed. At the same time, the U.S. dollar appreciated against the Swiss franc.

Trump's "America First" policy and the proposed tariffs also set the tone for the

Trump's "America First" policy and the proposed tariffs also set the tone for the equity markets. U.S. stock exchanges responded positively to the election outcome, posting strong monthly gains: the S&P 500 increased by 5.87%, the Nasdaq by 5.3%, and the Dow Jones by an impressive 7.5%. Notably, some sectors, including the long-neglected energy sector (+7.8%) and financials (+10.5%), outperformed technology stocks during the month.

In contrast, European markets saw declining trends, accompanied by falling interest rates. The SPI lost 0.3%, the EuroStoxx50 ended the month down 0.5%, and losses were even more pronounced in Japan (-2.2%) and China (-4.3%). China in particular, is expected to feel the impact of the tariffs most acutely.

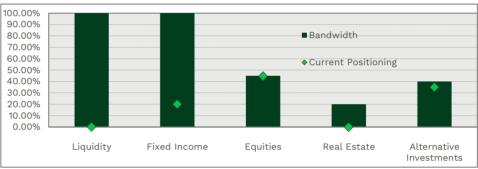
The portfolio fund ended the month with a 0.82% gain. Positive contributions came from U.S. equities, the strong U.S. dollar, as well as fixed-income and alternative investments, while European and Asian equities weighed negatively. Alternative investments again played a stabilizing role in the fund's performance.

On the last trading day of the month, U.S. markets reached new highs, driven by strong Black Friday sales, reflecting robust consumer sentiment in the U.S. Whether the subdued November in Europe will give way to a Christmas rally remains to be seen. What is clear is that upcoming economic data will shape the final trading weeks of the year and significantly influence central banks' monetary policy decisions. While monetary easing appears likely in Europe, it remains uncertain whether the U.S. Federal Reserve will lower interest rates again this year.

NET ASSET VALUE

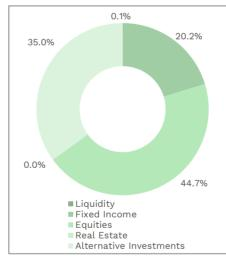


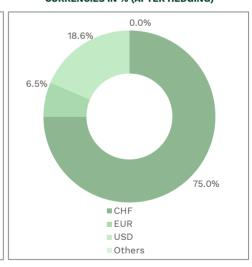
CURRENT POSITIONING



ALLOCATION ASSET CLASSES

CURRENCIES IN % (AFTER HEDGING)





| | YTD | JAN | FEB | MAR | APR | MAY | JUN | JUL | AUG | SEP | ост | NOV | DEC |
|------|---------|--------|--------|--------|--------|--------|--------|--------|--------|--------|--------|--------|--------|
| 2020 | 7.18% | 0.19% | -2.16% | -5.79% | 3.67% | 2.38% | 2.14% | 0.70% | 0.81% | 0.55% | -1.73% | 5.03% | 1.52% |
| 2021 | 8.62% | 0.78% | 1.80% | 2.21% | 0.59% | 0.01% | 2.23% | -0.25% | 1.17% | -1.11% | 0.84% | -0.65% | 0.74% |
| 2022 | -12.35% | -3.35% | -2.56% | 0.29% | -1.39% | -1.94% | -4.95% | 2.87% | -0.65% | -4.95% | 1.89% | 3.35% | -1.29% |
| 2023 | 7.61% | 4.46% | -0.50% | -0.13% | 0.30% | -0.55% | 1.10% | 0.72% | -0.88% | -0.86% | -1.92% | 3.50% | 2.32% |
| 2024 | 7.24% | 0.32% | 1.25% | 2.16% | -1.27% | 1.39% | 0.10% | 1.31% | 0.14% | 1.23% | -0.39% | 0.82% | |

Custodian Bank
Fund Administrator
Asset Manager Entre

Bank J. Safra Sarasin AG, Basel LLB Swiss Investment AG, Zurich Entrepreneur Partners AG, Zurich (Christian Wyss) Website Contact www.enpa.ch/en/funds info@enpa.ch Valor ISIN Bloomberg 45'094'348 CH0450943482 ENPALIB SW

Disclaimer: The "Enpa Strategy Funds" is a contractual umbrella-fund according to the Swiss law, categorized as "Other funds for alternative investments" with special risk. Each subfund invests in a variety of investment classes, including and to a considerable extent in alternative investments with a high investment risk such as hedge funds and private equity. The investments are made to a considerable extent indirectly, via other collective investment schemes, dividend-right certificates, certificates and structured products. The risks of the subfunds are not comparable with those of securities funds. Investors are therefore expressly made aware of the risks described in the prospectus or fund contract and the lower liquidity and the more difficult valuation of some investments of the investment fund. In particular, investors must be willing and able to accept substantial losses of

capital.
This material provided by the subfund "Enpa Strategy Funds Libra" is intended for marketing and information purposes only and does not constitute an offer or recommendation for the purchase or sale of investment funds. The information herein is subject to change at any time. No liability is accepted for any incorrect information. Past performance is not a reliable indicator of current or future performance. The performance figures do not include commissions and costs, which arise at subscription and redemption of units. The subfund does not disclose the figures of a benchmark. The investors can accept higher fluctuation of the NAV or a longer decrease of the NAV. They are familiar with the main risk of alternative investments (e.g. hedge fund investments). An investor shall not be in need to realize the investment at a specific point in time. The fund prospectus with integrated fund contract as well as the annual report and the semi-annual report can be obtained free of charge from the fund management company LLB Swiss Investment AG, Claridenstrase 20, CH-8002 Zürich. With respect to any sales restrictions, investors should seek independent advice on the applicable legal, financial or tax principles in the country concerned. The "Enpa Strategy Funds Libra" was established in Switzerland as a retail fund. The "Enpa Strategy Funds Libra" is licensed for distribution in Switzerland. For other locations, local rules apply.