

Global Investment Grade Credit ESG Fund CHF (Hedged)

INSTITUTIONAL CLASS ACCUMULATION AND INCOME **SHARES**

Fund Description

The Global Investment Grade Credit ESG Fund is an actively managed portfolio that invests primarily in investment grade global corporate instruments, while focusing on environmental, social-, and governance oriented (ESG) principles. The fund is diversified broadly across industries, issuers, and regions on the basis of PIMCO's top-down, bottom-up and internal ESG screening process which includes ESG exclusions, evaluation and engagement

Potential Investor Benefits

The fund seeks to offer diversification benefits and greater income potential relative to government bonds or domestic corporate strategies, while incorporating ESG-related considerations.

Potential Fund Advantage

The fund looks to benefit from the PIMCO investment process, which combines our global top-down views on the macroeconomic environment with independent bottom-up analysis. The PIMCO investment team has the experience and depth to actively manage a broad and diversified opportunity set. The fund will also favor issuers believed to have best-in-class ESG practices and those who are working to enhance them.

Risk and Reward profile Credit and Default Risk: A decline in the financial health of an issuer of a fixed income security can lead to an inability or unwillingness to repay a loan or meet a contractual obligation. This could cause the value of its bonds to fall or become worthless. Funds with high exposures to non-investment grade securities have a higher exposure to this risk. Currency Risk: Changes in exchange rates may cause the value of investments to decrease or increase. Derivatives and Counterparty Risk: The use of certain derivatives could result in the fund having a greater or more volatile exposure to the underlying assets and an increased exposure to counterparty his may expose the fund to larger gains or losses associated with market movements or in relation to a trade counterparty being unable to meet its obligations. Emerging Markets Risk: Emerging markets, and especially frontier markets, generally carry greater political, legal, counterparty and operational risk. Investments in these markets may expose the fund to larger gains or losses. Liquidity Risk: Difficult market conditions could result in certain securities becoming hard to sell at a desired time and price. Interest Rate Risk: Changes in interest rates will usually result in the values of bond and other debt instruments moving in the opposite direction (e.g. a rise in interest rates likely leads to fall in bond prices). Mortgage Related and Other Asset Backed Securities Risks: Mortgage or asset backed securities are subject to similar risks as other fixed incom securities, and may also be subject to prepayment risk and higher levels of credit and liquidity risk. ESG Risk: At PIMCO, we define ESG Integration as the consistent consideration of material ESG factors into our investment research process to enhance our clients' risk-adjusted returns. Material ESG factors may include but are not limited to: climate change risks, social inequality, shifting consumer preferences, regulatory risks, talent management or misconduct at an issuer, among others. We recognize that ESG factors are increasingly essential inputs when evaluating global economies, markets, industries and business models. Material ESG essential inputs when evaluating global economies, markets, industries and business models. Material ESG factors are important considerations when evaluating long-term investment opportunities and risks for all asset classes in both public and private markets. Integrating ESG factors into the evaluation process does not mean that ESG information is the sole or primary consideration for an investment decision; instead, PIMCO's portfolio managers and analyst teams evaluate and weigh a variety of financial and non-financial factors, which can include ESG considerations, to make investment decisions. The relevance of ESG considerations to investment decisions varies across asset classes and strategies. The Fund's ESG investing strategy may select or exclude securities of certain issuers for reasons other than financial performance. Such strategy carries the risk that the Fund's performance will differ from similar funds that do not utilize an ESG investing strategy. For example, the application of this strategy could affect the Fund's exposure to certain sectors or types of investments, which could negatively impact the Fund's performance. There is no guarantee that the factors utilized by the Investment Advisor will reflect the opinions of any particular investor, and the factors utilized by the Investment Advisor may differ from the factors that any particular investor considers relevant in evaluating an issuer's ESG practices. Future ESG development and regulation may impact the Fund's implementation of its investment strategy. In addition, there may be cost implications arising from ESG related due diligence, increased reporting and use of third-party ESG data providers.

Kev Facts

| | Accumulation | Income | | | |
|------------------------|--|--------------|--|--|--|
| Bloomberg Ticker | PIIGCCH | GGCEIHC | | | |
| ISIN | IE00BFZ89C86 | IE00BKTH5K69 | | | |
| Sedol | BFZ89C8 | BKTH5K6 | | | |
| CUSIP | G7S11T531 | G7S11U488 | | | |
| Valoren | 43176259 | 52639090 | | | |
| WKN | A2JSCM | A2PZ9V | | | |
| Inception Date | 28/09/2018 | 28/02/2020 | | | |
| Distribution | - | Quarterly | | | |
| Unified Management Fee | 0.52% p.a. | 0.52% p.a. | | | |
| Fund Type | UCITS | | | | |
| Portfolio Manager | Jelle Brons, Mark Kiesel, Mohit Mittal | | | | |
| Total Net Assets | 2.2 (USD in Billions) | | | | |
| Fund Base Currency | USD | | | | |
| Share Class Currency | CHF | | | | |

For Sustainable Finance Disclosure Regulation (SFDR) Categorization: Article 8

SFDR Categorization sets out how the fund is categorized for the purposes of Regulation (EU) 2019/ 2088 on Sustainability related Disclosures in the Financial Services Sector (SFDR) Article 8 Funds promote, among other characteristics, environmental or social characteristics. Further details are set out in the Prospectus and relevant Fund Supplement Investors should note that, relative to the expectations of the Autorité des Marchés Financiers, this Fund presents disproportionate communication on the consideration of non financial criteria in its

MANAGER

investment policy

PIMCO Global Advisors (Ireland) Limited

INVESTMENT ADVISOR

For questions regarding the PIMCO Funds: Global Investors Series plc, please call +353 1 7769990. Retail investors should contact their Financial intermediary.

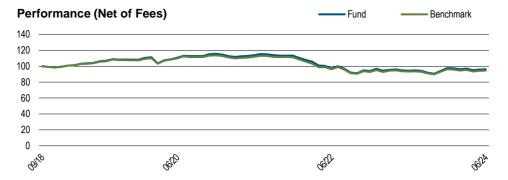
pimco.com

1 of 4 A company of Allianz (1)

GLOBAL INVESTMENT GRADE CREDIT ESG FUND CHF (HEDGED)

PIMCO

Past performance does not predict future results.



Fund Statistics

| Effective Duration (yrs) | 5.97 |
|------------------------------------|------|
| Current Yield (%)⊕ | 3.98 |
| Estimated Yield to Maturity (%)⊕ | 5.62 |
| Annualised Distribution Yield (%)† | 4.01 |
| Average Coupon (%) | 3.76 |
| Effective Maturity (yrs) | 8.83 |

Chart shows performance from the first month-end, rebased to 100, for the oldest share class.

Source: PIMCO

Past performance does not predict future results.

| Performance (Net of Fees) | 1 Mo. | 3 Mos. | 6 Mos. | 1 Yr. | 3 Yrs. | 5 Yrs. | SI |
|---------------------------|-------|--------|--------|-------|--------|--------|-------|
| Institutional, Acc (%) | 0.42 | -0.82 | -1.33 | 2.01 | -5.44 | -1.96 | -0.65 |
| Institutional, Inc (%) | 0.49 | -0.77 | -1.25 | 2.13 | -5.41 | _ | -3.27 |
| Benchmark (%) | 0.38 | -0.89 | -1.80 | 1.25 | -5.47 | -2.19 | _ |

Past Performance is not a guarantee or reliable indicator of future results and no guarantee is being made that similar returns will be achieved in the future.

Past performance does not predict future results.

| Performance (Net of Fees) | Jun'2019-Jun'2020 | Jun'2020-Jun'2021 | Jun'2021-Jun'2022 | Jun'2022-Jun'2023 | Jun'2023-Jun'2024 |
|---------------------------|-------------------|-------------------|-------------------|-------------------|-------------------|
| Institutional, Acc (%) | 4.14 | 2.89 | -14.84 | -2.68 | 2.01 |
| Institutional, Inc (%) | 0.00 | 2.97 | -14.88 | -2.65 | 2.13 |
| Benchmark (%) | 4.10 | 1.80 | -14.12 | -2.86 | 1.25 |

The following information is additional to, and should be read only in conjunction with, the calendar year performance data presented below

Past performance does not predict future results.

| . act person accessor productions | | | | | | |
|-----------------------------------|------|------|-------|--------|------|-------|
| Calendar Year (Net of Fees) | 2019 | 2020 | 2021 | 2022 | 2023 | YTD |
| Institutional, Acc (%) | 9.27 | 6.73 | -2.07 | -17.03 | 3.83 | -1.33 |
| Institutional, Inc (%) | - | - | -2.05 | -17.05 | 3.85 | -1.25 |
| Benchmark (%) | 8.11 | 5.94 | -2.10 | -16.79 | 3.87 | -1.80 |

Current MIFID legislation prevents us from reporting performance data for funds with less than a 12 month track record.

The benchmark is the Bloomberg Global Aggregate Credit Index (CHF Hedged)

All periods longer than one year are annualised. SI is the performance since inception.

ABOUT THE BENCHMARK

The fund is considered to be actively managed in reference to the below benchmark as further outlined in the prospectus and key investor information document / key information document.

Bloomberg Global Aggregate Credit Index (CHF Hedged) is an unmanaged Index that provides a broad-based measure of the global investment-grade fixed income markets. The three major components of this index are the U.S. Aggregate, the Pan-European Aggregate, and the Asian-Pacific Aggregate Indices. This index excludes Government and Securitized Securities. The index also includes Eurodollar and Euro-Yen corporate bonds, Canadian securities, and USD investment grade 144A securities. It is not possible to invest directly in an unmanaged index.

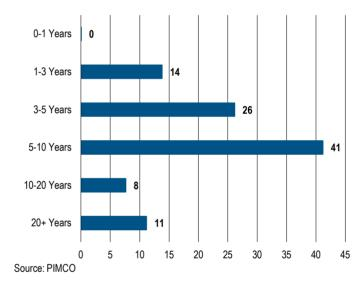
Unless otherwise stated in the prospectus or in the relevant key investor information document/ key information document, the Fund is not managed against a particular benchmark or index, and any reference to a particular benchmark or index in this factsheet is made solely for risk or performance comparison purposes.

Top 10 Corporate Holdings*

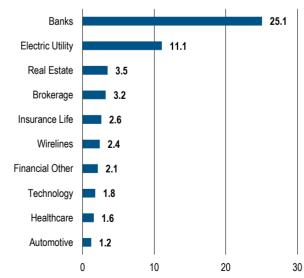
| MORGAN STANLEY SR UNSEC | 0.5 |
|------------------------------------|-----|
| ARKEA HOME LOANS COV SEC | 0.5 |
| WEIR GROUP PLC (THE) SR UNSEC 144A | 0.5 |
| UBS GROUP AG SR UNSEC 144A SOFR | 0.4 |
| MIZUHO FINANCIAL GROUP SR UNSEC | 0.4 |
| TORONTO-DOMINION BANK SR UNSEC | 0.4 |
| MORGAN STANLEY SR UNSEC SOFR | 0.4 |
| WISCONSIN POWER & LIGHT SR UNSEC | 0.4 |
| HANA BANK SEC COV | 0.4 |
| MIZUHO FINANCIAL GROUP SR UNSEC | 0.4 |

^{*}Top 10 corporate holdings as of 31/03/2024, excluding derivatives. Source: PIMCO

Maturity (%MV)

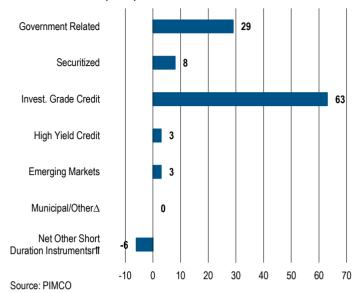


Top 10 Industries (%MV)

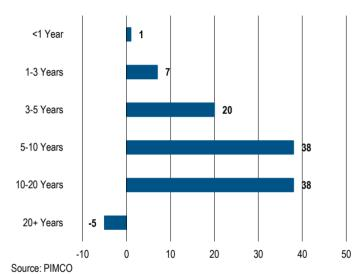


Source: PIMCO

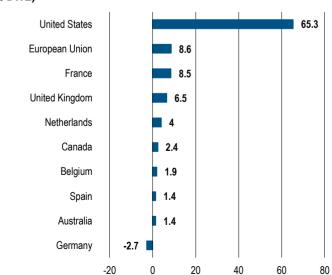
Sector Allocation (%MV)



Duration (%DWE)



Top 10 Countries by Contribution to Total Duration (% DWE)



Countries are categorized by currency of settlement. EMU-member countries reflect the country of exposure for EUR-denominated securities. Europe represents European Union instruments that cannot be separated by specific country.

Source: PIMCO

PIMCO pimco.com

Except for performance, statistics and breakdowns shown are for the fund and are not specific to the share class. PIMCO calculates a Fund's Estimated Yield to Maturity by averaging the yield to maturity for each security held in the Fund on a market weighted basis. PIMCO sources each security's yield to maturity from PIMCO's Portfolio Analytics database. PIMCO sources the security's yield to maturity from PIMCO's Portfolio Analytics database. PIMCO sources the security's yield to maturity from Bloomberg. When not available in either database, PIMCO matrix based on prior data. The source data used in such circumstances is a static metric and PIMCO makes no representation as to the accuracy of the data for the purposes of calculating the Estimated Yield to Maturity. The Estimated Yield to Maturity is provided for illustrative purposes only and should not be interpreted as a guarantee or prediction of future performance of the Fund or the likely returns of any investment. Annualised Distribution Yield is as of last quarter ending 30/06/2024. Where permitted by the investment guidelines stated in the portfolios offering documents, "other" may include exposure to, convertibles, preferred, common stock, equity-related securities, and Yankee bonds. "Net Other Short Duration Instruments includes securities and other instruments (except instruments tied to emerging markets by country of risk) with an effective duration less than one year and rated investment grade or higher or, if unrated, determined by PIMCO to be of comparable quality, commingled liquidity funds, uninvested cash, interest receivables, net unsettled trades, broker money, short duration derivatives and derivatives offsets. With respect to certain categories of short duration securities, the Adviser reserves the discretion to require a minimum credit rating higher than investment grade for inclusion in this category. Derivatives Offsets includes offsets associated with investments in futures, swaps and other derivatives. Such offsets may be taken at the

Marketing Communication: This is a marketing communication. This is not a contractually binding document and its issuance is not mandated under any law or regulation of the European Union or the United Kingdom. This marketing communication does not include sufficient detail to enable the recipient to make an informed investment decision. Please refer to the Prospectus of the UCITS and to the KIID/KID before making any final investment decisions.

For professional use only: Per the information available to us you fulfill the requirements to be classified as professional clients as defined in the MiFiD II Directive 2014/65/EU Annex II Handbook. Please inform us if otherwise. The services and products described in this communication are only available to professional clients as defined in the MiFiD II Directive 2014/65/EU Annex II Handbook and its implementation of local rules and as defined in the Financial Conduct Authority's Handbook. This communication is not a public offer and individual investors should not rely on this document. Opinion and estimates offered constitute our judgment and are subject to change without notice, as are statements of financial market trends, which are based on current market conditions. We believe the information provided here is reliable, but do not warrant its accuracy or completeness.

For qualified investor use only: Per the information available to us you fulfill the requirements to be classified as professional clients as defined by the Swiss Collective Investment Schemes Act of 23 June 2006 ("CISA"). The information provided herein does not constitute an offer of the product incorporated in Ireland, in Switzerland pursuant to the Swiss Federal Law on Financial Services ("FinSA") and its implementing ordinance. This is solely an advertisement pursuant to FinSA and its implementing ordinance for the product. Swiss representative and paying agent: BNP PARIBAS, Paris, Zurich branch, Selnaustrasse 16, 8002 Zurich, Switzerland. The prospectus, articles of association, Key Information Document(s) and annual and semi-annual financial reports of the product may be obtained free of charge from the Swiss representative.

Additional Information/Documentation: A Prospectus is available for PIMCO Funds and UCITS Key Investor Information Documents (KIIDs) (for UK investors) and Packaged retail and insurance-based investment products (PRIIPS) key information document (KIDs) are available for each share class of each the sub-funds of the Company. The Company's Prospectus can be obtained from www.fundinfo.com and is available in English, French, German, Italian, Portuguese and Spanish. The KIIDs and KIDs can be obtained from www.fundinfo.com and are available in one of the official languages of each of the EU Member States into which each sub-fund has been notified for marketing under the Directive 2009/65/EC (the UCITS Directive). In addition, a summary of investor rights is available from www.pimco.com. The summary is available in English. The sub-funds of the Company are currently notified for marketing into a number of EU Member States under the UCITS Directive. PIMCO Global Advisors (Ireland) Limited can terminate such notifications for any share class and/or sub-fund of the Company at any time using the process contained in Article 93a of the UCITS Directive.

PERFORMANCE AND FEES

PERFORMANCE AND FEES
Past performance is not a guarantee or a reliable indicator of future results. The "gross of fees" performance figures, if included, are presented before management fees and custodial fees, but do reflect commissions, other expenses and reinvestment of earnings. The "net of fees" performance figures reflect the deduction of ongoing charges. All periods longer than one year are annualized. Investments made by a Fund and the results achieved by a Fund are not expected to be the same as those made by any other PIMCO-advised Fund, including those with a similar name, investment objective or policies. A new or smaller Fund's performance may not represent how the Fund is expected to or may perform in the long-term. New Funds have limited operating histories for investors to evaluate and new and smaller Funds may not attract sufficient assets to achieve investment and trading efficiencies. A Fund may be forced to sell a comparatively large portion of its portfolio in cash due to significant share purchases for cash, in each case when the Fund otherwise would not seek to do so, which may adversely affect performance. Investments made by a Fund and the results achieved by a Fund are not expected to be the same as those made by any other PIMCO-advised Fund, including those with a similar name, investment objective or policies. A new or smaller Fund's performance may not represent how the Fund is expected to or may perform in the long-term. New Funds have limited operating histories for investors to evaluate and new and smaller Funds may not attract sufficient assets to achieve investment and trading efficiencies. A Fund may be forced to sell a comparatively large portion of its portfolio to meet significant share purchases for cash, in each case when the Fund otherwise would not seek to do so, which may adversely affect performance.

Outlook: Statements concerning financial market trends or portfolio strategies are based on current market conditions, which will fluctuate. There is no guarantee that these investment strategies will work under all market conditions or are appropriate for all investors and each investor should evaluate their ability to invest for the long term, especially during periods of downturn in the market. Outlook and strategies are subject to change without notice.

PIMCO GIS Funds: Global Investors Series plc is an open-ended investment company with variable capital and with segregated liability between Funds incorporated on 10 December, 1997 and is authorised in Ireland by the Central Bank as an undertaking for collective investment in transferable securities pursuant to the European Communities (Undertakings for Collective Investment in Transferable Securities) Regulations, 2011 (S.I. No. 352 of 2011) as amended. The information is not for use within any country or with respect to any person(s) where such use could constitute a violation of the applicable law. The information contained in this communication is intended to supplement information contained in the prospectus for this Fund and must be read in conjunction therewith. Investors should consider the investment objectives, risks, charges and expenses of these Funds carefully before investing. This and other information is contained in the Fund's prospectus. Please read the prospectus carefully before you invest or send money. Past performance is not a guarantee or a reliable indicator of future results and no guarantee is being made that similar returns will be achieved in the future. Returns are net of fees and other expenses and include reinvestment of dividends. The performance data represents past performance and investment return and principal value will fluctuate so that the PIMCO GIS Funds shares, when redeemed, may be worth more or less than the original cost. Potential differences in performance figures are due to rounding. The Fund may invest in non-U.S. or non-Eurozone securities which involves potentially higher risks including non-U.S. or non-Eurozone securities which involves potentially higher risks including non-U.S. or non-Eurozone securities which involves potentially higher risks including non-U.S. or non-Eurozone securities which involves potentially higher risks including non-U.S. or non-Eurozone securities which involves potentially higher risks including non-U.S. or non-Eurozone securities

PIMCO Europe Ltd (Company No. 2604517, 11 Baker Street, London W1U 3AH, United Kingdom) is authorised and regulated by the Financial Conduct Authority (FCA) (12 Endeavour Square, London E20 1JN) in the UK. The services provided by PIMCO Europe Ltd are not available to retail investors, who should not rely on this communication but contact their financial adviser. Since PIMCO Europe Ltd Services and products are provided exclusively to professional clients, the appropriateness of such is always affirmed. PIMCO Europe GmbH (Company No. 192083, Seidlstr. 24-24a, 80335 Munich, Germany), PIMCO Europe GmbH Hislain Branch (Company No. 10005170963, Via Turati nn. 25/27 (angolo via Cavalieri n. 4) 20121 Milano, Italy), PIMCO Europe GmbH rish rench (Company No. 904662, 578 Harcourt Street Dublin D02 F721, Ireland), PIMCO Europe GmbH Rish Branch (Company No. 904662, 578 Harcourt Street Dublin D02 F721, Ireland), PIMCO Europe GmbH Tish Branch (Company No. 904662, 578 Harcourt Street Dublin D02 F721, Ireland), PIMCO Europe GmbH Tish Branch (Company No. 904662, 578 Harcourt Street Dublin D02 F721, Ireland), PIMCO Europe GmbH Tish Branch (Company No. 904662, 578 Harcourt Street Dublin D02 F721, Ireland), PIMCO Europe GmbH Tish Branch (Company No. 904662, 578 Harcourt Street Dublin D02 F721, Ireland), PIMCO Europe GmbH Tish Branch (Company No. 904662, 578 Harcourt Street Dublin D02 F721, Ireland), PIMCO Europe GmbH Tish Branch (Company No. 904662, 578 Harcourt Street Dublin D02 F721, Ireland), PIMCO Europe GmbH Tish Branch (N. Ir. W2765338E, Pasee de la Castellana 43, Officina 05-111, 28046 Madrid, Spain) and PIMCO Europe GmbH Tish Branch (Company No. 90462, 578 Harcourt Street Dublin D02 F721, Ireland), PIMCO Europe GmbH Tish Branch (Valle), PIMCO Europe Gmb