

Income

PIMCO Capital Securities Fund

INSTITUTIONAL CLASS ACCUMULATION AND INCOME SHARES

Fund Description

The PIMCO GIS Capital Securities Fund is an actively managed global portfolio that invests primarily in subordinated debt instruments issued by banks, insurance companies, and other specialty finance companies. Most investments will be concentrated in Tier1, Tier 2, and contingent convertible ("CoCo") Bonds though the fund maintains flexibility to invest across the capital structure.

Potential Investor Benefits

This fund offer investors diversified exposure to higher yielding capital securities which may provide attractive returns relative to bank equities or traditional high yield bonds. PIMCO's fundamental research, which combines macroeconomic analysis with bottom-up security selection process, seeks to identify the strongest conviction financial issues without being tied to a capital securities benchmark.Potential benefits of this include:

- Potential for high income and yield
- Diversification across issuers and regions
- Flexibility to allocate across the capital structure based on relative value

Potential Fund Advantage

This fund is an efficient way to gain exposure to an actively managed and diversified portfolio of higher-yielding capital securities from financial issuers. PIMCO dedicates proprietary credit research and specialist traders to this sector of the market, allowing for potentially advantageous issuer and security selection.

Risk and Reward profile

Credit and Default Risk: A decline in the financial health of an issuer of a fixed income security can lead to an inability or unwillingness to repay a loan or meet a contractual obligation. This could cause the value of its bonds to fall or become worthless. Funds with high exposures to non-investment grade securities have a higher exposure to this risk. Currency Risk: Changes in exchange rates may cause the value of investments to decrease or increase. Derivatives and Counterparty Risk: The use of certain derivatives could result in the fund having a greater or more volatile exposure to the underlying assets and an increased exposure to counterparty risk. This may expose the fund to larger gains or losses associated with market movements or in relation to a trade counterparty being unable to meet its obligations. Liquidity Risk: Difficult market conditions could result in certain securities becoming hard to sell at a desired time and price. Interest Rate Risk: Changes in interest rates will usually result in the values of bond and other debt instruments moving in the opposite direction (e.g. a rise in interest rates likely leads to fall in bond prices).

Key Facts

	Accumulation	IIICOIIIE				
Bloomberg Ticker	PIMCINA	PIMCIIU				
ISIN	IE00B6VH4D24	IE00BLZH2R37				
Sedol	B6VH4D2	BLZH2R3				
CUSIP	G7112M633	G7112J465				
Valoren	21366058	24344632				
WKN	A1XDCY	A112DC				
Inception Date	31/07/2013	23/09/2014				
Distribution	-	Quarterly				
Unified Management Fee	0.79% p.a.	0,79% p.a.				
Fund Type	UCITS					
Portfolio Manager	Philippe Bodereau, Matthieu Loriferne, Michael Bogecho, Eusta Qin					
Total Net Assets	4.8 (USD in Billions)					
Fund Base Currency	USD					
Share Class Currency	USD					

Accumulation

For Sustainable Finance Disclosure Regulation (SFDR) Categorization: Article 8

SFDR Categorization sets out how the fund is categorized for the purposes of Regulation (EU) 2019/2088 on Sustainability related Disclosures in the Financial Services Sector (SFDR) Article 8 Funds promote, among other characteristics, environmental or social characteristics. Further details are set out in the Prospectus and relevant Fund Supplement Investors should note that, relative to the expectations of the Autorité des Marchés Financiers.

expectations of the Autorité des Marchés Financiers, this Fund presents disproportionate communication on the consideration of non financial criteria in its investment policy

MANAGER

PIMCO Global Advisors (Ireland) Limited

INVESTMENT ADVISOR

PIMCO Europe Ltd

For questions regarding the PIMCO Funds: Global Investors Series plc, please call +353 1 7769990. Retail investors should contact their Financial intermediary.

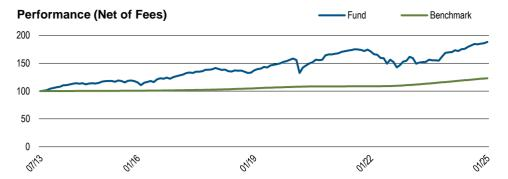
pimco.com

A company of **Allianz (II)** 1 of 4

PIMCO CAPITAL SECURITIES FUND

PIMCO

Past performance does not predict future results.



Fund Statistics

Effective Duration (yrs)	3.98
Current Yield (%)⊕	5.69
Estimated Yield to Maturity (%)⊕	7.65
Annualised Distribution Yield (%)†	5.54
Average Coupon (%)	5.64
Effective Maturity (vrs)	5.15

Chart shows performance from the first month-end, rebased to 100, for the oldest share class.

Source: PIMCO

Past performance does not predict future results.

Performance (Net of Fees)	1 Mo.	3 Mos.	6 Mos.	1 Yr.	3 Yrs.	5 Yrs.	10 Yrs.	SI
Institutional, Acc (%)	1.27	2.40	4.97	10.92	3.26	3.53	5.09	5.66
Institutional, Inc (%)	1.31	2.42	5.01	10.94	3.27	3.53	5.08	5.01
Benchmark (%)	0.37	1.16	2.49	5.28	4.23	2.72	2.06	_

Past Performance is not a guarantee or reliable indicator of future results and no guarantee is being made that similar returns will be achieved in the future.

Past performance does not predict future results.

Performance (Net of Fees)	Jan'2020-Jan'2021	Jan'2021-Jan'2022	Jan'2022-Jan'2023	Jan'2023-Jan'2024	Jan'2024-Jan'2025
Institutional, Acc (%)	4.73	3.14	-5.58	5.13	10.92
Institutional, Inc (%)	4.68	3.14	-5.58	5.14	10.94
Benchmark (%)	0.84	0.18	2.13	5.29	5.28

The following information is additional to, and should be read only in conjunction with, the calendar year performance data presented below

Past performance does not predict future results.

Calendar Year (Net of Fees)	2015	2016	2017	2018	2019	2020	2021	2022	2023	2024	YTD
Institutional, Acc (%)	3.89	6.16	11.22	-4.42	17.38	6.32	5.09	-11.53	9.10	10.45	1.27
Institutional, Inc (%)	3.85	6.19	11.23	-4.44	17.40	6.28	5.12	-11.56	9.08	10.47	1.31
Benchmark (%)	0.29	0.68	1.20	2.20	2.49	0.98	0.18	1.78	5.20	5.38	0.37

Current MIFID legislation prevents us from reporting performance data for funds with less than a 12 month track record.

The benchmark is the ICEBofA SOFR Overnight Rate Index

All periods longer than one year are annualised. SI is the performance since inception.

ABOUT THE BENCHMARK

The fund is considered to be actively managed in reference to the below benchmark as further outlined in the prospectus and key investor information document / key information document.

ICE BofA SOFR Overnight Rate Index tracks the performance of a synthetic asset paying SOFR to a stated maturity. The index is based on the assumed purchase at par of a synthetic instrument having exactly its stated maturity and with a coupon equal to that days fixing rate. That issue is assumed to be sold the following business day (priced at a yield equal to the current day fixing rate) and rolled into a new instrument. SOFR (Secured Overnight Funding Rate) is an overnight rate (published in arrears) and was chosen by the Alternative Reference Rates Committee ("ARRC") as the successor to the USD LIBOR (London Interbank Offered Rate). SOFR is secured (collateralized by Treasuries), calculated by the Federal Reserve Bank of New York, and transactions based. It is not possible to invest directly in an unmanaged index.

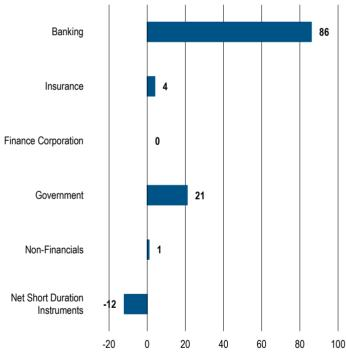
Unless otherwise stated in the prospectus or in the relevant key investor information document/ key information document, the Fund is not managed against a particular benchmark or index, and any reference to a particular benchmark or index in this factsheet is made solely for risk or performance comparison purposes.[‡]

Top 10 Corporate Holdings*

CREDIT AGRICOLE SA JR SUB COCO	2.5
ING GROEP NV JR SUB SOFR	2.2
HSBC BANK FUNDING STER EMTN SONIA PRFSTY	1.8
LLOYDS BANKING GROUP PLC JR SUB	1.7
NATWEST GROUP PLC COCO JRSUB	1.6
BANCO SANTANDER SA JR SUB COCO RVC	1.5
LLOYDS BANKING GROUP PLC JR SUB	1.5
CREDIT AGRICOLE SA JR SUB	1.4
INTESA SANPAOLO SPA JR SUB RVC	1.4
COOPERATIEVE RABOBANK UA JR SUB COCO RVC	1.4

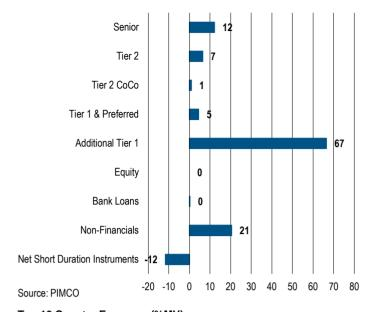
*Top 10 corporate holdings as of 30/09/2024, excluding derivatives. Source: PIMCO

Sector Allocation (%MV)

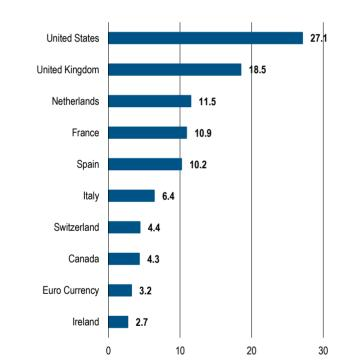


Source: PIMCO

Capital Structure Positioning (%MV)



Top 10 Country Exposure (%MV)



The country exposures exclude cash and cash equivalents Source: PIMCO

pimco.com

PIMCO

⊕PIMCO calculates a Fund's Estimated Yield to Maturity by averaging the yield to maturity of each security held in the Fund on a market weighted basis. PIMCO sources each security's yield to maturity from PIMCO's Portfolio Analytics database. When not available in PIMCO's Portfolio Analytics database, PIMCO sources the security's yield to maturity from Bloomberg. When not available in either database, PIMCO will assign a yield to maturity for that security from a PIMCO matrix based on prior data. The source data used in such circumstances is a static metric and PIMCO makes no representation as to the accuracy of the data for the purposes of calculating the Estimated Yield to Maturity. The Estimated Yield to Maturity is provided for illustrative purposes only and should not be relied upon as a primary basis for an investment decision and should not be interpreted as a guarantee or prediction of future performance of the Fund or the likely returns of any investment. Annualised Distribution Yield is as of last quarter ending 31/12/2024. Negative allocations may result from derivative positions and unsettled trades and does not imply the fund is short cash, is levered, or that the derivatives are not fully cash backed. Duration is the sensitivity of a fixed income security to a change in interest rates. The longer the duration of a fixed income security, the higher its sensitivity to interest rates. Duration Weighted Exposure (DWE%) is the percentage weight of each sector's contribution to the overall duration of the fund. Morningstar ratings are shown for funds with 4 or 5 star ratings only. Other share classes ratings are strong are responsible for any damages or losses arising from any use of this information. Past performance is no guarantee of future results.

This fund may invest in contingent convertible securities ('Cocos'). CoCos have unique risks, for example, due to equity conversion or principal write-down features which are tailored to the issuing entity and its regulatory requirements, which means the market value of CoCos may fluctuate and be unpredictable. Additional risk factors associated with CoCos are set out in the fund's prospectus.

Marketing Communication: This is a marketing communication. This is not a contractually binding document and its issuance is not mandated under any law or regulation of the European Union or the United Kingdom. This marketing communication does not include sufficient detail to enable the recipient to make an informed investment decision. Please refer to the Prospectus of the UCITS and to the KIID/KID before making any final investment decisions.

For professional use only: Per the information available to us you fulfill the requirements to be classified as professional clients as defined in the MiFiD II Directive 2014/65/EU Annex II Handbook. Please inform us if otherwise. The services and products described in this communication are only available to professional clients as defined in the MiFiD II Directive 2014/65/EU Annex II Handbook and its implementation of local rules and as defined in the Financial Conduct Authority's Handbook. This communication is not a public offer and individual investors should not rely on this document. Opinion and estimates offered constitute our judgment and are subject to change without notice, as are statements of financial market trends, which are based on current market conditions. We believe the information provided here is reliable, but do not warrant its accuracy or completeness.

For qualified investor use only: Per the information available to us you fulfill the requirements to be classified as professional clients as defined by the Swiss Collective Investment Schemes Act of 23 June 2006 ("CISA"). The information provided herein does not constitute an offer of the product incorporated in Ireland, in Switzerland pursuant to the Swiss Federal Law on Financial Services ("FinSA") and its implementing ordinance. This is solely an advertisement pursuant to FinSA and its implementing ordinance for the product. Swiss representative and paying agent: BNP PARIBAS, Paris, Zurich branch, Selnaustrasse 16, 8002 Zurich, Switzerland. The prospectus, articles of association, Key Information Document(s) and annual and semi-annual financial reports of the product may be obtained free of charge from the Swiss representative.

Additional Information/Documentation: A Prospectus is available for PIMCO Funds and UCITS Key Investor Information Documents (KIIDs) (for UK investors) and Packaged retail and insurance-based investment products (PRIIPS) key information document (KIDs) are available for each share class of each the sub-funds of the Company. The Company's Prospectus can be obtained from www.fundinfo.com and is available in English, French, German, Italian, Portuguese and Spanish. The KIIDs and KIDs can be obtained from www.fundinfo.com and are available in one of the official languages of each of the EU Member States into which each sub-fund has been notified for marketing under the Directive 2009/65/EC (the UCITS Directive). In addition, a summary of investor rights is available from www.pimco.com. The summary is available in English. The sub-funds of the Company are currently notified for marketing into a number of EU Member States under the UCITS Directive. PIMCO Global Advisors (Ireland) Limited can terminate such notifications for any share class and/or sub-fund of the Company at any time using the process contained in Article 93a of the UCITS Directive.

PERFORMANCE AND FEES

PERFORMANCE AND FEES
Past performance is not a guarantee or a reliable indicator of future results. The "gross of fees" performance figures, if included, are presented before management fees and custodial fees, but do reflect commissions, other expenses and reinvestment of earnings. The "net of fees" performance figures reflect the deduction of ongoing charges. All periods longer than one year are annualized. Investments made by a Fund and the results achieved by a Fund are not expected to be the same as those made by any other PIMCO-advised Fund, including those with a similar name, investment objective or policies. A new or smaller Fund's performance may not represent how the Fund is expected to or may perform in the long-term. New Funds have limited operating histories for investors to evaluate and new and smaller Funds may not attract sufficient assets to achieve investment and trading efficiencies. A Fund may be forced to sell a comparatively large portion of its portfolio in cash due to significant share purchases for cash, in each case when the Fund otherwise would not seek to do so, which may adversely affect performance. Investments made by a Fund and the results achieved by a Fund are not expected to be the same as those made by any other PIMCO-advised Fund, including those with a similar name, investment objective or policies. A new or smaller Fund's performance may not represent how the Fund is expected to or may perform in the long-term. New Funds have limited operating histories for investors to evaluate and new and smaller Funds may not attract sufficient assets to achieve investment and trading efficiencies. A Fund may be forced to sell a comparatively large portion of its portfolio to meet significant share purchases for cash, in each case when the Fund otherwise would not seek to do so, which may adversely affect performance.

Outlook: Statements concerning financial market trends or portfolio strategies are based on current market conditions, which will fluctuate. There is no guarantee that these investment strategies will work under all market conditions or are appropriate for all investors and each investor should evaluate their ability to invest for the long term, especially during periods of downturn in the market. Outlook and strategies are subject to change without notice.

PIMCO GIS Funds: Global Investors Series plc is an open-ended investment company with variable capital and with segregated liability between Funds incorporated on 10 December, 1997 and is authorised in Ireland by the Central Bank as an undertaking for collective investment in transferable securities pursuant to the European Communities (Undertakings for Collective Investment in Transferable Securities) Regulations, 2011 (S.I. No. 352 of 2011) as amended. The information is not for use within any country or with respect to any person(s) where such use could constitute a violation of the applicable law. The information contained in this communication is intended to supplement information contained in the prospectus for this Fund and must be read in conjunction therewith. Investors should consider the investment objectives, risks, charges and expenses of these Funds carefully before investing. This and other information is contained in the Fund's prospectus. Please read the prospectus carefully before you invest or send money. Past performance is not a guarantee or a reliable indicator of future results and no guarantee is being made that similar returns will be achieved in the future. Returns are net of fees and other expenses and include reinvestment of dividends. The performance data represents past performance and investment return and principal value will fluctuate so that the PIMCO GIS Funds shares, when redeemed, may be worth more or less than the original cost. Potential differences in performance figures are due to rounding. The Fund may invest in non-U.S. or non-Eurozone securities which involves potentially higher risks including non-U.S. or non-Eurozone securities which involves potentially higher risks including non-U.S. or non-Eurozone securities which involves potentially higher risks including non-U.S. or non-Eurozone securities which involves potentially higher risks including non-U.S. or non-Eurozone securities which involves potentially higher risks including non-U.S. or non-Eurozone securities

PIMCO Europe Ltd (Company No. 2604517, 11 Baker Street, London W1U 3AH, United Kingdom) is authorised and regulated by the Financial Conduct Authority (FCA) (12 Endeavour Square, London E20 JN) in the UK. The services provided by PIMCO Europe Ltd are not available to retail investors, who should not rely on this communication but contact their financial adviser. Since PIMCO Europe Ltd services and products are provided exclusively to professional clients, the appropriateness of such is always affirmed. PIMCO Europe GmbH (Company No. 192083, Seidlstr. 24-24a, 80335 Munich, Germany), PIMCO Europe GmbH Italian Branch (Company No. 10005170963, Via Turati nn. 25/27 (angolo via Cavalieri n. 4) 20121 Milano, Italy), PIMCO Europe GmbH Inshi Branch (Company No. 10005170963, Via Turati nn. 25/27 (angolo via Cavalieri n. 4) 20121 Milano, Italy), PIMCO Europe GmbH W Branch (Company No. 10005170963, Via Turati nn. 25/27 (angolo via Cavalieri n. 4) 20121 Milano, Italy), PIMCO Europe GmbH W Branch (Company No. 10005170963, Via Turati nn. 25/27 (angolo via Cavalieri n. 4) 20121 Milano, Italy), PIMCO Europe GmbH W Branch (Company No. 10005170963, Via Turati nn. 25/27 (angolo via Cavalieri n. 4) 20121 Milano, Italy, PIMCO Europe GmbH W Branch (Company No. 1000517096), PIMCO Europe GmbH Spanish Branch (No. 1000517096), PIMCO Europe GmbH Spanish Branch (No. 1000517096), PIMCO Europe GmbH Spanish Branch (No. 1000517096), PIMCO Europe GmbH Spanish Pimch V Branch (No. 1000517096), PIMCO Europe GmbH Spanish Pimch V Branch (No. 1000517096), PIMCO Europe GmbH Spanish Pimch V Branch (No. 1000517096), PIMCO Europe GmbH Spa