# Inflation Multi-Asset Fund

### INSTITUTIONAL CLASS ACCUMULATION SHARES

### **Fund Description**

The Inflation Multi-Asset Fund is a comprehensive real return asset allocation solution designed to hedge global inflation risks while targeting enhanced after inflation return. It invests actively in global inflation-linked bonds, commodities, emerging market (EM) currencies, real estate and gold. In addition, tail risk hedging strategies are used to limit the impact of periodic market stresses that may affect inflation-related assets.

- Potential Investor Benefits The potential benefits of the Inflation Multi-Asset Fund include: \* Strategic allocation to a comprehensive set of real assets, enhanced by active management of these assets.
- Portfolio diversification relative to a traditional portfolio comprising stocks and bonds \* Robust risk diversification and management, including strategies to explicitly hedge against systemic market risks

### **Potential Fund Advantage**

The fund combines top-down macroeconomic views from PIMCO's Global Investment Committee and Asset Allocation Committee with bottom-up relative value ideas from the specialist Real Return team

**Risk and Reward profile Credit and Default Risk**: A decline in the financial health of an issuer of a fixed income security can lead to an inability or unwillingness to repay a loan or meet a contractual obligation. This could cause the value of its bonds to fall or become worthless. Funds with high exposures to non-investment grade securities have a higher exposure to this risk. Commodities Risk: The value of commodity related investments may fluctuate substantially due to changes in supply and demand and/or due to political, economic or financial events Currency Risk: Changes in exchange rates may cause the value of investments to decrease or increase. Equity Risk: The value of equity or equity related securities may be affected by stock market movements. Drivers of price fluctuations include general economic and political factors as well as industry or company specific factors. Derivatives and Counterparty Risk: The use of certain derivatives could result in the fund having a greater or more volatile exposure to the underlying assets and an increased exposure to counterparty risk. This may expose the fund to larger gains or losses associated with market movements or in relation to a trade counterparty being the fund to larger gains or losses associated with market movements or in relation to a trade counterparty being unable to meet its obligations. Emerging Markets Risk: Emerging markets, and especially frontier markets, generally carry greater political, legal, counterparty and operational risk. Investments in these markets may expose the fund to larger gains or losses. Liquidity Risk: Difficult market conditions could result in certain securities becoming hard to sell at a desired time and price. Interest Rate Risk: Changes in interest rates will usually result in the values of bond and other debt instruments moving in the opposite direction (e.g. a rise in interest rates likely leads to fall in bond prices). Mortgage Related and Other Asset Backed Securities Risks: Mortgage or asset backed securities are subject to similar risks as other fixed income securities, and may also be subject to prepayment risk and higher levels of credit and liquidity risk. MLP Tax Risk: The fund may be required to file tax returns and nay income taxes which may have the effect of reducing the fund's return. While to file tax returns and pay income taxes which may have the effect of reducing the fund's return. While investments in MLPs may subject the fund to U.S. taxation and return filing obligations, it is not expected that investments in derivative instruments such as total return swaps on MLPs will result in these same tax consequences, although there can be no guarantee.

### ΡΙΜΟΟ **Marketing Communication**

Accumulation

### **Key Facts**

	Accumulation
Bloomberg Ticker	PIMISIA
ISIN	IE00B973QR36
Sedol	B973QR3
CUSIP	G7098D649
Valoren	20357252
WKN	A1KBBN
Inception Date	14/02/2013
Distribution	-
Unified Management Fee	0.79% p.a.
Fund Type	UCITS
Portfolio Manager	Greg Sharenow, Lorenzo Pagani, Daniel He, Emmanuel S. Sharef
Total Net Assets	202.8 (USD in Millions)
Fund Base Currency	USD
Share Class Currency	USD

ESG Category Article 6 Funds: Article 6 funds do not have sustainable investment as its objective, nor do they promote environmental and/or social characteristics. While such funds integrate sustainability risks into its investment policy (as further outlined in the Prospectus) and this integration process forms part of the investment level due diligence of the fund, ESG information is not the sole or primary consideration for any investment decision with respect to the fund. ESG capabilities information provided are for informational purposes only. As the Fund is actively managed and does not promote environmental or social characteristics, the climate related holdings are not static and may vary considerably overtime.

### MANAGER

PIMCO Global Advisors (Ireland) Limited

### **INVESTMENT ADVISOR** PIMCO LLC

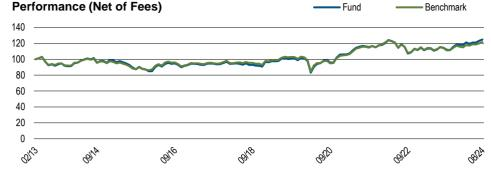
For questions regarding the PIMCO Funds: Global Investors Series plc, please call +353 1 7769990. Retail investors should contact their Financial intermediary.

pimco.com

### INFLATION MULTI-ASSET FUND

## ΡΙΜΟΟ

Past performance does not predict future results.



 Fund Statistics

 Effective Duration (yrs)
 3.99

 Current Yield (%)⊕
 0.96

 Estimated Yield to Maturity (%)⊕
 4.89

 Average Coupon (%)
 1.10

Chart shows performance from the first month-end, rebased to 100, for the oldest share class. Source: PIMCO

### Past performance does not predict future results.

Performance (Net of Fees)	1 Mo.	3 Mos.	6 Mos.	1 Yr.	3 Yrs.	5 Yrs.	10 Yrs.	SI
Institutional, Acc (%)	2.17	5.39	5.13	13.89	3.36	4.83	2.91	2.08
Benchmark (%)	2.61	5.27	6.02	12.27	2.92	3.96	2.72	_

Past Performance is not a guarantee or reliable indicator of future results and no guarantee is being made that similar returns will be achieved in the future.

Past performance does not predict future results.									
Performance (Net of Fees)	Sep'2019-Sep'2020	Sep'2020-Sep'2021	Sep'2021-Sep'2022	Sep'2022-Sep'2023	Sep'2023-Sep'2024				
Institutional, Acc (%)	-4.88	20.52	-7.21	4.49	13.89				
Benchmark (%)	-7.72	20.70	-7.32	3.57	12.27				

The following information is additional to, and should be read only in conjunction with, the calendar year performance data presented below

Past performance does not predict future results.											
Calendar Year (Net of Fees)	2014	2015	2016	2017	2018	2019	2020	2021	2022	2023	YTD
Institutional, Acc (%)	4.84	-8.71	4.94	4.05	-4.63	11.92	4.04	11.18	-5.12	6.02	7.71
Benchmark (%)	3.40	-8.51	6.11	4.43	-3.66	11.12	1.14	12.32	-5.31	4.63	6.79

The benchmark is the Inception to 3/31/17 45% GlbI Adv ILB Index, 30% FTSE NAREIT GlbI Real Estate Dev REITS Only Index, 15% BBG Com TR Index, 10% BBG Gold TR Index (USD Unhedged). 4/1/17 45% BBG GlbI IL 1-30yrs Index, 15% BBG EM Gov ILB Index, 10% BBG Com TR Index, 10% FTSE NAREIT GlbI RE Dev TR Index, 15% Alerian MLP TR Index, 5% BBG Gold Subindex TR (USD Unhgd). 4/13/22 45% ILB 20% Cmdty 15% EMFX 10% REIT 10% Gold USD All periods longer than one year are annualised. SI is the performance since inception.

### ABOUT THE BENCHMARK

### The fund is considered to be actively managed in reference to the below benchmark as further outlined in the prospectus and key investor information document / key information document.

The benchmark is a blend of 45% Bloomberg Global Inflation Linked 1-30yrs Index (USD hedged), 15% JPMorgan Emerging Local Markets Index Plus (Unhedged), 20% Bloomberg Commodity Total Return Index, 10% FTSE NAREIT Global Real Estate Developed Total Return Index (USD unhedged) and 10% Bloomberg Gold Subindex Total Return Index (USD Hedged). The Bloomberg Global Inflation Linked 1-30yrs Index measures the performance of the major developed market government inflation-linked bond markets. It is market capitalization weighted and includes maturities up to 30 years. JPMorgan Emerging Local Markets Index Plus tracks total returns for local currency-denominated money market instruments in 24 emerging markets countries. The Bloomberg Commodity Total Return Index reflects the return on fully collateralized positions in the underlying commodity futures of a number of physical commodities. The index is designed to be a highly liquid and diversified benchmark for commodities as an asset class. The FTSE NAREIT Global Real Estate Developed Total Return Index is a free-float adjusted, market capitalization-weighted index designed to track the performance of listed real estate companies worldwide. The Bloomberg Gold Subindex Total Return Index reflects the return on fully collateralized positions in the underlying commodities the return on fully collateralized positions in the underlying commodities and the performance of listed real estate companies worldwide. The Bloomberg Gold Subindex Total Return Index reflects the return on fully collateralized positions in the underlying commodity futures. It is not possible to invest in an unmanaged index

Unless otherwise stated in the prospectus or in the relevant key investor information document/ key information document, the Fund is not managed against a particular benchmark or index, and any reference to a particular benchmark or index in this factsheet is made solely for risk or performance comparison purposes. <sup>+</sup>

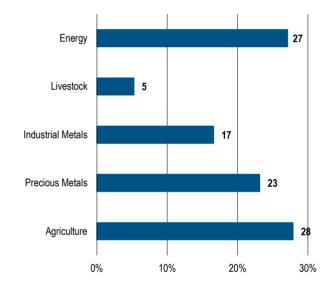
### INFLATION MULTI-ASSET FUND

## ΡΙΜΟΟ

### Top 10 Holdings (%MV)\*

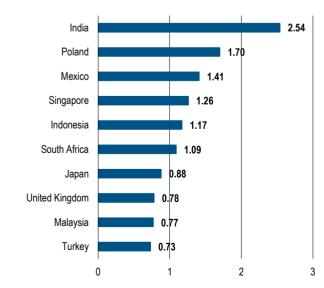
FNMA TBA 4.5% AUG 30YR	6.6
U S TREASURY INFLATE PROT BD	6.4
U S TREASURY INFLATE PROT BD	5.8
FNMA TBA 6.0% AUG 30YR	5.6
SPANISH GOVT BD I/L	5.6
JAPANESE GOVT BOND (ILB) #24	5.3
ITALIAN BTP BOND I/L	5.2
U S TREASURY INFLATE PROT BD	5.1
U S TREASURY INFLATE PROT BD	4.8
U S TREASURY INFLATE PROT BD	3.7
*Top 10 holdings as of 30/06/2024, excluding derivatives. Source: PIMCO	

### Commodity Exposure (%MV)

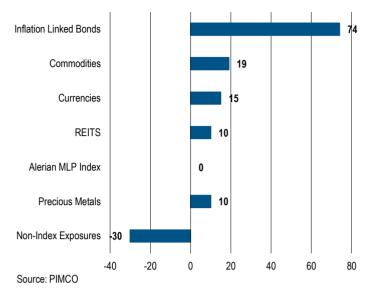


Source: Bloomberg

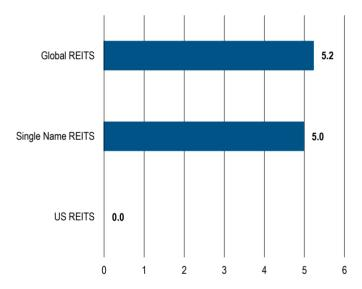
### Top 10 Currency Exposure (%MV)



### Sector Allocation (%MV)

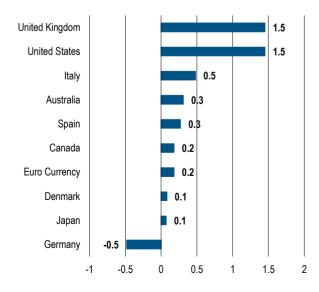


**REIT Exposure (%MV)** 



Source: PIMCO

### Top 10 Country Exposure (Duration in Years)



Source: PIMCO

#### pimco.com

## ΡΙΜΟΟ

PIMCO.com PPIMCO calculates a Fund's Estimated Yield to Maturity by averaging the vield to maturity of each security held in the Fund on a market weighted basis. PIMCO sources each security's vield to maturity from PIMCO's Portfolio Analytics database, When not available in PIMCO's Portfolio Analytics database, PIMCO sources the security's vield to maturity from Bloomberg. When not available in either database, PIMCO will assign a vield to maturity for that security from a PIMCO market weighted basis. PIMCO sources the security's vield to maturity for that security from a PIMCO market based on prior data. The source data used in such circumstances is a static metric and PIMCO makes no representation as to the accuracy of the data for the purposes of calculating the Estimated Yield to Maturity. The Estimated Yield to Maturity is provided for illustrative purposes only and should not be relied upon as a primary basis for an investment decision and should not be interpreted as a guarantee or prediction of future performance of the Fund or the likely returns of any investment. "Where permitted by the investment decision and should not be interpreted as a guarantee or prediction of future to, convertibles, preferred, common stock, equity-related securities, and Yankee bonds." Net Other Short Duration Instruments includes securities and other instruments (except instruments tied to emerging markets by country of risk) with an effective duration less than one year and rated investment grade or higher or, if unrated, determined by PIMCO to be of comparable guality, commingled liquidity funds, uninvested cash, interest receivables, net unsetted trades, broker money, short duration derivatives offsets. With respect to certain categories of short duration securities, the Adviser reserves the discretion to require a minimum credit rating higher than investment grade for inclusion in this category. Derivatives Offsets includes offsets associated with investments in futures, swaps and other derivatives. Such offsets may be

Marketing Communication: This is a marketing communication. This is not a contractually binding document and its issuance is not mandated under any law or regulation of the European Union or the United Kingdom. This marketing communication does not include sufficient detail to enable the recipient to make an informed investment decision. Please refer to the Prospectus of the UCITS and to the KIID/KID before making any final investment decisions.

For professional use only: Per the information available to us you fulfill the requirements to be classified as professional clients as defined in the MiFiD II Directive 2014/65/EU Annex II Handbook. Please inform us if otherwise. The services and products described in this communication are only available to professional clients as defined in the MiFiD II Directive 2014/65/EU Annex II Handbook and its implementation of local rules and as defined in the Financial Conduct Authority's Handbook. This communication is not a public offer and individual investors should not rely on this document. Opinion and estimates offered constitute our judgment and are subject to change without notice, as are statements of financial market trends, which are based on current market conditions. We believe the information provided here is reliable, but do not warrant its accuracy or completeness.

For qualified investor use only: Per the information available to us you fulfill the requirements to be classified as professional clients as defined by the Swiss Collective Investment Schemes Act of 23 June 2006 ("CISA"). The information provided herein does not constitute an offer of the product incorporated in Ireland, in Switzerland pursuant to the Swiss Federal Law on Financial Services ("FinSA") and its implementing ordinance. This is solely an advertisement pursuant to FinSA and its implementing ordinance for the product. Swiss representative and paying agent : BNP PARIBAS, Paris, Zurich branch, Selnaustrasse 16, 8002 Zurich, Switzerland. The prospectus, articles of association, Key Information Document(s) and annual and semi-annual financial reports of the product may be obtained free of charge from the Swiss representative.

Additional Information/Documentation: A Prospectus is available for PIMCO Funds and UCITS Key Investor Information Documents (KIIDs) (for UK investors) and Packaged retail and insurance-based investment products (PRIIPS) key information document (KIDs) are available for each share class of each the sub-funds of the Company. The Company's Prospectus can be obtained from www.fundinfo.com and is available in English, French, German, Italian, Portuguese and Spanish. The KIIDs and KIDs can be obtained from www.fundinfo.com and are available in one of the official languages of each of the EU Member States into which each sub-fund has been notified for marketing under the Directive 2009/65/EC (the UCITS Directive). In addition, a summary of investor rights is available from www.pimco.com. The summary is available in English. The sub-funds of the Company are currently notified for marketing into a number of EU Member States under the UCITS Directive. PIMCO Global Advisors (Ireland) Limited can terminate such notifications for any share class and/or sub-fund of the Company at any time using the process contained in Article 93a of the UCITS Directive.

#### PERFORMANCE AND FEES

PERFORMANCE AND FEES Past performance is not a guarantee or a reliable indicator of future results. The "gross of fees" performance figures, if included, are presented before management fees and custodial fees, but do reflect commissions, other expenses and reinvestment of earnings. The "net of fees" performance figures reflect the deduction of ongoing charges. All periods longer than one year are annualized. Investments made by a Fund and the results achieved by a Fund are not expected to be the same as those made by any other PIMCO-advised Fund, including those with a similar name, investment objective or policies. A new or smaller Fund's performance may not represent how the Fund is expected to or may perform in the long-term. New Funds have limited operating histories for investors to evaluate and new and smaller Fund's performance for each joint assets to achieve investment and trading efficiencies. A Fund may be forced to sell a comparatively large portion of its portfolio to meet significant shareholder redemptions for cash, or hold a comparatively large portion of its portfolio in cash due to significant share purchases for cash, in each case when the Fund otherwise would not seek to do so, which may adversely affect performance. Investments made by a Fund and the results achieved by a Fund are not expected to be the same as those made by any other PIMCO-advised Fund, including those with a similar name, investment objective or policies. A new or smaller Fund's performance may not represent how the Fund is expected to or may perform in the long-term. New Funds have limited operating histories for investors to evaluate and new and smaller Fund's may not attract sufficient assets to achieve investment and trading efficiencies. A Fund may be forced to sell a comparatively large portion of its portfolio to meet significant shareholder redemptions for cash, or hold a comparatively large portion of its portfolio in cash due to significant share purchases for cash, in each case when the Fund otherwise would no

Outlook: Statements concerning financial market trends or portfolio strategies are based on current market conditions, which will fluctuate. There is no guarantee that these investment strategies will work under all market conditions or are appropriate for all investors and each investor should evaluate their ability to invest for the long term, especially during periods of downturn in the market. Outlook and strategies are subject to change without notice.

PIMCO GIS Funds: Global Investors Series plc is an open-ended investment company with variable capital and with segregated liability between Funds incorporated on 10 December, 1997 and is authorised in Ireland by the Central Bank as an undertaking for collective investment in transferable securities pursuant to the European Communities (Undertakings for Collective investment in Transferable securities) Regulations, 2011 (S.I. No. 352 of 2011) as amended. The information is not for use within any country or with respect to any person(s) where such use could constitute a violation of the applicable law. The information contained in this communication is intended to supplement information contained in the prospectus for this Fund and must be read in conjunction therewith. Investors should consider the investment objectives, risks, charges and expenses of these Funds carefully before investing. This and other information is contained in the Fund's prospectus. Please read the prospectus carefully before investing and no guarantee is being made that similar returns will be achieved in the future. Returns are net of fees and other expenses and include reinvestment of dividends. The performance data represents past performance and investment return and principal value will fluctuate so that the PIMCO GIS Funds shares, when redeemed, may be worth more or less including non-U.S. or non-Euro currency fluctuations and political or economic uncertainty. For informational purposes only. Please note that not all Funds are registered for sale in every jurisdiction. Please contact PIMCO for more information. For additional information and/or a copy of the Fund's prospectus, please contact the Administrator: State Street Fund Services (Irreland) Limited, Telephone +353-1-776-0142, Fax +353-1-562-5517. © 2024

(Ireland) Limited, Telephone +353-1-776-0142, Fax +353-1-562-5517.© 2024 **PIMCO Europe Ltd (Company No. 2604517, 11 Baker Street, London W1U 3AH, United Kingdom)** is authorised and regulated by the Financial Conduct Authority (FCA) (12 Endeavour Square, London Texp PiMCO Europe Carb Envices provided by PIMCO Europe Ltd are not available to retail investors, who should not rely on this communication but contact their financial adviser. Since PIMCO Europe Carb Envices and products are provided exclusively to professional clients. the appropriateness of such is always affirmed. PIMCO Europe GmbH (Company No. 192083, Seidlstr. 24-24a, 80335 Munich, Germany), PIMCO Europe GmbH Halian Branch (Company No. 10005170963, Via Turati nn. 25/27 (angolo via Cavalieri n. 4) 20121 Milano, Italy), PIMCO Europe GmbH Friench Branch (Company No. 909462, 57B Harcourt Street Dublin D02 F721, Ireland), PIMCO Europe GmbH VIK Branch (Company No. F2037712, 11 Baker Street, London W1U 3AH, UK), PIMCO Europe GmbH Tench. Scansib Branch (N.LF. W2765338E, Paseo de la Castellana 43, Oficina 05-111, 28046 Madrid, Spani) and PIMCO Europe GmbH Friench Branch (Company No. 909462, 57B Harcourt Street Autassmann, 75009 Paris, France) are authorised and regulated by the German Federal Financial Supervisory Authority (BaFin) (Marie-Curie-Str. 24-28, 60439 Frankfurt am Main) in Germany in accordance with Section 15 of the German Securities Institutions Act (WnIG). The Italian Branch (UK Branch, UK Branch, UK Branch, UK Branch, Hereit Branck and Chronb UK Branch the Commissione Nazionale per le Società e la Borsa (CONSOB) (Giovanni Battista Martini, 3 - 00198 Rome) in accordance with Atice 27 of the Latian Consolidated Financial Act; (2) Irish Branch. the Central Bank of Ireland (New Wapping Street, North Wall Quay, Dublin 1 D01 F7X3) in accordance with Atice 27 of the Latian Consolidated Financial Act; (2) Irish Branch. the Regulations 2017, as amended' (3) UK Branch. the Financial Conduct Authority (FCA) (12 Endeavour Square, London E20 J