

# Global Bond Ex-US Fund

### INSTITUTIONAL CLASS ACCUMULATION AND INCOME **SHARES**

#### **Fund Description**

The Global Bond Ex-US Fund is a diverse actively managed portfolio of global fixed-income securities. The fund invests primarily in investment grade bonds denominated in major world currencies. The average duration of the fund will normally vary within +/- 3 years of the benchmark. The non-US dollar exposure is limited to 20% of total assets.

This fund offers efficient exposure to a sector that can be difficult to access directly and potential for enhanced returns through diversification.

Potential Fund Advantage
The fund's extensive opportunity set ex-US can offer diversified sources of returns, benefitting from the manager's views on interest rates, exchange rates, credit and country

Risk and Reward profile
Counterparty Risk: Other financial institutions provide services such as safekeeping of assets or as a counterparty to financial contracts such as derivatives. The fund is exposed to the risk of bankruptcy, or other type of default of transaction counterparties. **Credit and Default Risk**: A decline in the financial health of an issuer of a fixed income security can lead to an inability or unwillingness to repay a loan or meet a contractual obligation. This could cause the value of its bonds to fall or become worthless. Funds with high exposures to nonobligation. This could cause the value of its bonds to fall of pecome worthless. Furnos with high exposures to honinvestment grade securities have a higher exposure to this risk. Currency Risk: Changes in exchange rates may
cause the value of investments to decrease or increase. **Derivatives and Counterparty Risk**: The use of certain
derivatives could result in the fund having a greater or more volatile exposure to the underlying assets and an
increased exposure to counterparty risk. This may expose the fund to larger gains or losses associated with
market movements or in relation to a trade counterparty being unable to meet its obligations. **Emerging Markets Risk**: Emerging markets, and especially frontier markets, generally carry greater political, legal, counterparty and
operational risk. Investments in these markets may expose the fund to larger gains or losses. **Liquidity Risk**: Difficult market conditions could result in certain securities becoming hard to sell at a desired time and price. Interest Rate Risk: Changes in interest rates will usually result in the values of bond and other debt instruments moving in the opposite direction (e.g. a rise in interest rates likely leads to fall in bond prices). Mortgage Related and Other Asset Backed Securities Risks: Mortgage or asset backed securities are subject to similar risks as other fixed income securities, and may also be subject to prepayment risk and higher levels of credit and liquidity risk. China InterBank Bond Market ("CIBM"): The fund may be exposed to liquidity risks, settlement risks, default of counterparties and market volatility associated with CIBM. In addition, the CIBM rules are new and still wheat the first three light rules are new and still wheat the first three light rules are new and still results. subject to further clarification and/or changes, which may adversely affect the fund's capability to invest in the

## Morningstar Rating™ ★ ★ ★ ★

#### **Kev Facts**

	Accumulation	income					
Bloomberg Ticker	PIMGBXU	PIMGBXI					
ISIN	IE0032875761	IE00B0V9TH54					
Sedol	3287576	B0V9TH5					
CUSIP	G7096Y165	G70974301					
Valoren	1872353	2628156					
WKN	A0DN9M	A0J2S0					
Inception Date	31/03/2003	9/11/2005					
Distribution	-	Quarterly					
Unified Management Fee	0.49% p.a.	0.49% p.a.					
Fund Type	UC	CITS					
Portfolio Manager	Andrew Balls, Sachin Gupta, Lorenzo Pagani						
Total Net Assets	892.7 (USD in Millions)						
Fund Base Currency	ÙSD						
Share Class Currency USD							

Accumulation

ESG Category Article 6 Funds: Article 6 funds do not have sustainable investment as its objective, nor do they promote environmental and/or social characteristics. While such funds integrate sustainability risks into its investment policy (as further outlined in the Prospectus) and this integration process forms part of the investment level due diligence of the fund, ESG information is not the sole or primary consideration for any investment decision with respect to the fund. ESG capabilities information provided are for informational purposes only. As the Fund is actively managed and does not promote environmental or social characteristics, the climate related holdings are not static and may vary considerably overtime.

#### **MANAGER**

PIMCO Global Advisors (Ireland) Limited

#### **INVESTMENT ADVISOR**

PIMCO LLC

For questions regarding the PIMCO Funds: Global Investors Series plc, please call +353 1 7769990. Retail investors should contact their Financial intermediary.

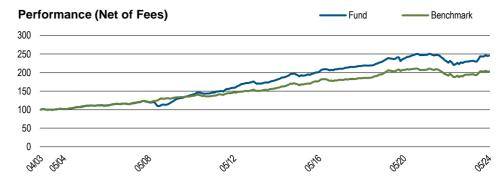
pimco.com

1 of 4 A company of Allianz (1)

#### **GLOBAL BOND EX-US FUND**

PIMCO

Past performance does not predict future results.



Fund Statistics

Effective Duration (yrs)	5.83
Benchmark Duration (yrs)	6.96
Current Yield (%)⊕	4.20
Estimated Yield to Maturity (%)⊕	6.02
Annualised Distribution Yield (%)†	2.37
Average Coupon (%)	3.94
Effective Maturity (yrs)	6.67

Chart shows performance from the first month-end, rebased to 100, for the oldest share class.

Source: PIMCO

Past performance does not predict future results.

Performance (Net of Fees)	1 Mo.	3 Mos.	6 Mos.	1 Yr.	3 Yrs.	5 Yrs.	10 Yrs.	SI
Institutional, Acc (%)	0.41	1.02	4.13	6.98	-0.30	1.31	3.15	4.36
Institutional, Inc (%)	0.44	1.04	4.15	7.01	-0.29	1.31	3.15	4.42
Benchmark (%)	0.22	0.17	2.60	4.58	-0.64	0.64	2.53	_

Past Performance is not a guarantee or reliable indicator of future results and no guarantee is being made that similar returns will be achieved in the future.

Past performance does not predict future results.

Performance (Net of Fees)	May'2019-May'2020	May'2020-May'2021	May'2021-May'2022	May'2022-May'2023	May'2023-May'2024
Institutional, Acc (%)	3.24	4.27	-6.78	-0.60	6.98
Institutional, Inc (%)	3.23	4.28	-6.77	-0.64	7.01
Benchmark (%)	5.21	0.04	-6.09	-0.12	4.58

The following information is additional to, and should be read only in conjunction with, the calendar year performance data presented below

Past performance does not predict future results.

i doi portormanos doso noi prodistra	taro rocarto.										
Calendar Year (Net of Fees)	2014	2015	2016	2017	2018	2019	2020	2021	2022	2023	YTD
Institutional, Acc (%)	11.21	0.72	6.98	3.50	2.59	7.54	5.67	-1.27	-9.98	9.53	0.82
Institutional, Inc (%)	11.21	0.78	6.99	3.52	2.57	7.53	5.69	-1.23	-10.00	9.48	0.85
Benchmark (%)	9.77	1.55	5.07	2.48	3.17	7.57	3.94	-1.40	-9.76	8.32	-0.12

 $Current \, \text{MIFID legislation prevents us from reporting performance data for funds with less than a 12 month track \ record.$ 

The benchmark is the Inception to January 19, 2016 FTSE World Government Bond Ex-U.S. Index (USD Hedged). January 20, 2016 onwards Bloomberg Global Aggregate ex-USD (USD Hedged) Index.

All periods longer than one year are annualised. SI is the performance since inception.

### **ABOUT THE BENCHMARK**

The fund is considered to be actively managed in reference to the below benchmark as further outlined in the prospectus and key investor information document / key information document.

Bloomberg Global Aggregate ex-USD (USD Hedged) Index provides a broad-based measure of the global investment-grade fixed income markets. The three major components of this index are the US Aggregate, the Pan-European Aggregate, and the Asian-Pacific Aggregate indices. The index also includes Eurodollar and Euro-Yen corporate bonds, Canadian government, agency and corporate securities, and USD investment grade 144A securities.

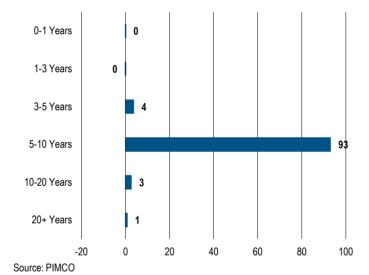
Unless otherwise stated in the prospectus or in the relevant key investor information document/ key information document, the Fund is not managed against a particular benchmark or index, and any reference to a particular benchmark or index in this factsheet is made solely for risk or performance comparison purposes.<sup>‡</sup>

#### Top 10 Holdings (%MV)\*

FNMA PASS THRU 30YR #MA5217	5.5
FNMA TBA 5.0% MAY 30YR	4.8
FNMA PASS THRU 30YR #SD8403	3.3
FNMA TBA 4.0% MAY 30YR	3.2
FNMA TBA 4.5% MAY 30YR	2.6
CHINA GOVERNMENT BOND	2.4
FNMA TBA 4.5% APR 30YR	2.3
FNMA PASS THRU 30YR #MA5248	1.9
FNMA PASS THRU 30YR #SD8385	1.8
U S TREASURY NOTE	1.8

\*Top 10 holdings as of 31/03/2024, excluding derivatives. Source: PIMCO

### Maturity (%MV)



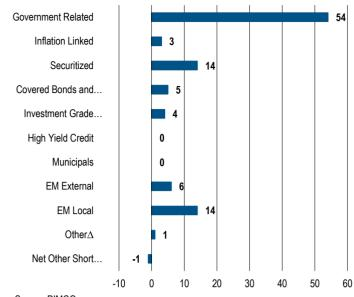
Top 10 Countries by Contribution to Total Duration (% DWE)



Countries are categorized by currency of settlement. EMU-member countries reflect the country of exposure for EUR-denominated securities. Europe represents European Union instruments that cannot be separated by specific country.

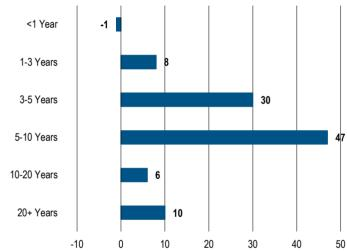
Source: PIMCO

#### Sector Allocation (%DWE)



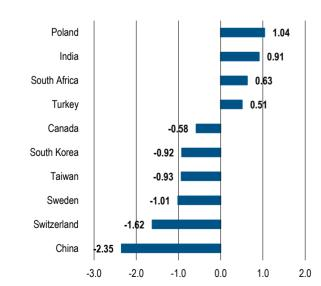
Source: PIMCO

#### **Duration (%DWE)**



Source: PIMCO

Top 10 Currency Exposure (%MV)



Source: PIMCO

PIMCO pimco.com

PIMCO calculates a Fund's Estimated Yield to Maturity by averaging the yield to maturity of each security held in the Fund on a market weighted basis. PIMCO sources each security's yield to maturity from PIMCO's Portfolio Analytics database. PIMCO sources the security's yield to maturity from Blomberg. When not available in either database, PIMCO will assign a yield to maturity for that security from a PIMCO mature based on prior data. The source data used in such circumstances is a static metric and PIMCO makes no representation as to the accuracy of the data for the purposes of calculating the Estimated Yield to Maturity. The Estimated Yield to Maturity is provided for illustrative purposes only and should not be relied upon as a primary basis for an investment decision and should not be interpreted as a guarantee or prediction of future performance of the Fund or the likely returns of any investment. Annualised Distribution Yield is as of last quarter ending 31/03/2024. Where permitted by the investment fundation of purposes of the pur

Marketing Communication: This is a marketing communication. This is not a contractually binding document and its issuance is not mandated under any law or regulation of the European Union or the United Kingdom. This marketing communication does not include sufficient detail to enable the recipient to make an informed investment decision. Please refer to the Prospectus of the UCITS and to the KIID/KID before making any final investment decisions.

For professional use only: Per the information available to us you fulfill the requirements to be classified as professional clients as defined in the MiFiD II Directive 2014/65/EU Annex II Handbook. Please inform us if otherwise. The services and products described in this communication are only available to professional clients as defined in the MiFiD II Directive 2014/65/EU Annex II Handbook and its implementation of local rules and as defined in the Financial Conduct Authority's Handbook. This communication is not a public offer and individual investors should not rely on this document. Opinion and estimates offered constitute our judgment and are subject to change without notice, as are statements of financial market trends, which are based on current market conditions. We believe the information provided here is reliable, but do not warrant its accuracy or completeness.

For qualified investor use only: Per the information available to us you fulfill the requirements to be classified as professional clients as defined by the Swiss Collective Investment Schemes Act of 23 June 2006 ("CISA"). The information provided herein does not constitute an offer of the product incorporated in Ireland, in Switzerland pursuant to the Swiss Federal Law on Financial Services ("FinSA") and its implementing ordinance. This is solely an advertisement pursuant to FinSA and its implementing ordinance for the product. Swiss representative and paying agent: BNP PARIBAS, Paris, Zurich branch, Selnaustrasse 16, 8002 Zurich, Switzerland. The prospectus, articles of association, Key Information Document(s) and annual and semi-annual financial reports of the product may be obtained free of charge from the Swiss representative.

Additional Information/Documentation: A Prospectus is available for PIMCO Funds and UCITS Key Investor Information Documents (KIIDs) (for UK investors) and Packaged retail and insurance-based investment products (PRIIPS) key information document (KIDs) are available for each share class of each the sub-funds of the Company. The Company's Prospectus can be obtained from www.fundinfo.com and is available in English, French, German, Italian, Portuguese and Spanish. The KIIDs and KIDs can be obtained from www.fundinfo.com and are available in one of the official languages of each of the EU Member States into which each sub-fund has been notified for marketing under the Directive 2009/65/EC (the UCITS Directive). In addition, a summary of investor rights is available from www.pimco.com. The summary is available in English. The sub-funds of the Company are currently notified for marketing into a number of EU Member States under the UCITS Directive. PIMCO Global Advisors (Ireland) Limited can terminate such notifications for any share class and/or sub-fund of the Company at any time using the process contained in Article 93a of the UCITS Directive.

PERFORMANCE AND FEES

PERFORMANCE AND FEES
Past performance is not a guarantee or a reliable indicator of future results. The "gross of fees" performance figures, if included, are presented before management fees and custodial fees, but do reflect commissions, other expenses and reinvestment of earnings. The "net of fees" performance figures reflect the deduction of ongoing charges. All periods longer than one year are annualized. Investments made by a Fund and the results achieved by a Fund are not expected to be the same as those made by any other PIMCO-advised Fund, including those with a similar name, investment objective or policies. A new or smaller Fund's performance may not represent how the Fund is expected to or may perform in the long-term. New Funds have limited operating histories for investors to evaluate and new and smaller Funds may not attract sufficient assets to achieve investment and trading efficiencies. A Fund may be forced to sell a comparatively large portion of its portfolio in cash due to significant share purchases for cash, in each case when the Fund otherwise would not seek to do so, which may adversely affect performance. Investments made by a Fund and the results achieved by a Fund are not expected to be the same as those made by any other PIMCO-advised Fund, including those with a similar name, investment objective or policies. A new or smaller Fund's performance may not represent how the Fund is expected to or may perform in the long-term. New Funds have limited operating histories for investors to evaluate and new and smaller Funds may not attract sufficient assets to achieve investment and trading efficiencies. A Fund may be forced to sell a comparatively large portion of its portfolio to meet significant share purchases for cash, or hold a comparatively large portion of its portfolio in cash due to significant share purchases for cash, in each case when the Fund otherwise would not seek to do so, which may adversely affect performance.

Outlook: Statements concerning financial market trends or portfolio strategies are based on current market conditions, which will fluctuate. There is no guarantee that these investment strategies will work under all market conditions or are appropriate for all investors and each investor should evaluate their ability to invest for the long term, especially during periods of downturn in the market. Outlook and strategies are subject to change without notice.

PIMCO GIS Funds: Global Investors Series plc is an open-ended investment company with variable capital and with segregated liability between Funds incorporated on 10 December, 1997 and is authorised in Ireland by the Central Bank as an undertaking for collective investment in transferable securities pursuant to the European Communities (Undertakings for Collective Investment in Transferable Securities) Regulations, 2011 (S. I. No. 352 of 2011) as amended. The information is not for use within any country or with respect to any person(s) where such use could constitute a violation of the applicable law. The information contained in this communication is intended to supplement information contained in the prospectus for this Fund and must be read in conjunction therewith. Investors should consider the investment objectives, risks, charges and expenses of these Funds carefully before investing. This and other information is contained in the Fund's prospectus. Please read the prospectus carefully before you invest or send money. Past performance is not a guarantee or a reliable indicator of future results and no guarantee is being made that similar returns will be achieved in the future. Returns are net of fees and other expenses and include reinvestment of dividends. The performance data represents past performance and investment return and principal value will fluctuate so that the PIMCO GIS Funds shares, when redeemed, may be worth more or less than the original cost. Potential differences in performance fluctuations and political or economic uncertainty. For informational purposes only. Please note that not all Funds are registered for sale in every jurisdiction. Please contact PIMCO for more information. For additional information and/or a copy of the Fund's prospectus, please contact the Administrator: State Street Fund Services (Ireland) Limited, Telephone +353-1-776-0142, Fax +353-1-562-5517. © 2024

PIMCO Europe Ltd (Company No. 2604517, 11 Baker Street, London W1U 3AH, United Kingdom) is authorised and regulated by the Financial Conduct Authority (FCA) (12 Endeavour Square, London E20 1JN) in the UK. The services provided by PIMCO Europe Ltd are not available to retail investors, who should not rely on this communication but contact their financial adviser. Since PIMCO Europe Ltd services and products are provided exclusively to professional clients, the appropriateness of such is always affirmed. PIMCO Europe GmbH (Company No. 192083, Seidlstr. 24-248, 8033 Minich, Germany, PIMCO Europe GmbH Halian Branch (Company No. 19005179963, Via Turati nn. 25/27 (angolo via Cavalieri n. 4) 20121 Milano, Italy), PIMCO Europe GmbH Firsh Branch (Company No. 1900517963, Via Turati nn. 25/27 (angolo via Cavalieri n. 4) 20121 Milano, Italy), PIMCO Europe GmbH Firsh Branch (Company No. 1900517963, Via Turati nn. 25/27 (angolo via Cavalieri n. 4) 20121 Milano, Italy), PIMCO Europe GmbH Firsh Branch (Company No. 1900517963, Via Turati nn. 25/27 (angolo via Cavalieri n. 4) 20121 Milano, Italy), PIMCO Europe GmbH Firsh Branch (Company No. 1900517963, Via Turati nn. 25/27 (angolo via Cavalieri n. 4) 20121 Milano, Italy No. 2012 (angolo via Cavalieri n. 4) 20121 Milano, Italy No. 2012 (angolo via Cavalieri n. 4) 20121 Milano, Italy No. 2012 (angolo via Cavalieri n. 4) 2012 (angolo