# Euro Income Bond Fund

## INSTITUTIONAL CLASS ACCUMULATION AND INCOME SHARES

#### **Fund Description**

The Euro Income Bond Fund targets a consistent annual distribution yield achieved via an actively managed portfolio of predominantly euro-denominated, investment grade bonds with an average duration of one to eight years. The fund targets higher coupon securities that generate income for the portfolio. The fund will allocate a minimum of 50% to Investment Grade securities, and a maximum of 25% to Emerging Market securities and a maximum of 30% non-euro currency exposure.

#### **Potential Investor Benefits**

The fund offers an actively managed and diversified strategy with a primary goal of income generation, and a secondary goal of capital appreciation over a full market cycle.

### Potential Fund Advantage

The fund's diversified strategy and extensive fixed income opportunity set can offer potential for investors seeking consistent income and capital appreciation.

#### **Risk and Reward profile**

**Credit and Default Risk**: A decline in the financial health of an issuer of a fixed income security can lead to an inability or unwillingness to repay a loan or meet a contractual obligation. This could cause the value of its bonds to fall or become worthless. Funds with high exposures to non-investment grade securities have a higher exposure to this risk. **Currency Risk**: Changes in exchange rates may cause the value of investments to decrease or increase. **Derivatives and Counterparty Risk**: The use of certain derivatives could result in the fund having a greater or more volatile exposure to the underlying assets and an increased exposure to counterparty risk. This may expose the fund to larger gains or losses associated with market movements or in relation to a trade counterparty being unable to meet its obligations. **Emerging Markets Risk**: Emerging markets, and especially frontier markets, generally carry greater political, legal, counterparty and operational risk. Investments in these markets may expose the fund to larger gains or losses. **Liquidity Risk**: Difficult market conditions could result in the values of bond and other debt instruments moving in the opposite direction (e.g. a rise in interest rates likely leads to fall in bond prices). **Mortgage Related and Other Asset Backed Securities**, and may also be subject to prepayment risk and higher levels of credit and liquidity risk.

### Morningstar Rating<sup>™</sup> ★ ★ ★

#### **Key Facts**

	Accumulation	Income				
Bloomberg Ticker	PGEIBIA	PGEIBII				
ISIN	IE00B3V8Y234	IE00B3VYV533				
Sedol	B3V8Y23	B3VYV53				
CUSIP	G7098B213	G7098B221				
Valoren	12481227	12481235				
WKN	A1H7QV	A1H7QU				
Inception Date	28/02/2011	28/02/2011				
Distribution	-	monthly				
Unified Management Fee	0.49% p.a.	0,49% p.a.				
Fund Type	UC	CITS				
Portfolio Manager	Alfred Murata, Saurabh Sud, Nidhi Nakra, Regina Borromeo, Charles Watford					
Total Net Assets	1.6 (EUR in Billions)					
Fund Base Currency	EUR					
Share Class Currency	E E	UR				

## For Sustainable Finance Disclosure Regulation (SFDR) Categorization: Article 8

SFDR Categorization sets out how the fund is categorized for the purposes of Regulation (EU) 2019/ 2088 on Sustainability related Disclosures in the Financial Services Sector (SFDR) Article 8 Funds promote, among other characteristics, environmental or social characteristics. Further details are set out in the Prospectus and relevant Fund Supplement Investors should note that, relative to the expectations of the Autorité des Marchés Financiers, this Fund presents disproportionate communication on the consideration of non financial criteria in its investment policy

### MANAGER

PIMCO Global Advisors (Ireland) Limited

### INVESTMENT ADVISOR PIMCO Europe Ltd

For questions regarding the PIMCO Funds: Global Investors Series plc, please call +353 1 7769990. Retail investors should contact their Financial intermediary.

pimco.com

### EURO INCOME BOND FUND

## ΡΙΜΟΟ

### Past performance does not predict future results.

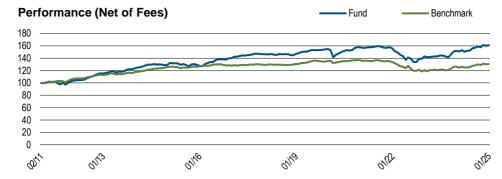


Chart shows performance from the first month-end, rebased to 100, for the oldest share class.

Fund Statistics	
Effective Duration (yrs)	4.44
Benchmark Duration (yrs)	4.21
Current Yield (%)⊕	4.66
Estimated Yield to Maturity (%) $\oplus$	5.35
Annualised Distribution Yield (%) <sup>†</sup>	4.04
Average Coupon (%)	4.36
Effective Maturity (yrs)	5.09

### Past performance does not predict future results.

Source: PIMCO

· · · · · · · · · · · · · · · · · · ·									
Performance (Net of Fees)	1 Mo.	3 Mos.	6 Mos.	1 Yr.	3 Yrs.	5 Yrs.	10 Yrs.	SI	
Institutional, Acc (%)	0.63	2.03	3.21	5.92	1.08	0.78	2.26	3.48	
Institutional, Inc (%)	0.54	2.03	3.17	5.85	1.07	0.78	2.26	3.49	
Benchmark (%)	0.16	1.11	2.15	3.44	-0.83	-0.77	0.39	_	

Past Performance is not a guarantee or reliable indicator of future results and no guarantee is being made that similar returns will be achieved in the future.

Past performance does not predict future results.

Performance (Net of Fees)	Jan'2020-Jan'2021	Jan'2021-Jan'2022	Jan'2022-Jan'2023	Jan'2023-Jan'2024	Jan'2024-Jan'2025
Institutional, Acc (%)	1.74	-1.08	-8.34	6.37	5.92
Institutional, Inc (%)	1.72	-1.01	-8.33	6.39	5.85
Benchmark (%)	0.77	-2.09	-9.88	4.63	3.44

The following information is additional to, and should be read only in conjunction with, the calendar year performance data presented below

Past performance does not predict future results.											
Calendar Year (Net of Fees)	2015	2016	2017	2018	2019	2020	2021	2022	2023	2024	YTD
Institutional, Acc (%)	0.62	8.04	4.94	-1.30	6.49	2.27	0.13	-12.03	8.71	5.96	0.63
Institutional, Inc (%)	0.60	8.17	4.86	-1.22	6.49	2.27	0.10	-11.94	8.60	6.08	0.54
Benchmark (%)	0.88	2.42	0.76	0.04	3.44	1.94	-1.40	-12.06	6.39	3.18	0.16

Current MIFID legislation prevents us from reporting performance data for funds with less than a 12 month track record.

The benchmark is the Bloomberg Euro Aggregate 1-10 Year Bond Index

All periods longer than one year are annualised. SI is the performance since inception.

#### **ABOUT THE BENCHMARK**

### The fund is considered to be actively managed in reference to the below benchmark as further outlined in the prospectus and key investor information document / key information document.

The Bloomberg Euro Aggregate 1-10yr bond index represents the Euro Aggregate 1-10yr component of the Bloomberg Pan-European Aggregate index. The Bloomberg Euro-Aggregate Index consists of bonds issued in the euro or the legacy currencies of the 17 sovereign countries participating in the European Monetary Union (EMU). All issues must be investment grade rated, fixed-rate securities with at least one year remaining to maturity. The Euro-Aggregate Index excludes convertible securities, floating rate notes, perpetual notes, warrants, linked bonds, and structured products. German Schuldscheine (quasi-loan securities) are also excluded because of their trading restrictions and unlisted status, which results in illiquidity. The country of issue is not an index criterion, and securities of issuers from outside the European ere included if they meet the index criteria. It is not possible to invest directly in an unmanaged index.

Unless otherwise stated in the prospectus or in the relevant key investor information document/ key information document, the Fund is not managed against a particular benchmark or index, and any reference to a particular benchmark or index in this factsheet is made solely for risk or performance comparison purposes.<sup>∓</sup>

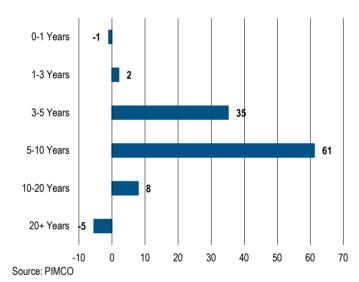
### ΡΙΜΟΟ

### Top 10 Holdings (%MV)\*

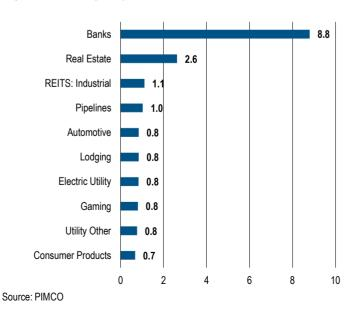
FNMA TBA 6.0% NOV 30YR	16.4
FNMA TBA 5.5% NOV 30YR	11.5
FNMA TBA 5.0% NOV 30YR	9.3
FNMA TBA 6.5% OCT 30YR	6.8
FNMA TBA 6.5% NOV 30YR	5.0
U S TREASURY BOND	2.0
PIMCO-EUROPN HGH YLD BD-ZA	1.1
BARCLAYS PLC SR UNSEC	1.0
WELLS FARGO & COMPANY SR UNSEC	1.0
INTESA SANPAOLO SPA 144A *Top 10 holdings as of 30/09/2024, excluding derivatives.	0.9

Source: PIMCO

### Maturity (%MV)

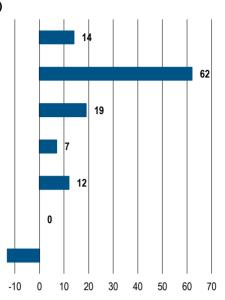


### Top 10 Industries (%MV)

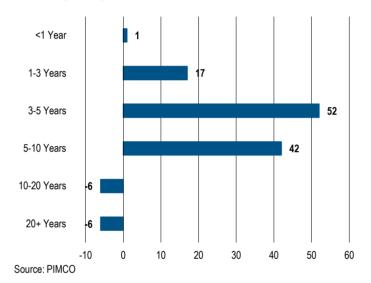


### Sector Allocation (%MV)

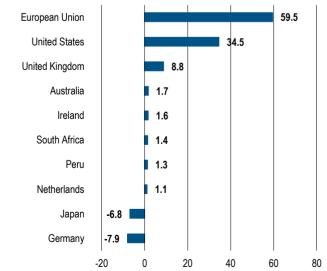




Duration (%DWE)



### Top 10 Countries by Contribution to Total Duration (% DWE)



Countries are categorized by currency of settlement. EMU-member countries reflect the country of exposure for EUR-denominated securities. Europe represents European Union instruments that cannot be separated by specific country. Source: PIMCO

#### pimco.com

### PIMCO

PIMCO calculates a Fund's Estimated Yield to Maturity by averaging the yield to maturity of each security held in the Fund on a market weighted basis. PIMCO sources each security's yield to maturity from PIMCO's Portfolio Analytics database. When not available in PIMCO's Portfolio Analytics database, PIMCO sources the security's yield to maturity from Blomberg. When not available in either database, PIMCO will assign a yield to maturity for that security from a PIMCO mark based on prior data. The source data used in such circumstances is a static metric and PIMCO makes no representation as to the accuracy of the data for the purposes of calculating the Estimated Yield to Maturity. The Estimated Yield to Maturity is provided for illustrative purposes of number of any investment facision and should not be interpreted as a guarantee or prediction of future performance of the Fund or the likely returns of any investment. Annualised Distribution Yield is as of last month ending 01/31/2025. "Where permitted by the investment guidelines stated in the portfolios offering documents, "other" may include exposure to, convertibles, preferred, common stock, equity-related securities, and Yankee bonds. "Net Other Short Duration instruments includes securities and derivatives offsets. With respect to certain categories of short duration securities, the Adviser reserves the discretion to require a minimum credit rating higher than investment grade for inclusion in this category. Derivatives offsets associated with investments in futures, swaps and other derivatives. Such offsets may be the notional value of the derivative position. Negative allocations may result from derivative positions and unsettled trades and other derivatives. Such offsets may be are shown for funds with 4 or 5 star ratings only. Other share classes ratings are either lower or unavailable in interest rates. The longer the duration of a fixed income security, the higher its sensitivity to interest rates. Duration of a fixed income security to a change in i

### Dividends are payable out of the capital of the Fund. As a result capital will be eroded and distributions will be achieved by foregoing the potential for future capital growth and this cycle may continue until all capital is depleted.

Marketing Communication: This is a marketing communication. This is not a contractually binding document and its issuance is not mandated under any law or regulation of the European Union or the United Kingdom. This marketing communication does not include sufficient detail to enable the recipient to make an informed investment decision. Please refer to the Prospectus of the UCITS and to the KIID/KID before making any final investment decisions.

For professional use only: Per the information available to us you fulfill the requirements to be classified as professional clients as defined in the MiFiD II Directive 2014/65/EU Annex II Handbook. Please inform us if otherwise. The services and products described in this communication are only available to professional clients as defined in the MiFiD II Directive 2014/65/EU Annex II Handbook and its implementation of local rules and as defined in the Financial Conduct Authority's Handbook. This communication is not a public offer and individual investors should not rely on this document. Opinion and estimates offered constitute our judgment and are subject to change without notice, as are statements of financial market trends, which are based on current market conditions. We believe the information provided here is reliable, but do not warrant its accuracy or completeness.

For qualified investor use only: Per the information available to us you fulfill the requirements to be classified as professional clients as defined by the Swiss Collective Investment Schemes Act of 23 June 2006 ("CISA"). The information provided herein does not constitute an offer of the product incorporated in Ireland, in Switzerland pursuant to the Swiss Federal Law on Financial Services ("FinSA") and its implementing ordinance. This is solely an advertisement pursuant to FinSA and its implementing ordinance for the product. Swiss representative and paying agent : BNP PARIBAS, Paris, Zurich branch, Selnaustrasse 16, 8002 Zurich, Switzerland. The prospectus, articles of association, Key Information Document(s) and annual and semi-annual financial reports of the product may be obtained free of charge from the Swiss representative.

Additional Information/Documentation: A Prospectus is available for PIMCO Funds and UCITS Key Investor Information Documents (KIIDs) (for UK investors) and Packaged retail and insurance-based investment products (PRIIPS) key information document (KIDs) are available for each share class of each the sub-funds of the Company. The Company's Prospectus can be obtained from www.fundinfo.com and is available in English, French, German, Italian, Portuguese and Spanish. The KIIDs and KIDs can be obtained from www.fundinfo.com and is available in English, French, German, Italian, Portuguese and Spanish. The KIIDs and KIDs can be obtained from www.fundinfo.com and are available in one of the official languages of each of the EU Member States into which each sub-fund has been notified for marketing under the Directive 2009/65/EC (the UCITS Directive). In addition, a summary of investor rights is available for mwww.pimco.com. The summary is available in English. The sub-funds of the Company are currently notified for marketing into a number of EU Member States under the UCITS Directive. PIMCO Global Advisors (Ireland) Limited can terminate such notifications for any share class and/or sub-fund of the Company at any time using the process contained in Article 93a of the UCITS Directive.

PERFORMANCE AND FEES Past performance is not a guarantee or a reliable indicator of future results. The "gross of fees" performance figures, if included, are presented before management fees and custodial fees, but do reflect commissions, other expenses and reinvestment of earnings. The "net of fees" performance figures reflect the deduction of ongoing charges. All periods longer than one year are annualized. Investments made by a Fund and the results achieved by a Fund are not expected to be the same as those made by any other PIMCO-advised Fund, including those with a similar name, investment objective or policies. A new or smaller Fund's performance may not represent how the Fund is expected to or may perform in the long-term. New Funds have limited operating histories for investors to evaluate and new and smaller Fund's performance for each or hold a comparatively large portion of its portfolio in cash due to significant share purchases for cash, in each case when the Fund otherwise would not seek to do so, which may adversely affect performance. Investments made by a Fund and the results achieved by a Fund are not expected to be the same as those made by any other PIMCO-advised Fund, including those with a similar name, investment on of its portfolio in cash due to significant share purchases for cash, in each case when the Fund otherwise would not seek to do so, which may adversely affect performance. Investments made by a Fund and the results achieved by a Fund are not expected to be the same as those made by any other PIMCO-advised Fund, including those with a similar name, investment objective or policies. A new or smaller Fund's performance may not represent how the Fund is expected to or may perform in the long-term. New Funds have limited operating histories for investors to evaluate and new and smaller Funds may not attract sufficient assets to achieve investment and trading efficiencies. A Fund may be forced to sell a comparatively large portion of its portfolio to meet significant shareholder red

Outlook: Statements concerning financial market trends or portfolio strategies are based on current market conditions, which will fluctuate. There is no guarantee that these investment strategies will work under all market conditions or are appropriate for all investors and each investor should evaluate their ability to invest for the long term, especially during periods of downturn in the market. Outlook and strategies are subject to change without notice.

PIMCO GIS Funds: Global Investors Series plc is an open-ended investment company with variable capital and with segregated liability between Funds incorporated on 10 December, 1997 and is authorised in Ireland by the Central Bank as an undertaking for collective investment in transferable securities pursuant to the European Communities (Undertakings for Collective Investment in Transferable Securities Pursuant to the European Communities (Undertakings for Collective Investment in Transferable Securities pursuant to the European Communities (Undertakings for Collective Investment in Transferable Securities) Regulations, 2011 (S.I. No. 352 of 2011) as amended. The information is not for use within any country or with respect to any person(s) where such use could constitute a violation of the applicable law. The information contained in this communication is intended to supplement information contained in the prospectus for this Fund and must be read in conjunction therewith. Investors should consider the investment objectives, risks, charges and expenses of these Funds carefully before investing. This and other information is contained in the Fund's prospectus. Please read the prospectus carefully before you invest or send money. Past performance is not a guarantee or a reliable indicator of future results and no guarantee is being made that similar returns will be achieved in the future. Returns are net of fees and other expenses and include reinvestment of dividends. The performance data represents past performance figures are due to rounding. The Fund may invest in non-U.S. or non-Eurozone securities which involves potentially higher risks (including non-U.S. or non-Eurozone securities which involves potentially higher risks (Ireland) Limited, Telephone +353-1-776-0142, Fax +353-1-562-5517. © 2025

jurisdicion. Please contact PIMCD for more information. For additional information and/or a copy of the Fund's prospectus, please contact the Administrator: State Street Fund Services (releand). Limited, Telephone-335-17-76-1142, Fax +333-17-80-1562-5517. 20235 PIMCO Europe Ltd (Company No. 2604517, 11 Baker Street, London W1U 3AH, United Kingdom) is authorised and regulated by the Financial Conduct Authority (FCA) (12 Endepsvur Square, London E20 1XI) in the UK. The services provided by PIMCO Europe Ltd are not available to retail investors, who should not rely on this communication but contact ther financial daviser. Since PIMCO Europe CmbH (Company No. 192083, Seidistr. 24-24a, 80335 Munich, Germany, PIMCO Europe GmbH Italian Branch (IC), Patenal), PIMCO Europe GmbH (Company No. 192083, Seidistr. 24-24a, 80335 Munich, Germany, PIMCO Europe GmbH Spanis Branch (IL), W276338E, Paseo de la Castellana 43, Oficina 05-111, 2004 Madrid, Sgarin and PIMCO Europe GmbH (French Branch, INK), PIMCO Europe GmbH Spanis Branch (IL), W276338E, Paseo de la Castellana 43, Oficina 05-111, 2004 Madrid, Sgarin and PIMCO Europe GmbH (Senth Hish Branch, INK), PIMCO Europe GmbH Spanis Branch (IL), W276338E, Paseo de la Castellana 43, Oficina 05-111, 2004 Madrid, Sgarin and PIMCO Europe GmbH (Senth Street, Scans Branch, and French Branch (IL), W276338E, Paseo de la Castellana 43, Oficina 05-111, 2004 Madrid, Sgarin and PIMCO Europe GmbH (Senth Street, Scans Branch, INK), PIMCO Europe GmbH (Senthal) supervised W1 (I) Italian Branch, INK Branch, Spanis Branch (INK) Branch are additionally supervised W1 (I) Italian Branch, INK Branch, Spanis Branch (INK) Branch are defined and Italian Branch (INK) Branch, UK Branch, Spanis Branch (INK) Branch are defined and Street (Sectise V1) (I) Italian Branch, INK Branch, Spanis Branch (INK) Branch are defined are scale and Street (Sectise V1) (I) Italian Branch (IK) Branch, Spanis Branch (IK) Branch are defined are scale are adviser in a scale and the V1 (VIK) (I). The talian Branch, INK Bran