PIMCO Balanced Income and Growth Fund

INSTITUTIONAL CLASS ACCUMULATION SHARES

Fund Description

The Fund will utilize a global multi-sector strategy that seeks to combine the Investment Advisor's total return investment process and philosophy with income maximization. Portfolio construction is founded on the principle of diversification across a broad range of equity and global fixed income securities

Potential Investor Benefits

- Innovative approach to the multi-asset income space, providing the potential for both income and growth.
- Access to PIMCO's expertise in multi-asset investing across global fixed income, global equities, and additional macro-driven tactical strategies in a stable, yet flexible 60/40 construct.

Potential Fund Advantage The Fund leverages PIMCO's industry-leading macroeconomic views, time-tested investment process, and robust quantitative capabilities. PBIG is thoughtfully-designed as a diversified and stable multi-asset strategy composed of global core equities, flexible incomeoriented fixed income, and tactical flexibility intended to provide a ballast in clients' portfolios across all market environments.

Risk and Reward profile Credit and Default Risk: A decline in the financial health of an issuer of a fixed income security can lead to an inability or unwillingness to repay a loan or meet a contractual obligation. This could cause the value of its bonds to fall or become worthless. Funds with high exposures to non-investment grade securities have a higher to fail or become wortness. Funds with high exposures to hon-investment grade securities have a higher exposure to this risk. **Currency Risk**: Changes in exchange rates may cause the value of investments to decrease or increase. **Equity Risk**: The value of equity or equity related securities may be affected by stock market movements. Drivers of price fluctuations include general economic and political factors as well as industry or company specific factors. **Derivatives and Counterparty Risk**: The use of certain derivatives could result in the fund having a greater or more volatile exposure to the underlying assets and an increased exposure to counterparty risk. This may expose the fund to larger gains or losses associated with market movements or in relation to a trade counterparty being unable to meet its obligations. **Emerging Markets Risk**: Emerging markets and especially forotice markets, caparally carry greater political legal, counterparty and operational risk. markets, and especially frontier markets, generally carry greater political, legal, counterparty and operational risk. Investments in these markets may expose the fund to larger gains or losses. Liquidity Risk: Difficult market conditions could result in certain securities becoming hard to sell at a desired time and price. Interest Rate Risk: Changes in interest rates will usually result in the values of bond and other debt instruments moving in the opposite direction (e.g. a rise in interest rates likely leads to fall in bond prices). Mortgage Related and Other Asset Backed Securities Risks: Mortgage or asset backed securities are subject to similar risks as other fixed income securities, and may also be subject to prepayment risk and higher levels of credit and liquidity risk.

Morningstar Rating[™] ★ ★ ★

Key Facts

	Accumulation
Bloomberg Ticker	PGMAUIA
ISIN	IE00B639QY17
Sedol	B639QY1
CUSIP	G70975787
Valoren	10011826
WKN	A0RF98
Inception Date	15/04/2009
Distribution	-
Unified Management Fee	0.95% p.a.
Fund Type	UCITS
Portfolio Manager	Emmanuel S. Sharef, Erin Browne, Daniel J. Ivascyn, Joshua Anderson
Total Net Assets	1.5 (USD in Billions)
Fund Base Currency	USD
Share Class Currency	USD

ΡΙΜΟΟ

Marketing Communication

Accumulation

ESG Category Article 6 Funds: Article 6 funds do not have sustainable investment as its objective, nor do they promote environmental and/or social characteristics. While such funds integrate sustainability risks into its investment policy (as further outlined in the Prospectus) and this integration process forms part of the investment level due diligence of the fund, ESG information is not the sole or primary consideration for any investment decision with respect to the fund. ESG capabilities information provided are for informational purposes only. As the Fund is actively managed and does not promote environmental or social characteristics, the climate related holdings are not static and may vary considerably overtime.

MANAGER

PIMCO Global Advisors (Ireland) Limited

INVESTMENT ADVISOR PIMCO LLC

For questions regarding the PIMCO Funds: Global

Investors Series plc, please call +353 1 7769990. Retail investors should contact their Financial intermediary.

pimco.com

PIMCO BALANCED INCOME AND GROWTH FUND

ΡΙΜΟΟ

Past performance does not predict future results.

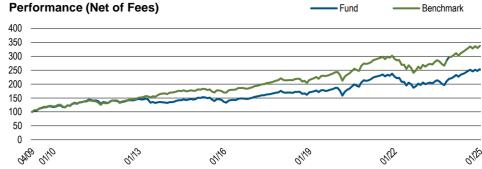


Chart shows performance from the first month-end, rebased to 100, for the oldest share class. Source: PIMCO

Fund Statistics

Effective Duration (yrs)	1.88
Benchmark Duration (yrs)	2.39
Equity (%)	62.76
Number of Stocks	386
Weighted Average Market Cap (\$M)	535,262
Trailing P/E Ratio	16.49
Forward P/E Ratio	15.40
Price/Sales	2.36
Price/Book	3.28
Dividend Yield	2.41

Past performance does not predict future results.

Performance (Net of Fees)	1 Mo.	3 Mos.	6 Mos.	1 Yr.	3 Yrs.	5 Yrs.	10 Yrs.	SI
Institutional, Acc (%)	2.62	3.29	5.04	14.74	3.76	6.39	5.70	6.09
Benchmark (%)	2.23	2.77	4.45	12.97	4.99	6.74	6.71	_

Past Performance is not a guarantee or reliable indicator of future results and no guarantee is being made that similar returns will be achieved in the future.

Past performance does not predict future results.								
Performance (Net of Fees)	Jan'2020-Jan'2021	Jan'2021-Jan'2022	Jan'2022-Jan'2023	Jan'2023-Jan'2024	Jan'2024-Jan'2025			
Institutional, Acc (%)	13.71	7.30	-9.31	7.36	14.74			
Benchmark (%)	12.03	6.86	-7.60	10.85	12.97			

The following information is additional to, and should be read only in conjunction with, the calendar year performance data presented below

Past performance does not predict future results.											
Calendar Year (Net of Fees)	2015	2016	2017	2018	2019	2020	2021	2022	2023	2024	YTD
Institutional, Acc (%)	-0.90	4.18	14.18	-5.16	15.57	14.59	11.01	-17.06	11.40	12.78	2.62
Benchmark (%)	-0.80	6.45	15.18	-4.86	19.18	12.65	10.28	-15.32	16.36	10.77	2.23

The benchmark is the Inception to November 28, 2023 60% MSCI All Country World Index (ACWI) and 40% Bloomberg Global Aggregate USD Hedged Index. November 29, 2023 onwards 60% MSCI All Country World Index (ACWI) and 40% Bloomberg US Aggregate Bond Index

All periods longer than one year are annualised. SI is the performance since inception.

ABOUT THE BENCHMARK

The fund is considered to be actively managed in reference to the below benchmark as further outlined in the prospectus and key investor information document / key information document.

The MSCI ACWI Index is a free float-adjusted market capitalization weighted index that is designed to measure the equity market performance of developed and emerging markets. The Index consists of a group of country indices comprising developed and emerging market country indices. It is not possible to invest directly in an unmanaged index. Bloomberg U.S. Aggregate Bond Index represents securities that are SEC-registered, taxable, and dollar denominated. The index covers the U.S. investment grade fixed rate bond market, with index components for government and corporate securities, mortgage pass-through securities, and asset-backed securities. These major sectors are subdivided into more specific indices that are calculated and reported on a regular basis. It is not possible to invest directly in an unmanaged index.

Unless otherwise stated in the prospectus or in the relevant key investor information document/ key information document, the Fund is not managed against a particular benchmark or index, and any reference to a particular benchmark or index in this factsheet is made solely for risk or performance comparison purposes. ⁺

PIMCO BALANCED INCOME AND GROWTH FUND

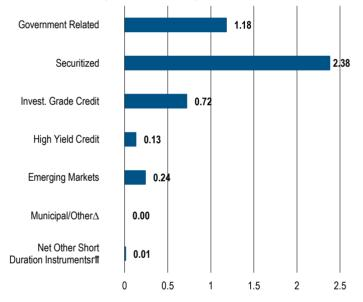
ΡΙΜΟΟ

Top 10 Holdings (%MV)*

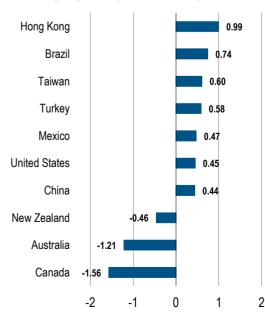
FNMA TBA 6.5% NOV 30YR	4.0
FNMA TBA 5.5% NOV 30YR	2.1
U S TREASURY NOTE	1.9
FNMA TBA 6.0% NOV 30YR	1.7
APPLE INC	1.7
MICROSOFT CORP	1.7
AMAZON.COM INC	1.4
FNMA PASS THRU 30YR #SD4977	1.3
U S TREASURY INFLATE PROT BD	1.2
JOHNSON & JOHNSON *Top 10 holdings as of 30/09/2024, excluding derivatives.	1.2

Source: PIMCO

Sector Allocation (Duration in Years)

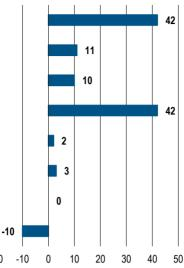


Top 10 Currency Exposure (% Market Value)

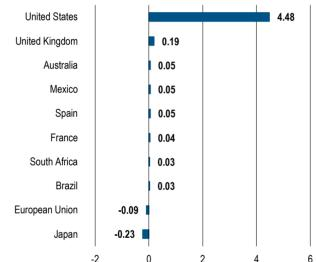


Asset Allocation (%MV)

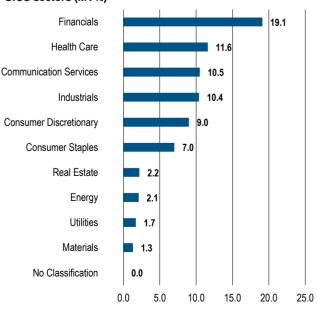




Top 10 Country Exposure by Currency of Settlement – Fixed Income (Duration in Years)



-2 0 2 4 6 Countries are categorized by currency of settlement. EMU-member countries reflect the country of exposure for EUR-denominated securities. Europe represents European Union instruments that cannot be separated by specific country. Source: PIMCO



GICS sectors (MV%)

pimco.com

ΡΙΜΟΟ

The PIMCO GIS Balanced Income and Growth Fund was previously known as the PIMCO GIS Global Core Asset Allocation Fund. The Fund changed its name to PIMCO Balanced income and Growth Fund on Nov 29th, 2023. For more information, please refer to the prospectus of the fund and to the KIID/KID. ^{AW}here permitted by the investment guidelines stated in the portfolios offering documents, "other" may include exposure to, convertibles, preferred, common stock, equity-related securities, and Yankee bonds.^{(IN}Net Other Short Duration Instruments includes securities and other instruments (except instruments tied to emerging markets by country of risk) with an effective duration less than one year and rated investment grade or higher or, if unrated, determined by PIMCO to be of comparable quality, commingled liquidity funds, uninvested cash, interest receivables, net unsettled trades, broker money, short duration derivatives and derivatives offsets. With respect to certain categories of short duration securities, the Adviser reserves the discretion to require a minimum credit rating higher than investment grade for inclusion in this category. Derivatives Offsets includes offsets associated with investments in futures, swaps and other derivatives. Such offsets may be taken at the notional value of the derivative position. Negative allocations may result from derivative positions and unsettled trades and does not imply the fund is short cash, is levered, or that the derivatives are not fully cash backed. Duration is the sensitivity of a fixed income security, to a change in interest rates. The longer the duration of the fund. Morningstar ratings are shown for funds with 4 or 5 star ratings only. Other share classes ratings are either lower or unavailable. A rating is not a recommendation to buy, sell or hold a fund. Copyright © 2025 Morningstar Ltd. All Rights Reserved. The information contained herein: (1) is proprietary to Morningstar and/or its content providers; (2) may not be copied or distributed; and (3) is not warra

Marketing Communication: This is a marketing communication. This is not a contractually binding document and its issuance is not mandated under any law or regulation of the European Union or the United Kingdom. This marketing communication does not include sufficient detail to enable the recipient to make an informed investment decision. Please refer to the Prospectus of the UCITS and to the KIID/KID before making any final investment decisions.

For professional use only: Per the information available to us you fulfill the requirements to be classified as professional clients as defined in the MiFiD II Directive 2014/65/EU Annex II Handbook. Please inform us if otherwise. The services and products described in this communication are only available to professional clients as defined in the MiFiD II Directive 2014/65/EU Annex II Handbook. Please inform us if otherwise. The services and products described in the Financial Conduct Authority's Handbook. This communication is not a public offer and individual investors should not rely on this document. Opinion and estimates offered constitute our judgment and are subject to change without notice, as are statements of financial market trends, which are based on current market conditions. We believe the information provided here is reliable, but do not warrant its accuracy or completeness.

For qualified investor use only: Per the information available to us you fulfill the requirements to be classified as professional clients as defined by the Swiss Collective Investment Schemes Act of 23 June 2006 ("CISA"). The information provided herein does not constitute an offer of the product incorporated in Ireland, in Switzerland pursuant to the Swiss Federal Law on Financial Services ("FinSA") and its implementing ordinance. This is solely an advertisement pursuant to FinSA and its implementing ordinance for the product. Swiss representative and paying agent : BNP PARIBAS, Paris, Zurich branch, Selnaustrasse 16, 8002 Zurich, Switzerland. The prospectus, articles of association, Key Information Document(s) and annual and semi-annual financial reports of the product may be obtained free of charge from the Swiss representative.

Additional Information/Documentation: A Prospectus is available for PIMCO Funds and UCITS Key Investor Information Documents (KIIDs) (for UK investors) and Packaged retail and insurance-based investment products (PRIIPS) key information document (KIDs) are available for each share class of each the sub-funds of the Company. The Company's Prospectus can be obtained from www.fundinfo.com and is available in English, French, German, Italian, Portuguese and Spanish. The KIIDs and KIDs can be obtained from www.fundinfo.com and is available in English, French, German, Italian, Portuguese and Spanish. The KIIDs and KIDs can be obtained from www.fundinfo.com and are available in one of the official languages of each of the EU Member States into which each sub-fund has been notified for marketing under the Directive 2009/65/EC (the UCITS Directive). In addition, a summary of investor rights is available from www.pimcc.com. The summary is available in English. The sub-funds of the Company are currently notified for marketing into a number of EU Member States under the UCITS Directive. PIMCO Global Advisors (Ireland) Limited can terminate such notifications for any share class and/or sub-fund of the Company at any time using the process contained in Article 93a of the UCITS Directive.

PERFORMANCE AND FEES

PERFORMANCE AND FEES Past performance is not a guarantee or a reliable indicator of future results. The "gross of fees" performance figures, if included, are presented before management fees and custodial fees, but do reflect commissions, other expenses and reinvestment of earnings. The "net of fees" performance figures reflect the deduction of ongoing charges. All periods longer than one year are annualized. Investments made by a Fund and the results achieved by a Fund are not expected to be the same as those made by any other PIMCO-advised Fund, including those with a similar name, investment objective or policies. A new or smaller Fund's performance may not represent how the Fund is expected to or may perform in the long-term. New Funds have limited operating histories for investors to evaluate and new and smaller Fund's performance for expected to achieve investment and trading efficiencies. A Fund may be forced to sell a comparatively large portion of its portfolio to meet significant shareholder redemptions for cash, or hold a comparatively large portion of its portfolio in cash due to significant share purchases for cash, in each case when the Fund otherwise would not seek to do so, which may adversely affect performance. Investments made by a Fund and the results achieved by a Fund are not expected to be the same as those made by any other PIMCO-advised Fund, including those with a similar name, investment objective or policies. A new or smaller Fund's performance may not represent how the Fund is expected to or may perform in the long-term. New Funds have limited operating histories for investors to evaluate and new and smaller Funds may not attract sufficient assets to achieve investment and trading efficiencies. A Fund may be forced to sell a comparatively large portion of its portfolio to meet significant shareholder redemptions for cash, or hold a comparatively large portion of its portfolio in cash due to significant share purchases for cash, in each case when the Fund otherwise would not seek to

Outlook: Statements concerning financial market trends or portfolio strategies are based on current market conditions, which will fluctuate. There is no guarantee that these investment strategies will work under all market conditions or are appropriate for all investors and each investor should evaluate their ability to invest for the long term, especially during periods of downturn in the market. Outlook and strategies are subject to change without notice.

PIMCO GIS Funds: Global Investors Series plc is an open-ended investment company with variable capital and with segregated liability between Funds incorporated on 10 December, 1997 and is authorised in Ireland by the Central Bank as an undertaking for collective investment in transferable securities pursuant to the European Communities (Undertakings for Collective Investment in Transferable Securities) Regulations, 2011 (S.I. No. 352 of 2011) as amended. The information is not for use within any country or with respect to any person(s) where such use could constitute a violation of the applicable law. The information contained in this communication is intended to supplement information contained in the prospectus for this Fund and must be read in conjunction therewith. Investors should consider the investment objectives, risks, charges and expenses of these Funds carefully before investing. This and other information is contained in the Fund's prospectus. Please read the prospectus carefully before you invest or send money. Past performance is not a guarantee or a reliable indicator of future results and no guarantee is being made that similar returns will be achieved in the future. Returns are net of fees and other expenses and include reinvestment of dividends. The performance data represents past performance and investment return and principal value will fluctuate so that the PIMCO GIS Funds shares, when redeemed, may be worth more or less than the original cost. Potential differences in performance figures are due to rounding. The Fund may invest in non-U.S. or non-Euro currency fluctuations and political or economic uncertainty. For informational purposes only. Please note that not all Funds are registered for sale in every jurisdiction. Please contact PIMCO for more information. For additional information and/or a copy of the Fund's prospectus, please contact the Administrator: State Street Fund Services (Ireland) Limited, Telephone +353-1-776-0142, Fax +353-1-562-5517. © 2025

(Ireland) Limited, Telephone +353-1-776-0142, Fax +353-1-562-5517. © 2025 PIMCO Europe Ltd (Company No. 2604517, 11 Baker Street, London W1U 3AH, United Kingdom) is authorised and regulated by the Financial Conduct Authority (FCA) (12 Endeavour Square, London E20 1JN) in the UK. The services provided by PIMCO Europe Ltd are not available to retail investors, who should not rely on this communication but contact their financial adviser. Since PIMCO Europe Edd services and products are provided exclusively to professional clients, the appropriateness of such is always affirmed. PIMCO Europe GmbH (Company No. 192083, Seidlstr. 24-24a, 80335 Munich, Germany), PIMCO Europe GmbH Halian Branch (Company No. 10005 T721, Ireland), PIMCO Europe GmbH Hist Branch (Company No. 19042, S7B Harcourt Street Dublin D02 F721, Ireland), PIMCO Europe GmbH Hist Branch (Company No. 99462, S7B Harcourt Street Dublin D02 F721, Ireland), PIMCO Europe GmbH KI Branch (Company No. 19042, S7B Harcourt Street Dublin D02 F721, Ireland, PIMCO Europe GmbH French, Irish Branch (Company No. 99462, S7B Harcourt Street Aussmann, 75009 Paris, France) are authorised and regulated by the German Federal Financial Supervisory Authority (BaFin) (Marie- Curie-Stz. 24-28, 60439 Frankfurt am Main) in Germany in accordance with Section 15 of the German Securities Institutions Act (WolG). The Italian Branch, UK Branch, UK Branch, Harcourdance with Article 27 of the Italian Consolidated Financial Act; (2) Irish Branch: the Commissione Nazionale per le Società e la Borsa (CONSOB) (Giovanni Battista Martini, 3 - 00198 Rome) in accordance with Regulation 43 of the European Union (Markets in Financial Act; (2) Irish Branch: the Regulations 2017, as amended, (3) UK Branch, the Financial Conduct Authority (FCA) (12 Endeavour Square. London E20 JJN); (4) Spanish Branch: the Commissione Vazionale per le Società e la Borsa (CONSOB) (Giovanni Battista Martini, 3 - 00198 Rome) in accordance with Article 27 of the European Union (Markets in Financial Act; (2) Iri