Diversified Income Fund

INSTITUTIONAL CLASS ACCUMULATION AND INCOME **SHARES**

Fund Description

The Diversified Income Fund provides efficient access to broad global credit market exposure by investing primarily in a diversified pool of corporate and emerging market fixed income securities of varying maturities. The Fund holds both non-US dollar denominated fixed income securities and non-US dollar currency positions.

Potential Investor Benefits

This Fund offers a potentially higher yielding alternative to core fixed income portfolios and low correlation to US, Japanese and German government interest rates.

Potential Fund Advantage The fund benefits from a diversified approach to macroeconomic views on credit trends, interest rates, duration, currencies and curve positioning.

Risk and Reward profile

Credit and Default Risk: A decline in the financial health of an issuer of a fixed income security can lead to an inability or unwillingness to repay a loan or meet a contractual obligation. This could cause the value of its bonds to fall or become worthless. Funds with high exposures to non-investment grade securities have a higher exposure to this risk. **Currency Risk:** Changes in exchange rates may cause the value of investments to decrease or increase. **Derivatives and Counterparty Risk:** The use of certain derivatives could result in the fund having a greater or more volatile exposure to the underlying assets and an increased exposure to counterparty with the fund having a greater or more wolatile to be a set of the underlying assets and an increased exposure to counterparty with the fund having a greater or more volatile to be a set of the underlying assets and an increased exposure to counterparty with the fund having a greater or more wolatile to be a set of a set of with the set of a s risk. This may expose the fund to larger gains or losses associated with market movements or in relation to a trade counterparty being unable to meet its obligations. **Emerging Markets Risk**: Emerging markets, and especially frontier markets, generally carry greater political, legal, counterparty and operational risk. Investments in these markets may expose the fund to larger gains or losses. Liquidity Risk: Difficult market conditions could result in certain securities becoming hard to sell at a desired time and price. Interest Rate Risk: Changes in interest rates will usually result in the values of bond and other debt instruments moving in the opposite direction (e.g. a rise in interest rates likely leads to fall in bond prices). Mortgage Related and Other Asset Backed Securities Risks: Mortgage or asset backed securities are subject to similar risks as other fixed income securities, and may also be subject to prepayment risk and higher levels of credit and liquidity risk.

Kev Facts

| | Accumulation | Income | | | | |
|---------------------------|---|--------------|--|--|--|--|
| Bloomberg Ticker | PGDIFIA | PIMDIFI | | | | |
| ISIN | IE00B0C18065 | IE00B138GV00 | | | | |
| Sedol | B0C1806 | B138GV0 | | | | |
| CUSIP | G7096X662 | G7098B114 | | | | |
| Valoren | 2287647 | 2812076 | | | | |
| WKN | A0J2S2 | A0Q89F | | | | |
| Inception Date | 30/06/2005 | 8/9/2008 | | | | |
| Distribution | - | Quarterly | | | | |
| Unified Management Fee | 0.69% p.a. | 0,69% p.a. | | | | |
| Fund Type | UC | CITS | | | | |
| Portfolio Manager | Sonali Pier, Alfred Murata, Charles Watford, Regina Borromeo, Daniel J. Ivascyn | | | | | |
| Total Net Assets | 8.8 (USD in Billions) | | | | | |
| Fund Base Currency | USD | | | | | |
| Share Class Currency | U | SD | | | | |

ESG Category Article 6 Funds: Article 6 funds do not have sustainable investment as its objective, nor do they promote environmental and/or social characteristics. While such funds integrate sustainability risks into its investment policy (as further outlined in the Prospectus) and this integration process forms part of the investment level due diligence of the fund, ESG information is not the sole or primary consideration for any investment decision with respect to the fund. ESG capabilities information provided are for informational purposes only. As the Fund is actively managed and does not promote environmental or social characteristics, the climate related holdings are not static and may vary considerably overtime.

MANAGER

PIMCO Global Advisors (Ireland) Limited

INVESTMENT ADVISOR PIMCO LLC

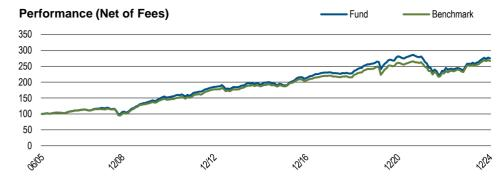
For questions regarding the PIMCO Funds: Global Investors Series plc, please call +353 1 7769990. Retail investors should contact their Financial intermediary.

pimco.com

DIVERSIFIED INCOME FUND

ΡΙΜΟΟ

Past performance does not predict future results.



| Fund Statistics | |
|--|------|
| Effective Duration (yrs) | 5.12 |
| Benchmark Duration (yrs) | 5.21 |
| Current Yield (%)⊕ | 5.05 |
| Estimated Yield to Maturity (%) \oplus | 7.05 |
| Annualised Distribution Yield (%) [†] | 5.78 |
| Average Coupon (%) | 4.80 |
| Effective Maturity (yrs) | 9.11 |
| | |

Eurod Statistics

Chart shows performance from the first month-end, rebased to 100, for the oldest share class. Source: PIMCO

Past performance does not predict future results.

| Performance (Net of Fees) | 1 Mo. | 3 Mos. | 6 Mos. | 1 Yr. | 3 Yrs. | 5 Yrs. | 10 Yrs. | SI |
|---------------------------|-------|--------|--------|-------|--------|--------|---------|------|
| Institutional, Acc (%) | -0.83 | -0.65 | 4.48 | 6.80 | -0.72 | 1.07 | 3.69 | 5.32 |
| Institutional, Inc (%) | -0.86 | -0.64 | 4.42 | 6.75 | -0.72 | 1.06 | 3.69 | 5.36 |
| Benchmark (%) | -0.96 | -1.01 | 3.97 | 5.66 | 0.47 | 1.69 | 3.62 | _ |

Past Performance is not a guarantee or reliable indicator of future results and no guarantee is being made that similar returns will be achieved in the future.

Past performance does not predict future results.

| Performance (Net of Fees) | Dec'2019-Dec'2020 | Dec'2020-Dec'2021 | Dec'2021-Dec'2022 | Dec'2022-Dec'2023 | Dec'2023-Dec'2024 |
|---------------------------|-------------------|-------------------|-------------------|-------------------|-------------------|
| Institutional, Acc (%) | 7.86 | -0.11 | -16.30 | 9.48 | 6.80 |
| Institutional, Inc (%) | 7.83 | -0.10 | -16.28 | 9.48 | 6.75 |
| Benchmark (%) | 6.60 | 0.62 | -13.42 | 10.84 | 5.66 |

The following information is additional to, and should be read only in conjunction with, the calendar year performance data presented below

| Past performance does not predict future results. | | | | | | | | | | | |
|---|------|-------|-------|------|-------|-------|------|-------|--------|-------|------|
| Calendar Year (Net of Fees) | 2014 | 2015 | 2016 | 2017 | 2018 | 2019 | 2020 | 2021 | 2022 | 2023 | YTD |
| Institutional, Acc (%) | 4.02 | -0.63 | 11.98 | 8.40 | -1.26 | 14.34 | 7.86 | -0.11 | -16.30 | 9.48 | 6.80 |
| Institutional, Inc (%) | 4.00 | -0.59 | 11.98 | 8.41 | -1.31 | 14.40 | 7.83 | -0.10 | -16.28 | 9.48 | 6.75 |
| Benchmark (%) | 5.48 | 0.16 | 9.81 | 7.29 | -2.23 | 13.68 | 6.60 | 0.62 | -13.42 | 10.84 | 5.66 |

Current MIFID legislation prevents us from reporting performance data for funds with less than a 12 month track record.

The benchmark is the Inception to November 9, 2015 1/3 each-BBG Global Aggregate Credit Component USD Hdgd; ICE BofAML Global High Yield BB-B Rated Constrained USD Hdgd; JPM EMBI Global. November 10, 2015 onwards 1/3 each - BBG Global Aggregate Credit ex Emerging Markets, USD Hedged; ICE BofAML BB-B Rated Developed Markets High Yield Constrained Index, USD Hedged; and JPM EMBI Global, USD Hdgd.

All periods longer than one year are annualised. SI is the performance since inception.

ABOUT THE BENCHMARK

The fund is considered to be actively managed in reference to the below benchmark as further outlined in the prospectus and key investor information document / key information document.

The Bloomberg Global Aggregate Credit ex Emerging Markets (USD Hedged) provides a broad-based measure of the global developed markets investment-grade fixed income markets. The ICE BofAML BB-B Rated Developed Markets High Yield Constrained Index (USD Hedged) tracks the performance of below investment grade bonds of corporate issuers domiciled in developed market countries rated BB1 through B3, based on an average of Moody's, S&P and Fitch. Qualifying bonds are capitalization-weighted provided the total allocation to an individual issuer (defined by Bloomberg tickers) does not exceed 2%. Issuers that exceed the limit are reduced to 2% and the face value of each of their bonds is adjusted on a pro-rate basis. Similarly, the face value of bonds of all other issuers that fall below the 2% cap are increased on a pro-rate basis. The index is rebalanced on the last calendar day of the month. The JPMorgan EMBI Global (USD Hedged) tracks total returns for U.S. dollar-denominated debt instruments issued by emerging market sovereign and quasi-sovereign entities, Brady bonds, loans, Eurobonds and local market instruments. It is not possible to invest in an unmanaged index.

Unless otherwise stated in the prospectus or in the relevant key investor information document/ key information document, the Fund is not managed against a particular benchmark or index, and any reference to a particular benchmark or index in this factsheet is made solely for risk or performance comparison purposes.[∓]

DIVERSIFIED INCOME FUND

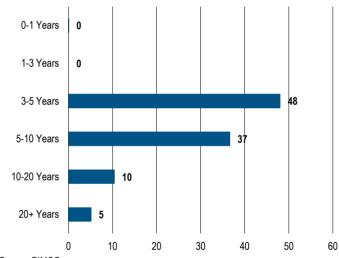
ΡΙΜΟΟ

Top 10 Holdings (%MV)*

| FNMA TBA 6.0% NOV 30YR | 3.2 |
|---|-----|
| FNMA TBA 6.5% NOV 30YR | 2.9 |
| U S TREASURY BOND | 2.9 |
| FNMA TBA 6.5% OCT 30YR | 2.8 |
| FNMA TBA 5.5% NOV 30YR | 1.4 |
| FNMA TBA 4.0% NOV 30YR | 1.3 |
| U S TREASURY BOND | 1.1 |
| FNMA TBA 5.0% NOV 30YR | 1.1 |
| MUNDYS SPA SR UNSEC | 0.9 |
| REPUBLIC OF ARGENTINA *Top 10 holdings as of 30/09/2024, excluding derivatives | 0.7 |

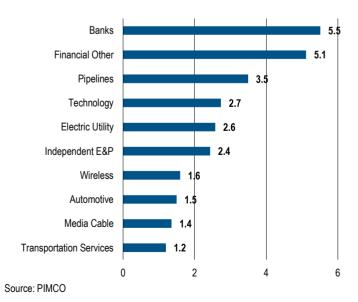
*Top 10 holdings as of 30/09/2024, excluding derivatives. Source: PIMCO

Maturity (%MV)



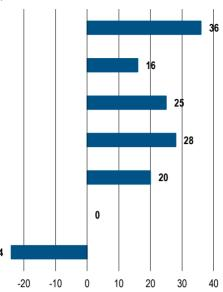
Source: PIMCO

Top 10 Industries (%MV)

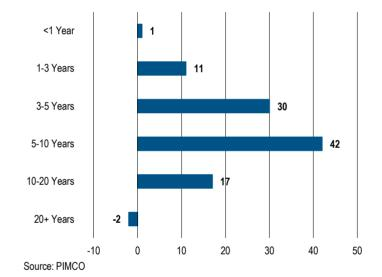


Sector Allocation (%MV)





Duration (%DWE)



Top 10 Currency Exposure (%MV)



Source: PIMCO

pimco.com

PIMCO

PIMCO.com PPIMCO calculates a Fund's Estimated Yield to Maturity by averaging the yield to maturity of each security held in the Fund on a market weighted basis. PIMCO sources each security's yield to maturity from PIMCO's Portfolio Analytics database. When not available in PIMCO's Portfolio Analytics database, PIMCO sources the security's yield to maturity for that security from a PIMCO's portfolio Analytics database, PIMCO sources the security's yield to maturity for that security from a PIMCO's portfolio Analytics database. PIMCO sources the security's yield to maturity for that security form a PIMCO's portfolio Analytics database. PIMCO sources the security's yield to maturity for that security form a PIMCO's portfolio Analytics database. PIMCO sources the security's yield to maturity for that security form a PIMCO's portfolio Analytics database. PIMCO sources the security's yield to maturity form that security form a PIMCO's portfolio Analytics database. PIMCO sources the security's yield to maturity form PIMCO's portfolio Analytics database. PIMCO's portfolio Analytics da

Crown Fund Rating: A rating is not a recommendation to buy, sell or hold a fund. Past performance is not an indicator of future results.

Marketing Communication: This is a marketing communication. This is not a contractually binding document and its issuance is not mandated under any law or regulation of the European Union or the United Kingdom. This marketing communication does not include sufficient detail to enable the recipient to make an informed investment decision. Please refer to the Prospectus of the UCITS and to the KIID/KID before making any final investment decisions.

For professional use only: Per the information available to us you fulfill the requirements to be classified as professional clients as defined in the MiFiD II Directive 2014/65/EU Annex II Handbook. Please inform us if otherwise. The services and products described in this communication are only available to professional clients as defined in the MiFiD II Directive 2014/65/EU Annex II Handbook and its implementation of local rules and as defined in the Financial Conduct Authority's Handbook. This communication is not a public offer and individual investors should not rely on this document. Opinion and estimates offered constitute our judgment and are subject to change without notice, as are statements of financial market trends, which are based on current market conditions. We believe the information provided here is reliable, but do not warrant its accuracy or completeness.

For qualified investor use only: Per the information available to us you fulfill the requirements to be classified as professional clients as defined by the Swiss Collective Investment Schemes Act of 23 June 2006 ("CISA"). The information provided herein does not constitute an offer of the product incorporated in Ireland, in Switzerland pursuant to the Swiss Federal Law on Financial Services ("FinSA") and its implementing ordinance. This is solely an advertisement pursuant to FinSA and its implementing ordinance for the product. Swiss representative and paying agent : BNP PARIBAS, Paris, Zurich branch, Selnaustrasse 16, 8002 Zurich, Switzerland. The prospectus, articles of association, Key Information Document(s) and annual and semi-annual financial reports of the product may be obtained free of charge from the Swiss representative.

Additional Information/Documentation: A Prospectus is available for PIMCO Funds and UCITS Key Investor Information Documents (KIIDs) (for UK investors) and Packaged retail and insurance-based investment products (PRIIPS) key information document (KIDs) are available for each share class of each the sub-funds of the Company. The Company's Prospectus can be obtained from www.fundinfo.com and is available in English, French, German, Italian, Portuguese and Spanish. The KIIDs and KIDs can be obtained from www.fundinfo.com and are available in one of the official languages of each of the EU Member States into which each sub-fund has been notified for marketing under the Directive 2009/65/EC (the UCITS Directive). In addition, a summary of investor rights is available from www.pimco.com. The summary is available in English. The sub-funds of the Company are currently notified for marketing into a number of EU Member States under the UCITS Directive. PIMCO Global Advisors (Ireland) Limited can terminate such notifications for any share class and/or sub-fund of the Company at any time using the process contained in Article 93a of the UCITS Directive.

PERFORMANCE AND FEES

PERFORMANCE AND FEES Past performance is not a guarantee or a reliable indicator of future results. The "gross of fees" performance figures, if included, are presented before management fees and custodial fees, but do reflect commissions, other expenses and reinvestment of earnings. The "net of fees" performance figures reflect the deduction of ongoing charges. All periods longer than one year are annualized. Investments made by a Fund and the results achieved by a Fund are not expected to be the same as those made by any other PIMCO-advised Fund, including those with a similar name, investment objective or policies. A new or smaller Fund's performance may not represent how the Fund is expected to or may perform in the long-term. New Funds have limited operating histories for investors to evaluate and new and smaller Fund's performance may not represent how the Fund is expected to or may perform of its portfolio in cash due to significant share purchases for cash, in each case when the Fund otherwise would not seek to do so, which may adversely affect performance. Investments made by a Fund and the results achieved by a Fund are not expected to be the same as those made by any other PIMCO-advised Fund, including those with a similar name, investments made by a Fund and the results achieved by a Fund are not expected to be the same as those made by any other PIMCO-advised Fund, including those with a similar name, investment objective or policies. A new or smaller Fund's performance may not represent how the Fund is expected to or may perform in the long-term. New Funds have limited operating histories for investors to evaluate and new and smaller Funds may not attract sufficient assets to achieve investment and trading efficiencies. A Fund may be forced to sell a comparatively large portion of its portfolio to meet significant shareholder redemptions for cash, or hold a comparatively large portion of its portfolio in cash due to significant share purchases for cash, in each case when the Fund otherwise would no

Outlook: Statements concerning financial market trends or portfolio strategies are based on current market conditions, which will fluctuate. There is no guarantee that these investment strategies will work under all market conditions or are appropriate for all investors and each investor should evaluate their ability to invest for the long term, especially during periods of downturn in the market. Outlook and strategies are subject to change without notice.

PIMCO GIS Funds: Global Investors Series plc is an open-ended investment company with variable capital and with segregated liability between Funds incorporated on 10 December, 1997 and is authorised in Ireland by the Central Bank as an undertaking for collective investment in transferable securities pursuant to the European Communities (Undertakings for Collective Investment in Transferable Securities) Regulations, 2011 (S.I. No. 352 of 2011) as amended. The information is not for use within any country or with respect to any person(s) where such use could constitute a violation of the applicable law. The information contained in this communication is intended to supplement information contained in the prospectus for this Fund and must be read in conjunction therewith. Investors should consider the investment objectives, risks, charges and expenses of these Funds carefully before investing. This and other information is contained in the Fund's prospectus. Please read the prospectus carefully before you invest or send money. Past performance is not a guarantee or a reliable indicator of future results and no guarantee is being made that similar returns will be achieved in the future. Returns are net of fees and other expenses and include reinvestment of dividends. The performance data represents past performance and investment return and principal value will fluctuate so that the PIMCO GIS Funds shares, when redeemed, may be worth more or less than the original cost. Potential differences in performance figures are due to rounding. The Fund may invest in non-U.S. or non-Euro currency fluctuations and political or economic uncertainty. For informational purposes only. Please note that not all Funds are registered for sale in every jurisdiction. Please contact PIMCO for more information. For additional information and/or a copy of the Fund's prospectus, please contact the Administrator: State Street Fund Services (Ireland) Limited, Telephone +353-1-776-0142, Fax +353-1-562-5517. © 2025

(Ireland) Limited, Telephone +353-1-776-0142, Fax +353-1-562-5517. © 2025 **PIMCO Europe Ltd** (Company No. 2604517, 11 Baker Street, London W1U 3AH, United Kingdom) is authorised and regulated by the Financial Conduct Authority (FCA) (12 Endeavour Square, London E20 JN) in the UK. The services provided by PIMCO Europe Ltd are not available to retail investors, who should not rely on this communication but contact fembH (Company No. 192083, SeidIstr, 24-24a, 80355 Munich, Germany), PIMCO Europe GmbH tailain Branch (Company No. 10005170963, Via Turati nn. 25/27 (angolo via Cavalieir n. 4) 20127 Milano, Italy), PIMCO Europe GmbH rish Branch (Company No. 10005170963, Via Turati nn. 25/27 (angolo via Cavalieir n. 4) 20127 Milano, Italy), PIMCO Europe GmbH rish Branch (Company No. 10005170963, Via Turati nn. 25/27 (angolo via Cavalieir n. 4) 20127 Milano, Italy), PIMCO Europe GmbH rish Branch (Dempany No. 918/26521 R. C. S. Patris, 50–52 Boulevard Haussmann, 75009 Paris, France) are authorised and regulated by the German Federal Financial Supervisory Authority (BaFin) (Marie-Curie-St. 24-28, 60439 Frankfurt am Main) in Germany in accordance with Section 15 of the German Securities institutions Act (WpIG). The Italian Branch, UK Branch, Soanish Branch and French Branch are additionally supervised by: (1) Italian Branch: the Commissione Nazonale per le Società e la Borsa (CONSOB) (Giovanni Battista Martini, 3 - 00198 Rome) in accordance with Article 27 of the Italian Consolidated Financial Act; (2) linis Branch: the Commissione Nazonale per le Società e la Borsa (CONSOB) (Biovanni Battista Martini, 3 - 00198 Rome) in accordance with Article 27 of the Italian Consolidated Financial Active Statista Martini, 3 - 00198 Rome) in accordance with Article 27 of the Italian Consolidated Iniancial Act; (2) linis Branch: the Central Bank of Ireland (New Wapping Street, North Wall Quay, Dublin 1 D01 F7X) in accordance with Article 27 of the Italian Consolidated Iniancial Active Statista Paris Cedex (SMWI) (Edison, 4, 28