Swisscanto (CH) Index Bond Fund Corp. EUR Responsible NTH1 CHF



Fund Description

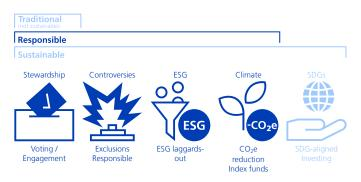
The fund's objective is to replicate the risk and return characteristics of the benchmark index. ESG criteria (environment, social, governance) are taken into account and exclusions and CO2e optimisations are applied. Deviations from the benchmark index are therefore possible.

The investment policy was amended on 29 October 2021 (formerly Swisscanto (CH) Index Bond Fund Corp. EUR).

Currency fluctuations between the currency of this share class and the investment currencies of this fund are hedged (portfolio currency hedging)*.

Product line and sustainability approaches in use

When selecting investments, the product lines and sustainability approaches illustrated below and described in the "Explanations regarding product lines and sustainability approaches" are used.



Note:

Light-coloured product lines and approaches are not applicable to the assets in question.
 Exclusions based on SVVK-ASIR are applied in all three product lines (Traditional (non-sustainable), Responsible and Sustainable).

Swisscanto Sustainability Rating




Profile/Suitability

This product is suitable for investors who

- have at least a short-term investment horizon.
- wish to participate in the development of the entire EUR corporate bond market and wish to benefit from the yield potential of the underlying benchmark index. An excess return compared to the benchmark index cannot be expected.

Risk Indicator



Fund Facts

CHF 90.52
CHF 90.84
CHF 87.47
Switzerland
CHF
EUR
28.02.
59570850
CH0595708501
SWCENTH SW
29.01.2021
14.03.2011
01.03.2021
CHF 74.32
CHF 849.18
821'091.464
Optimized Sampling
No
FTSE World Broad Investment-Grade Euro Corporate Bond Index Hedged in CHF
0.00%
0.00%
0.50%
0.00%
Swisscanto Fondsleitung AG, Zurich
Zürcher Kantonalbank
Zürcher Kantonalbank



Zürcher Kantonalbank

Performance



Indexed performance (left scale). Performance in percent (right scale).

Performance in %²

Since	Net ^a	Gross ^b	Benchmark
1 month	0.43	0.43	0.44
3 months	-0.03	-0.03	0.01
1 year	3.78	3.78	3.88
3 years p.a.	-1.02	-1.02	-1.04
Start p.a.	-1.81	-1.81	-1.84

Annual	Performance	in	% ^{1, 2}
--------	-------------	----	-------------------

Year	Net ^a	Gross ^b	Benchmark
YTD	0.67	0.67	0.67
2024	1.84	1.84	1.90
2023	5.79	5.79	6.09
2022	-14.05	-14.05	-14.50
2021	-0.28	-0.28	-0.24

Risk Figures

annualised/realised	1yr	3yrs	5yrs
Tracking Error	0.09%	0.18%	n.a.
Volatility Fund	2.77%	6.15%	n.a.
Volatility Benchmark	2.80%	6.26%	n.a.
Sharpe Ratio	0.89	-0.31	n.a.

Portfolio Data

	Fund	BM
Number of Positions	3'214	3'900
Modified Duration	4.32	4.35
Yield (without currency hedging)	3.22%	3.23%
Time to Maturity in Years	6.40	6.50
Average Coupon	2.55%	2.58%
Average Rating	A-	A-

¹ Year/period: Since start performance calculation or at the longest for the last 5 or 10 years/periods.

² Minor deviations can be caused by rounding errors.

^a The represented net value development less all regular fund fees due. Any further costs due, which can be charged directly to the fund assets, are disclosed in the fund prospectus.

 $^{\rm b}$ The gross performance indicated before deduction of any regular fund fees incurred.

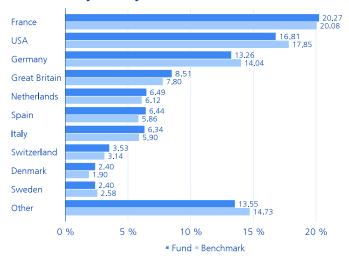
*Over or under- hedging may occur.

Breakdowns

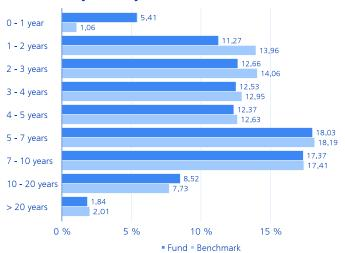
Breakdown by Sectors in %

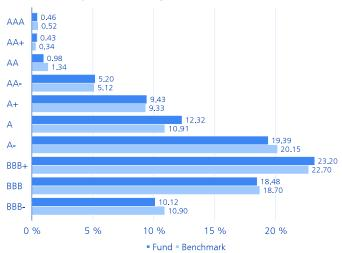
Financials 42.52 42.20 42.19 10 43.13 43.13 43.13 43.13 43.14 43.14 43.14 43.14 43.14 43.14 43.14 43.14 43.14 43.14 43.14 43.14 43.14 43.14 43.14 43.14 43.14 43.14 43.14 43.14 43.14 43.14 43.14 43.14 43.14 43.14 43.14 43.14 43.14 43.14 43.14 43.14 43.14 43.14 43.14 43.14 43.14 43.14 43.14 43.14 43.14 43.14 43.14 43.14 43.14 43.14 43.14 43.14 43.14 43.14 43.14 43.14 43.14 43.14 43.14 43.14 43.14 43.14 43.14 43.14 43.14 43.14 43.14 43.14 43.14 43.14 43.14 43.14 43.14 43.14 43.14 43.14 43.14 43.14 43.14 43.14 43.14 43.14 43.14 43.14 43.14 43.14 43.14 43.14 43.14 43.14 43.14 43.14 43.14 43.14 43.14 43.14 43.14 43.14 43.14 43.14 43.14 43.14 43.14 43.14 43.14 43.14 43.14 43.14 43.14 43.14 43.14 43.14 43.14 43.14 43.14 43.14 43.14 43.14 43.14 43.14 43.14 43.14 43.14 43.14 43.14 43.14 43.14 43.14 43.14 43.14 43.14 43.14 43.14 43.14 43.14 43.14 43.14 43.14 43.14 43.14 43.14 43.14 43.14 43.14 43.14 43.14 43.14 43.14 43.14 43.14 43.14 43.14 43.14 43.14 43.14 43.14 43.14 43.14 43.14 43.14 43.14 43.14 43.14 43.14 43.14 43.14 43.14 43.14 43.14 43.14 43.14 43.14 44.14 44.14 44.14 44.14 44.14 44.14 44.14 44.14 44.14 44.14 44.14 44.14 44.14 44.14 44.14 44.14 44.14 44.14 44.14 44.14 44.14 44.14 44.14 44.14 44.14 44.14 44.14 44.14 44.14 44.14 44.14 44.14 44.14 44.14 44.14 44.14 44.14 44.14 44.14 44.14 44.14 44.14 44.14 44.14 44.14 44.14 44.14 44.14 44.14 44.14 44.14 44.14 44.14 44.14 44.14 44.14 44.14 44.14 44.14 44.14 44.14 44.14 44.14 44.14 44.14 44.14 44.14 44.14 44.14 44.14 44.14 44.14 44.14 44.14 44.14 44.14 44.14 44.14 44.14 44.14 44.14 44.14 44.14 44.14 44.14 44.14 44.14 44.14 44.14 44.14 44.14 44.14 44.14 44.14 44.14 44.14 44.14 44.14 44.14 44.14 44.14 44.14 44.14 44.14 44.14 44.14 44.14 44.14 44.14 44.14 44.14 44.14 44.14 44.14 44.14 44.14 44.14 44.14 44.14 44.14 44.14 44.14 44.14 44.14 44.14 44.14 44.14 44.14 44.14 44.14 44.14 44.14 44.14 44.14 44.14 44.14 44.14 44.14 44.14 44.14 44.14 44.14 44.14 44.14 44.14 44.14 44.14 44.14 44.14 44.14 44.14 44.14 44.14 44.14 44.14 44.14 44.14 44.14 44.14 44.14 44.14 44.14 44.14 44.1

Breakdown by Country in %



Breakdown by Maturity in %





Breakdown by Credit Rating in %

Minor deviations can be caused by rounding errors.

-

Largest Positions in %

	Fund	BM
1.50% BNP Paribas SA 17-NOV-2025	0.15	0.00
4.00% DNB Bank ASA 14-MAR-2029	0.14	0.04
1.231% BP Capital Markets PLC 08-MAY-2031	0.14	0.03
1.375% Mercedes-Benz Group AG 11- MAY-2028	0.12	0.04
7.75% UBS Group AG 01-MAR-2029	0.12	0.12
4.457% JPMorgan Chase & Co 13-NOV-2031	0.11	0.07
0.60% General Motors Financial Co Inc 20- MAY-2027	0.11	0.02
3.875% Credit Agricole SA 20-APR-2031	0.11	0.06
0.497% Morgan Stanley 07-FEB-2031	0.11	0.05
0.75% KBC Group NV 31-MAY-2031	0.11	0.02

Explanations regarding product lines and sustainability approaches

Product lines

The sustainability product range comprises two product lines in which different sustainability approaches are applied. The «Responsible» product line includes as standard the application of further exclusions, systematic ESG analysis as an integral part of the investment process and a reduction in the CO₂e intensity of the investments. In addition to the aforementioned approaches, the «Sustainable» product line includes the application of even more extensive exclusions and also invests in SDG leader or ESG leader (Sustainable Purpose). The exclusions based on SVVK-ASIR are applied in all product lines (including for assets that are not sustainably managed). These mainly include manufacturers of banned weapons and may also include states in addition to companies.

Stewardship - Voting / Engagement



As a shareholder, we actively engage in continuous dialogue with the companies management. This takes place in accordance with the engagement guidelines of Zürcher Kantonalbank's asset management. Among other things, companies are required to formulate ambitious greenhouse gas reduction targets, implement them consistently and report on them transparently. Our engagement activities and guidelines are published on https://www.zkb.ch/en/home/asset-management/sustainability/investment-stewardship.html. Our voting guidelines are based on Swiss and international corporate governance principles and on the United Nations Principles for Responsible Investment (UN PRI). The threshold for exercising voting rights in our foreign voting markets is CHF 2 million per shareholding. For Swiss shares, we vote across the board. More information on our voting behaviour can be viewed at: https://www.swisscanto.com/voting

Controversies - Exclusions Responsible



Application of further exclusion criteria - in addition to the exclusions based on SVVK-ASIR - in order to reduce sustainability risks and with the aim of not investing in securities with business models that are critical from a sustainability perspective. The exclusion criteria apply to companies associated with the extraction of coal (excluding metal production; >5% revenue)*, coal reserves (excluding metal production)*, production of weapons and ammunition, manufacture of military hardware (>5% revenue), production of pornography, exploitative child labour and/or UN Global Compact violations (excluding green and sustainability bonds, if applicable). Violations of the UN Global Compact principles revealed by our screening are examined in closer detail by our analysts. As part of the engagement, we seek dialogue and encourage companies to change their behaviour. If no change occurs within a reasonable period of time, existing systems must be sold. *Excluding green and sustainability bonds

ESG - ESG laggards- out

The universe of securities is reduced by excluding securities that perform poorly in a peer comparison in terms of ESG criteria (laggard-out).

Climate - CO₂e reduction Index funds

The asset manager reduces the average CO₂e intensity of the investments in indexed Responsible portfolios by at least 20% compared to the benchmark index. In the case of portfolios with investments in government bonds or bonds from government-related issuers, this share is excluded from the stated target value (applicable to the portfolio and benchmark index). For this share, the asset manager aims to achieve a lower average COe intensity of the investments compared to the benchmark index (without a defined minimum reduction). When calculating the average CO₂e intensities, the asset manager relies on data on CO₂e emissions in relation to revenue for companies and, for countries, in relation to gross domestic product.

SDGs - SDG-aligned Investing

This approach focuses on returns through investments in companies and countries with social benefits (SDG leaders). SDG leaders use their
 investment power to create environmentally and socially responsible products and services. In doing so, they contribute to the fulfillment of one or more of the UN's Sustainable Development Goals (UN SDGs). For diversification purposes, a best-in-class approach can also be used to invest in securities that are considered to have above-average positive ESG criteria (ESG leaders).

Note:

- Light-coloured product lines and approaches are not applicable to the assets in question.
- Exclusions based on SVVK-ASIR are applied in all three product lines (Traditional (non-sustainable), Responsible and Sustainable).

Further information

Further, supplementary product-specific explanations regarding the sustainability approaches applied can be found in the relevant legal documents at products.swisscanto.com.

Sustainability approaches

The sustainability approaches apply to all assets or to a substantial part of the assets. Detailed information on this can be found in the prospectus, fund agreement or investment guidelines.

CO₂e

 CO_2e equivalents (CO_2e) are a measure to standardise the climate impact of the greenhouse gases carbon dioxide (CO_2), methane (CH_4), nitrous oxide (N_2O) and fluorinated greenhouse gases (CFCs). All of these gases remain in the atmosphere for different lengths of time and do not contribute equally to the greenhouse effect.

ESG

ESG stands for the aspects of environment (E), social (S) and governance (G).

SVVK-ASIR

The Swiss Association for Responsible Investments (SVVK) is an association of institutional investors and was founded in 2015. The association provides services to its members so that they can focus their investment decisions on the environment, society and the economy.

Swisscanto Sustainability Rating

The proprietary Swisscanto Sustainability Rating provides information on the current sustainability level of the portfolio. It is calculated from the values of the collective assets and individual securities contained in the portfolio and is divided into seven sustainability classes from A (highest level) to G (low-est level). To calculate the rating, companies and countries are assessed on the 4 pillars of our sustainability research: controversial areas of business (controversy), sustainable corporate governance (ESG), greenhouse gas emissions (climate) and impact of products on the environment and society (Sustainable Purpose). The Swisscanto Sustainability Rating is recalculated once per quarter end.

MSCI® ESG

Although Zürcher Kantonalbank's information providers, including without limitation, MSCI ESG Research LLC and its affiliates (the "ESG Parties"), obtain information (the "Information") from sources they consider reliable, none of the ESG Parties warrants or guarantees the originality, accuracy and/ or completeness, of any data herein and expressly disclaim all express or implied warranties, including those of merchantability and fitness for a particular purpose. The Information may only be used for your internal use, may not be reproduced or redisseminated in any form and may not be used as a basis for, or a component of, any financial instruments or products or indices. Further, none of the Information can in and of itself be used to determine which securities to buy or sell or when to buy or sell them. None of the ESG Parties shall have any liability for any errors or omissions in connection with any data herein, or any liability for any direct, indirect, special, punitive, consequential or any other damages (including lost profits) even if notified of the possibility of such damages.

Comments to the Fund

Target Investor Group - Term

Institutional investors with necessary contract

Target Investor Group - Description

N class is offered exclusively to Zürcher Kantonalbank investors with an individual asset management agreement and institutional investors with an individual investments contract, as well as institutional investors of other partners of Swisscanto Fund Management Company Ltd. with the corresponding agreement. An additional requirement is the conclusion of a cooperation agreement. The second letter «T» indicates that the class reinvests profits (accumulating). The designation «H1» in the third position indicates that the class provides for currency hedging (only shown for hedged classes).

Flat Fee (FF)

The AIF is used to compensate the fund management company and fund administration, asset management and - if compensated - the distribution of the fund as well as the custodian bank for the services it provides.

Charging Fee N-Class

The charging fee applied to the N-Classe is shown at a rate of 0%, as the FF is charged in the context of the individual asset management agreement.

Total Expense Ratio (TER)

The TER refers to the commissions regularly charged to the fund assets (operating expenses) and is expressed as a percentage of the fund's assets. The figure quoted relates to the level of the TER in the past financial year and does not guarantee that the level will be similar in the future.

Issue and redemption charges in favour of funds ("crossing")

The fact sheet mentions the currently valid and maximum charges incurred. To protect existing investors and cover transaction costs, the fund management credits all issue and redemption charges to the respective sub-fund assets. Issue and redemption charges in favour of the fund are reduced to the extent that issues and redemptions can be offset against each other on a bank working day (known as "crossing"). As a result, charges may be reduced. For further information, see fund agreement.

Swinging single pricing (SSP) indirectly

According to fund master data, this fund does not exhibit any swinging single pricing (SSP). However, it cannot be ruled out that an investment is made in a target fund with SSP indirectly.

License terms of external data providers

Benchmarks Disclaimer - CORPORATELSEG is the administrator of certain indices and benchmarks as detailed at https://www.lseg.com/en/ftse-russell/benchmarks.Noother information provided, displayed or contained in any LSEG service is made available for use as a benchmark, whether inrelation to a financial instrument, financial contract or to measure the performance of an investment fund, or otherwise in a way thatwould require the relevant information to be administered by a benchmark administrator pursuant to the Benchmarks Regulation (the "Prohibited Use"). LSEG does not grant rights for you to access or use such information for the Prohibited Use and you may breachthe Benchmarks Regulation and/or any contract with LSEG if you do. In the event that you identify the Prohibited Use of informationby any person, you must promptly notify LSEG and provide such details as we may reasonably request to ensure the cessation of the Prohibited Use, where appropriate. Notwithstanding the foregoing, where you have entered into a direct license with a third-partyprovider which permits the Prohibited Use with respect to such third party provider's information, you are solely responsible forcompliance with Benchmarks Regulation and LSEG shall have no liability or responsibility for any loss or damages that arise from orin connection with the Prohibited Use. LSEG and its affiliates do not warrant that any information is provided in compliance with theBenchmarks Regulation and accept no liability and have no responsibility for any loss or damages that arise from or in connectionwith the Prohibited Use of the EEA, EU Regulation 2016/1011, inrespect of UK, UK benchmarks regulation and in respect of another country, the equivalent legislation. If you are in any doubt about the meaning of the Prohibited Use or your obligations under the Benchmarks Regulation, you should seek professional advice.

Explanation of general risks

Investment involves risks, especially with regard to fluctuations in value and return. Investments in foreign currencies are subject to exchange rate fluctuations. Custody and counterparty risks represent further significant risks. We hereby refer to the detailed description of various risks which are included in the prospectus.

Risk Indicator

The historical data used to calculate the risk and return category cannot be used as a reliable indication of the future risk profile. The reported risk and return category may well be subject to change. The lowest risk category cannot be compared with a risk-free investment. There is no capital guarantee or capital protection. The risk of capital loss is borne by the investor.

Hedging

NAV hedging: Currency fluctuations between the currency of this share class and the fund currency are hedged. The objective of NAV hedging is to transfer the performance in the fund currency to the performance of the currency of this share class. Over or under-hedging may occur due to market fluctuations or due to cost considerations.

Portfolio currency hedging: Currency fluctuations between the currency of this share class and the investment currencies of this fund are hedged. The objective of portfolio currency hedging is to hedge the investment currencies of this fund against the currency of this share class. Over or under-hedging may occur due to market fluctuations or due to cost considerations.

Breakdown Allocations

Allocation refers to invested fund capital adjusted to 100%. Minor deviations can be caused by rounding errors. The weighting of the money market may include the synthetic exposure from the equity hedging strategy.

Tracking Error

Tracking error describes the volatility of differences in performance between a fund and its benchmark. Tracking error is a measure of the active risk of the portfolio manager. Passively managed funds have a low tracking error.

Volatility

Volatility is a statistical measure of risk which indicates the extent to which the absolute return on an investment or a portfolio fluctuates on average around its mean value in the course of a year.

Sharpe Ratio

The Sharpe ratio is a performance measure which indicates the risk-adjusted excess return (difference between the portfolio return and the risk-free return) compared to the investment risk incurred (volatility).

Modified Duration

The modified duration indicates by how many percent the price of a bond changes if the market interest rate changes by one percentage point.

Time to Maturity in Years

The maturity of a money market instrument or bond is determined based on the earliest possible redemption date. The average maturity of an investment fund is determined by the weighted mean of the maturities of the individual securities from the time of valuation to redemption.

Yield (without currency hedging)

The yield refers to the duration-weighted yield on the portfolio in local currency. No currency hedging is taken into account.

Average Coupon

To calculate the average coupon, the coupons are weighted according to the current outstanding volume of invested bonds.

ISO Certification

Asset Management at Zürcher Kantonalbank is ISO 9001 certified. The ISO 9001 certification guarantees that the authorised user has a management system that meets the requirements of a suitable and recognised standard and has been successfully certified/assessed by the Swiss Association for Quality and Management Systems (SQS).

Reporting

- Analyses and data from MSCI Inc. (www.msci.com) were used to compile this report.
- Allocations by sector and credit rating are categorised according to the index provider.
- Copyright 2025 MSCI Inc. All rights reserved.

Disclaimer

This document is for informational and promotional purposes only. It is intended for distribution in Switzerland and is not directed at investors in other countries. It does not constitute an offer or recommendation to acquire, hold, or sell financial instruments or to obtain services, nor does it form the basis for any contract or obligation of any kind. This document is not a prospectus and not a key information document. The products and services described in this document are not available to U.S. persons according to the relevant regulations. It contains general information and does not take into account personal investment goals, financial situation, or specific needs of any individual. The information should be carefully reviewed for compatibility with personal circumstances before making an investment decision. It is recommended to seek advice from professionals for the assessment of legal, regulatory, tax, and other implications. The document has been prepared by Zürcher Kantonalbank with customary business care and may contain information from carefully selected third-party sources. However, Zürcher Kantonalbank does not guarantee the accuracy and completeness of the information regarding historical performance does not indicate current or future performance, and any performance data shown may not take into account the commissions and costs incurred when issuing and redeeming fund units. With regard to any information on sustainability, it should be noted that there is no generally accepted framework and no universally applicable list of factors to consider to ensure the sustainability of investments in Switzerland. The sole binding basis for the acquisition of funds are the current fund documents, e.g., fund contracts, prospectuses, key information documents, and annual reports), which can be obtained from Swisscanto Fondsleitung AG, Bahnhof-strasse 9, 8001 Zurich. This document was not prepared by the "Financial Analysis" department in the sense of the "Guidelines to Ensure the Independence of Fin