

# **Swisscanto (LU) Money Market Fund Responsible USD AT**

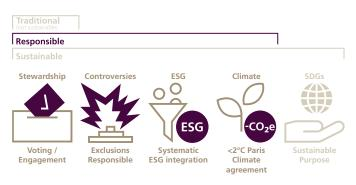
Money Market | reinvesting | May 2024 - Marketing Material

#### **Fund Description**

The fund invests in first-class money market investments in USD. The Portfolio Manager carefully selects the stocks and actively diversifies the issuer risk across sectors and maturities. The focus is on high liquidity of the overall portfolio.

#### Product line and sustainability approaches in use

When selecting investments, the product lines and sustainability approaches illustrated below and described in the "Explanations regarding product lines and sustainability approaches" are used.



- Greved-out product lines and approaches are not applicable to the assets in question.
- Exclusions based on SVVK-ASIR are applied in all three product lines (Traditional (nonsustainable), Responsible and Sustainable).

## **Swisscanto Sustainability Rating**

















#### Profile/Suitability

This product is suitable for investors who

- have at least a very short-term investment horizon.
- are seeking an actively managed money market portfolio in
- are striving for a broad diversification over various counterparties.
- have the necessary risk tolerance towards the interest rate and credit risks of the asset class.

#### **Risk Indicator**

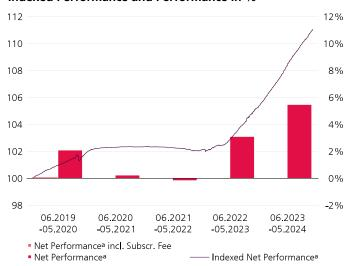
low 1 2 3 4 5

#### **Fund Facts**

| NAV per Share (31.05.2024)      | USD 226.54  |
|---------------------------------|---|
| 52-Week High (31.05.2024)       | USD 226.54  |
| 52-Week Low (01.06.2023)        | USD 214.85  |
| Fund Domicile                   | Luxembourg  |
| Share Class Currency            | USD   |
| Fund Currency                   | USD   |
| Accounting Year End             | 31.03.  |
| ISIN-Number                     | LU0141250786  |
| Bloomberg                       | SWCMUSD LX  |
| Share Class Launch Date         | 18.03.1991  |
| Inception Date Fund             | 18.03.1991  |
| Start Performance Calculation   | 01.04.1991  |
| Change in sustainability policy | 05.10.2020  |
| Share Class Volume (million)    | USD 189.46  |
| Fund Volume (million)           | USD 298.78  |
| Shares Outstanding              | 836'317.024   |
| Benchmark                       | FTSE 3-Month US Dollar Eurodeposit<br>USD                     |
| SFDR                            | Article 8   |
| Flat Fee p.a.                   | 0.38%   |
| Total Expense Ratio p.a.        | 0.36%   |
| Management Company              | Swisscanto Asset Management<br>International S.A., Luxembourg |
| Portfolio Management            | Zürcher Kantonalbank  |
| Custodian Bank                  | CACEIS Investor Services Bank S.A.                            |

# **Performance**

## Indexed Performance and Performance in %1



Indexed performance (left scale). Performance in percent (right scale).

## Performance in %<sup>2</sup>

| Since                          | 1m   | 3m   | 1yr  | 3yrs | 5yrs | 10yrs |
|--------------------------------|------|------|------|------|------|-------|
|                                |      |      |      | p.a. | p.a. | p.a.  |
| Net Performance <sup>a</sup>   | 0.46 | 1.27 | 5.47 | 2.77 | 2.12 | 1.53  |
| Gross performance <sup>b</sup> | 0.49 | 1.36 | 5.88 | 3.15 | 2.50 | 1.89  |
| Benchmark                      | 0.45 | 1.35 | 5.61 | 3.15 | 2.30 | 1.84  |

## Period Specific Performance in % 1, 2

| Period  | 06.2019<br>-05.2020 |      | 06.2021<br>-05.2022 |      |      |
|---|---------------------|------|---------------------|------|------|
| Net Performance <sup>a</sup> incl.<br>Subscr. Fee | 0.09                | n.a. | n.a.                | n.a. | n.a. |
| Net Performance <sup>a</sup>                      | 2.09                | 0.23 | -0.17               | 3.10 | 5.47 |
| Gross performanceb                                | 2.46                | 0.59 | 0.19                | 3.47 | 5.88 |
| Benchmark   | 1.93                | 0.14 | 0.23                | 3.68 | 5.61 |

#### **Historical Risk Figures**

| annualised/realised | 1yr   | 3yrs  | 5yrs  |
|---------------------|-------|-------|-------|
| Volatility Fund     | 0.21% | 0.75% | 0.67% |
| Sharpe Ratio        | 0.28  | -0.16 | 0.18  |

#### **Portfolio Data**

|                                  | Fund  |
|----------------------------------|-------|
| Number of Positions              | 58    |
| Modified Duration                | 0.31  |
| Yield (without currency hedging) | 5.62% |

<sup>&</sup>lt;sup>1</sup> Year/period: Since start performance calculation or at the longest for the last five years/periods.

The performance stated refers to the past and is not a reliable indicator of future results. The calculation is made in the reference currency of the share class. Performance in other currencies may rise or fall as a result of currency exchange rate fluctuations. The performance data assume that any dividends will be reinvested. The data take into account the costs incurred at fund level (such as administrative fees).

The net performance including issue surcharge represents the performance after deduction of fees, but takes into account the maximum issue surcharge incurred of 2.00%.

Source: Swisscanto Fondsleitung AG

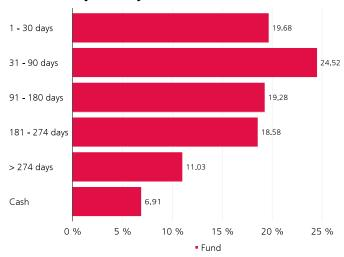
<sup>&</sup>lt;sup>2</sup> Minor deviations can be caused by rounding errors.

<sup>&</sup>lt;sup>a</sup> The performance shown is less all regular fund fees incurred. Further potential costs incurred, which can be directly charged to the fund assets, are disclosed in the fund prospectus.

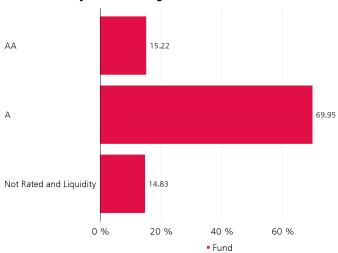
<sup>&</sup>lt;sup>b</sup> The gross performance indicated is before deduction of any regular fund fees incurred.

# **Breakdowns**

## **Breakdown by Maturity in %**



## Breakdown by Credit Rating in %



## Largest Issuers in %

|                                    | Fund |
|------------------------------------|------|
| UBS AG                             | 5.52 |
| JPMorgan Chase & Co                | 5.31 |
| HSBC Holdings PLC                  | 4.68 |
| United States of America           | 4.64 |
| Mitsubishi UFJ Financial Group Inc | 4.57 |
| Bank of America Corp               | 4.38 |
| Mizuho Financial Group Inc         | 4.36 |
| Bank of Nova Scotia                | 3.80 |
| Cooperatieve Rabobank UA           | 3.72 |
| NatWest Markets PLC                | 3.65 |

## Breakdown by Asset Category in %

|         | Fund  |
|---------|-------|
| Bonds   | 88.05 |
| Floater | 5.04  |
| Cash    | 6.91  |

# Explanations regarding product lines and sustainability approaches

#### **Product lines**

The sustainability product range comprises two product lines in which different sustainability approaches are applied. The «Responsible» product line includes as standard the application of further exclusions, systematic ESG analysis as an integral part of the investment process and a reduction in the CO<sub>2</sub>e intensity of the investments. In addition to the aforementioned approaches, the «Sustainable» product line includes the application of even more extensive exclusions and also invests in SDG leader or ESG leader (Sustainable Purpose). The exclusions based on SVVK-ASIR are applied in all product lines (including for assets that are not sustainably managed). These mainly include manufacturers of banned weapons and may also include states in addition to companies.

#### Stewardship - Voting / Engagement



As a shareholder, we actively engage in continuous dialogue with the companies management. This takes place in accordance with the engagement guidelines of Zürcher Kantonalbank's asset management. Among other things, companies are required to formulate ambitious greenhouse gas reduction targets, implement them consistently and report on them transparently. Our engagement activities and guidelines are published on https://www.zkb.ch/en/home/asset-management/sustainability/investment-stewardship.html. Our voting guidelines are based on Swiss and international corporate governance principles and on the United Nations Principles for Responsible Investment (UN PRI). The threshold for exercising voting rights in foreign markets is CHF 5 million per share position. For Swiss shares, we vote across the board. More information on our voting behaviour can be viewed at: https://www.swisscanto.com/voting

#### **Controversies - Exclusions Responsible**



Application of further exclusion criteria - in addition to the exclusions based on SVVK-ASIR - in order to reduce sustainability risks and with the aim of not investing in securities with business models that are critical from a sustainability perspective. The exclusion criteria apply to companies associated with the extraction of coal (excluding metal production; >5% revenue)\*, coal reserves (excluding metal production)\*, production of weapons and ammunition, manufacture of military hardware (>5% revenue), production of pornography, exploitative child labour and/or UN Global Compact violations (excluding green and sustainability bonds, if applicable). Violations of the UN Global Compact principles revealed by our screening are examined in closer detail by our analysts. As part of the engagement, we seek dialogue and encourage companies to change their behaviour. If no change occurs within a reasonable period of time, existing systems must be sold. \*Excluding green and sustainability bonds

#### **ESG - Systematic ESG integration**



The systematic analysis of ESG criteria forms an integral component of the active investment process, with the aim of identifying risks and opportunities based on ESG trends at an early stage. ESG criteria supplement the pure financial analysis and lead to more informed investment decisions.

#### Climate - <2°C Paris Climate agreement



In accordance with the Paris Climate Agreement, the investment activity of the portfolio is aimed at reducing the  $CO_2e$  intensity of the investments by at least 4% per year. The investment strategy target is based on the  $CO_2e$  intensity of the investment universe at the end of 2019.

#### SDGs - Sustainable Purpose



The "Sustainable Purpose" approach focuses on returns through investments in companies and countries with societal benefits (SDG leaders). SDG leaders use their investment power to provide environmentally and socially responsible products and services. In this way, they contribute to the fulfilment of one or more UN Sustainable Development Goals (UN SDGs). For diversification purposes, a best-in-class approach can also be used to invest in securities that are rated above average in terms of ESG criteria (ESG leaders).

#### Note:

- Greyed-out product lines and approaches are not applicable to the assets in question.
- Exclusions based on SVVK-ASIR are applied in all three product lines (Traditional (non-sustainable), Responsible and Sustainable).

#### **Further information**

Further, supplementary product-specific explanations regarding the sustainability approaches applied can be found in the relevant legal documents at products.swisscanto.com.

#### Sustainability approaches

The sustainability approaches apply to all assets or to a substantial part of the assets. Detailed information on this can be found in the prospectus, fund agreement or investment guidelines.

#### CO<sub>2</sub>e

 $CO_2$ e equivalents ( $CO_2$ e) are a measure to standardise the climate impact of the greenhouse gases carbon dioxide ( $CO_2$ ), methane ( $CH_4$ ), nitrous oxide ( $N_2O$ ) and fluorinated greenhouse gases (CFCs). All of these gases remain in the atmosphere for different lengths of time and do not contribute equally to the greenhouse effect.

#### ESG

ESG stands for the aspects of environment (E), social (S) and governance (G).

#### SVVK-ASIR

The Swiss Association for Responsible Investments (SVVK) is an association of institutional investors and was founded in 2015. The association provides services to its members so that they can focus their investment decisions on the environment, society and the economy.

#### **Swisscanto Sustainability Rating**

The proprietary Swisscanto Sustainability Rating provides information on the current sustainability level of the portfolio. It is calculated from the values of the collective assets and individual securities contained in the portfolio and is divided into seven sustainability classes from A (highest level) to G (lowest level). To calculate the rating, companies and countries are assessed on the 4 pillars of our sustainability research: controversial areas of business (controversy), sustainable corporate governance (ESG), greenhouse gas emissions (climate) and impact of products on the environment and society (Sustainable Purpose). The Swisscanto Sustainability Rating is recalculated once per quarter end.

## **Comments to the Fund**

#### **Target Investor Group - Term**

All Investors

#### **Target Investor Group - Description**

A class is offered to all investors. The second letter «A» indicates that the class distributes profits. A flat rate administrative fee is charged.

#### Flat Fee (FF)

The AIF is used to compensate the fund management company and fund administration, asset management and - if compensated - the distribution of the fund as well as the custodian bank for the services it provides.

#### **Total Expense Ratio (TER)**

The TER refers to the commissions regularly charged to the fund assets (operating expenses) and is expressed as a percentage of the fund's assets. The figure quoted relates to the level of the TER in the past financial year and does not guarantee that the level will be similar in the future.

#### Swinging single pricing (SSP) indirectly

According to fund master data, this fund does not exhibit any swinging single pricing (SSP). However, it cannot be ruled out that an investment is made in a target fund with SSP indirectly.

#### Benchmark comparison

This is just a benchmark comparison. The fund's performance does not depend on the benchmark, particularly in terms of the portfolio composition.

#### **Explanation of general risks**

The investment differs from an investment in deposits. Investment involves risks, especially with regard to fluctuations in value, capital and return. Investments in foreign currencies are subject to exchange rate fluctuations. Custody and counterparty risks represent further significant risks. We hereby refer to the detailed description of various risks which are included in the prospectus.

#### Risk Indicator

The historical data used to calculate the risk and return category cannot be used as a reliable indication of the future risk profile. The reported risk and return category may well be subject to change. The lowest risk category cannot be compared with a risk-free investment. There is no capital guarantee or capital protection. The risk of capital loss is borne by the investor.

#### **Breakdown Allocations**

Allocation refers to invested fund capital adjusted to 100%. Minor deviations can be caused by rounding errors. The weighting of the money market may include the synthetic exposure from the equity hedging strategy.

#### Volatility

Volatility is a statistical measure of risk which indicates the extent to which the absolute return on an investment or a portfolio fluctuates on average around its mean value in the course of a year.

#### **Sharpe Ratio**

The Sharpe ratio is a performance measure which indicates the risk-adjusted excess return (difference between the portfolio return and the risk-free return) compared to the investment risk incurred (volatility).

#### **Modified Duration**

The modified duration indicates by how many percent the price of a bond changes if the market interest rate changes by one percentage point.

### Yield (without currency hedging)

The yield refers to the duration-weighted yield on the portfolio in local currency. No currency hedging is taken into account.

#### **SFDR**

Regulation (EU) 2019/2088 of the European Parliament and of the Council of 27 November 2019 on sustainability-related disclosure requirements in the financial services sector (SFDR).

#### **ISO Certification**

Asset Management at Zürcher Kantonalbank is ISO 9001 certified. The ISO 9001 certification guarantees that the authorised user has a management system that meets the requirements of a suitable and recognised standard and has been successfully certified/assessed by the Swiss Association for Quality and Management Systems (SQS).

#### **Further Specific Explanations**

 The fund is a standard VNAV money market fund. The fund does not rely on external support in order to guarantee its liquidity or keep the NAV per share stable.

#### Disclaimer

This document is for information and promotional purposes only, is intended for distribution in Austria, and is not addressed to persons in other countries or to any person who by domicile or nationality is prohibited to receive such information according to applicable law.

Every investment involves risks, especially in terms of fluctuations in value and return. Past performance and returns are no guarantee of future investment success. The performance data have been calculated without taking account of the costs and commissions charged at the time of the issue and redemption of units. The total expense ratio (TER) refers to the commissions regularly charged to the fund assets (operating expenses) and is expressed as a percentage of the fund's assets. The figure quoted relates to the level of the TER in the past financial year or half-year and does not guarantee that the level will be similar in the future.

Swisscanto has taken all reasonable care in the preparation of this document. However, Swisscanto does not provide any guarantee with regard to the correctness or completeness of the information the document contains and waives any liability for losses arising from its use. This document is neither an offer to enter into an agreement nor an invitation to submit an offer for services. It does not constitute an offer or a recommendation for the subscription or redemption or for the acquisition, holding or sale of financial instruments. The recipient, if need be with the assistance of a consultant, is recommended to assess the information in consideration of their personal situation with regard to legal, regulatory, tax and other consequences that might be invoked. This document is neither a prospectus nor key information document.

The products and services described in this document are not available to US persons in accordance with the applicable regulations.

The fund is an undertaking for collective investment in transferable securities (UCITS) within the meaning of the EU Directive 2009/65/EC, which is subject to oversight from the Luxembourg Supervisory Authority (CSSF). The fund is registered for distribution in Austria with the relevant Austrian regulatory authority (FMA).

The current fund documents (sales prospectus, contractual terms, key information document and annual/half-yearly reports) can be obtained free of charge from swisscanto.com or in paper form from Vorarlberger Landes- und Hypothekenbank Aktiengesellschaft, Hypo-Passage 1, A-6900 Bregenz (paying and information agent in Austria).