#### Monthly Factsheet | 30 NOVEMBER 2024

For professional and accredited investors only. Not for further distribution. Marketing communication. Refer to the Fund prospectus, KID/KIID and/or offering documents before making investment decisions.

# Wellington Global Quality Growth Fund

# WELLINGTON MANAGEMENT®

**EUR S Accumulating Hedged** 

#### SUMMARY RISK INDICATOR



Capital at risk: please refer to the bottom of this page for details about the Summary Risk Indicator

# FUND DETAILS

Fund Inception: May 2011 Share Class Inception: April 2021 Fund Assets: USD 6.8 billion NAV: EUR 11.70 Currency Hedging Type: NAV Hedged

#### **KEY INFORMATION**

Domicile: Luxembourg Regulatory Regime: UCITS Legal Structure: Contractual FCP Dealing Frequency: Daily Country Registration: Iceland, Luxembourg, Portugal, Singapore, Spain Switzerland ISIN: LU2242744915

#### FUND CHARACTERISTICS

Asset-Weighted Market Capitalisation:	USD 732.2 billion
Beta (3 Yr):	0.94
Tracking Risk (3 Yr, Annualised):	4.5%
Turnover:	99.1%

# FEES AND PRICING

Minimum Investment: USD 1 million Management Fee: 0.75% p.a.

Ongoing Charges Figure \*: 0.85%

\*The ongoing charges figure excludes Fund transaction costs, except in the case of the ongoing using single excludes in and radiation costs, except in the case of depositary tees and an entry/exit charge paid by the Fund when buying or selling Shares in another collective investment undertaking. A detailed description of the charges that apply is set out in the section "Charges and Expenses" in the Prospectus. The ongoing charges figure may charge over time. Charges applied will reduce the return potential of investments. | If an investor's own currency is different from the currency shown, costs could increase or decrease due to currency or exchange related fluctuations.

For more information, please visit

www.wellingtonfunds.com

### SUMMARY OF INVESTMENT OBJECTIVE AND POLICY

The Wellington Global Quality Growth Fund seeks long-term total returns. The Investment Manager will actively manage the Fund against the MSCI All Country World Index, seeking to achieve the objective by investing primarily in equity securities issued by companies worldwide, emphasising a balance of growth, valuation, capital return and quality criteria in selecting stocks.

#### **FUND PERFORMANCE (%)**

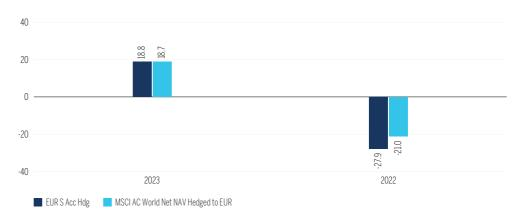
Past performance does not predict future returns.

#### TOTAL RETURNS NET OF FEES AND EXPENSES

	YTD	1 MO	3 MOS	1 YR	3 YRS	5 YRS	10 YRS	SINCE INCEPTION
EUR S Acc Hdg	22.8	5.3	4.8	27.9	2.7	-	-	4.4
MSCI AC World Net NAV Hedged to EUR	18.4	3.7	3.3	23.9	4.9	-	-	5.6

# CALENDAR YEAR RETURNS

E



#### DISCRETE ANNUAL PERFORMANCE

									DEC '15 - NOV '16	DEC '14 - NOV '15
EUR S Acc Hdg	27.9	9.2	-22.5	-	-	-	-	-	-	-
MSCI AC World Net NAV Hedged to	23.9	8.8	-14.4	-	-	-	-	-	-	-

Past results are not necessarily indicative of future results and an investment can lose value. The inception date of the EUR S Acc Hdg share class is 6 April 2021. | Periods greater than one year are annualised. | If an investor's own currency is different from the currency in which the fund is denominated, the investment return may increase or decrease as a result of currency fluctuations. | Fund returns shown are net of actual (but not necessarily maximum) withholding and capital gains tax but are not otherwise adjusted for the effects of taxation and assume reinvestment of dividends and capital gains. The index returns, where applicable, are shown net of maximum withholding tax and assume reinvestment of dividends. | Please note the fund has a swing pricing mechanism in place. | If the last business day of the month is not a business day for the Fund, performance is calculated using the last available NAV. This may result in a performance differential between the fund and the index. | Source: Fund - Wellington Management. Index - MSCI.

# FUND MANAGEMENT



Steven Angeli, CFA 32 years of experience

Wellington Management Company LLP (WMC) is an independently owned investment adviser registered with the US Securities and Exchange Commission. WMC, along with its affiliates (collectively, Wellington Management), provides investment and investment advisory services to institutions around the world.] This material and its contents may not be reproduced or distributed, in whole or in part, without the express written consent of Wellington Management. Nothing in this document should be interpreted as advice, nor is it a recommendation to buy or sell units in Wellington Management Funds (Luxembourg) or Wellington Management Funds (Luxembourg) III SICAV (the Funds). Investment in the Funds may not be suitable for all investors. The Funds only accept professional clients or investment through financial advisers. Fund units are made available on only in jurisdictions where such offer or solicitation is lawful. Please read the latest Key Investor Information Document (KID)/Key Information Document (KID)/Key Information Document (KID)/Key Information Document (KID)/Key Information Document (KID) / Key Information the future. Risk category shown is not guaranteed and may shift over time. The lowest category does not mean 'risk free'. Please refer to page 2 for more details about risks.

# Monthly Factsheet Wellington Global Quality Growth Fund | EUR S Accumulating Hedged

#### WHAT ARE THE RISKS?

CAPITAL: Investment markets are subject to economic, regulatory, market sentiment and political risks. All investors should consider the risks that may impact their capital, before investing. The value of your investment may become worth more or less than at the time of the original investment. The Fund may experience a high volatility from time to time.

CONCENTRATION: Concentration of investments within securities, sectors or industries, or geographical regions may impact performance.

CURRENCY: The value of the Fund may be affected by changes in currency exchange rates. Unhedged currency risk may subject the Fund to significant volatility.

EMERGING MARKETS: Emerging markets may be subject to custodial and political risks, and volatility. Investment in foreign currency entails exchange risks.

EQUITIES: Investments may be volatile and may fluctuate according to market conditions, the performance of individual companies and that of the broader equity market.

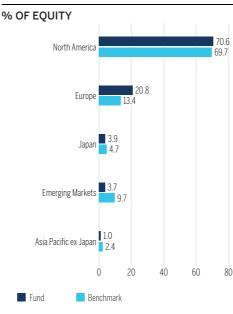
**HEDGING:** Any hedging strategy using derivatives may not achieve a perfect hedge.

MANAGER: Investment performance depends on the investment management team and their investment strategies. If the strategies do not perform as expected, if opportunities to implement them do not arise, or if the team does not implement its investment strategies successfully; then a fund may underperform or experience losses.

SUSTAINABILITY: A Sustainability Risk can be defined as an environmental, social or governance event or condition that, if it occurs, could cause an actual or potential material negative impact on the value of an investment.

Before subscribing, please refer to the Fund offering documents/prospectus for further risk factors and pre-investment disclosures. For the latest NAV, please visit www.funding.com

#### **REGIONAL DISTRIBUTION**





9.0

6.0

3.5

4.0 26

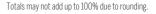
37

10.0

14

21

28



Fund

Health Care

Fnergy

Other

0

Benchmark

Real Estate

Consumer Staples

#### **TOP 10 HOLDINGS**

Totals may not add up to 100% due to rounding

COMPANY NAME	MARKET	INDUSTRY	% OF EQUITY
Microsoft Corp	United States	Software & Services	4.8
NVIDIA Corp	United States	Semiconductors, Semiconductor Eqpmt	4.7
Amazon.com Inc	United States	Consumer Discretionary Dst & Retail	4.5
Alphabet Inc	United States	Media & Entertainment	3.9
Apple Inc	United States	Technology Hardware & Equipment	3.0
Tencent Holdings Ltd	China	Media & Entertainment	2.1
Jnilever PLC	United Kingdom	Household & Personal Products	2.0
Mastercard Inc	United States	Financial Services	2.0
Allianz SE	Germany	Insurance	1.9
Wells Fargo & Co	United States	Banks	1.8
Total of Top 10			30.7
Number of Equity Names			60

Number of Equity Names

The individual issuers listed should not be considered a recommendation to buy or sell. The weightings do not reflect exposure gained through the use of derivatives. Holdings vary and there is no guarantee that the Fund currently holds any of the securities listed. Please refer to the annual and semi-annual report for the full holdings.

In the following countries, this material is provided by: Canada: Wellington Management Canada ULC, a British Columbia unlimited liability company registered in the provinces of Alberta, British Columbia, Manitoba, New Brunswick, Newfoundland and Labrador, Nova Scotta, Ontario, Prince Edward Island, Quebec, and Sakatchewan in the categories of Portfolio Manager and Exempt Market Dealer, UK: Wellington Management International Limited (WML), authoridy (BaFin). Shares of the Fund may not be distributed or marketed in any way to German relation semi-professional investors if the Fund is not admitted for distribution to these investor categories by BaFin. In Spain C/NWV registration number 1283 for Wellington Management IUFC) Limited (WM DIC), a firm registered in the DIFC with number 7181 and regulated by the Dubai Financial Services Authority ("DFA"). To the extent this document relates any steps to a financial product is not aupicet to any often associated documents nor taken any steps to verify the information set out in this document, and has no responsibility for it. Any financial product to which this document relates may be elliquid and/o subject to or any other associated documents nor taken any steps to verify the information set out in this document, and has no responsibility for it. Any financial product to which this document relates any person. Hong Kong: Wellington Management June Cony, distribute or otherwise make this material available to any person. Hong Kong: Wellington Management June 2 (dealing in futures contracts), Type 4 (daking on securities). Jupe 2 (dealing in futures contracts), Type 4 (daking on securities), and Type 9 (kaleding in securities). Type 2 (dealing in futures contracts), Type 4 (daking on securities), and Type 9 (kaleding on securities). Type 2 (dealing in futures contracts), Type 4 (daking on securities), and Type 9 (kaleding on securities). Type 2 (dealing in futures contracts), Type 4 (daking on securities), and Type 9 (Kaleding on securities). Type 2 (dealing in futures