## Monthly Factsheet | 31 AUGUST 2024

For professional and accredited investors only. Not for further distribution. Marketing communication. Refer to the Fund prospectus, KID/KIID and/or offering documents before making investment decisions.

# Wellington Climate Strategy Fund

# WELLINGTON MANAGEMENT®

USD S Q1 Distributing Unhedged

#### SUMMARY RISK INDICATOR



Capital at risk: please refer to the bottom of this page for details about the Summary Risk Indicator.

## MORNINGSTAR™ RATING\*: ★★★★

## MORNINGSTAR™ MEDALIST RATING:

X	Gold

Analyst-Driven %: 10 Data Coverage %: 95 Morningstar Medalist Date: 31 July 2024

## **FUND DETAILS**

Fund Inception: November 2018
Share Class Inception: August 2021
Fund Assets: USD 258.9 million
NAV: USD 10.87
Currency Hedging Type: Unhedged
KEY INFORMATION
Domicile: Luxembourg
Regulatory Regime: UCITS
Legal Structure: Contractual FCP
Dealing Frequency: Daily
Distribution Frequency: Quarterly
Country Registration: Austria, Denmark, Finland, France, Germany
Ireland, Luxembourg, Netherlands, Norway, Singapore*, Spain,
Sweden, Switzerland, United Kingdom.
ISIN: LU2368126855
*Restricted scheme

## FEES AND PRICING

Minimum Investment: USD 1 million Management Fee: 0.65% p.a.

Ongoing Charges Figure \*: 0.80%

\*The ongoing charges figure excludes Fund transaction costs, except in the case of depositary fees and an entry/exit charge paid by the Fund when buying or selling Shares in another collective investment undertaking. A detailed description of the charges that apply is set out in the section "Charges and Expenses" in the Prospectus. The ongoing charges figure may change over time. Charges applied will reduce the return potential of investments. | If an investor's own currency is different from the currency shown, costs could increase or decrease due to currency or exchange related fluctuations.

For more information, please visit www.wellingtonfunds.com

#### SUMMARY OF INVESTMENT OBJECTIVE AND POLICY

The Wellington Climate Strategy Fund is actively managed and seeks to deliver long-term total returns in excess of the MSCI All Country World Index while contributing to the environmental objective of climate risk mitigation (addressing the causes and minimising the possible impacts of climate change) and adaptation (aiming to reduce the negative effects of climate change or helping communities adapt to the impact of climate change), by investing in the equities of companies worldwide.

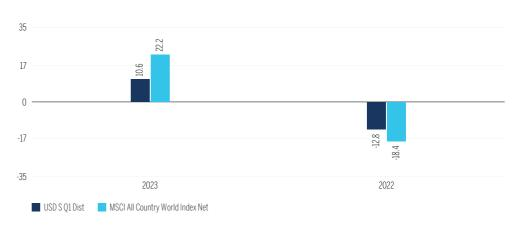
## FUND PERFORMANCE (%)

Past performance does not predict future returns.

## TOTAL RETURNS NET OF FEES AND EXPENSES

	YTD	1 MO	3 MOS	1 YR	3 YRS	5 YRS	10 YRS	SINCE INCEPTION
USD S Q1 Dist	11.6	1.1	0.1	15.6	2.8	-	-	3.4
MSCI All Country World Index Net	16.0	2.5	6.5	23.4	5.8	-	-	6.5

#### CALENDAR YEAR RETURNS



#### DISCRETE ANNUAL PERFORMANCE

									SEP '15 - AUG '16	SEP '14 - AUG '15
USD S Q1 Dist	15.6	7.6	-12.5	-	-	-	-	-	-	-
MSCI All Country World Index Net	23.4	14.0	-15.9	-	-	-	-	-	-	-

#### Past results are not necessarily indicative of future results and an investment can lose value

The inception date of the USD S QI Dist share class is 18 August 2021. | Periods greater than one year are annualised. | If an investor's own currency is different from the currency in which the fund is denominated, the investment return may increase or decrease as a result of currency fluctuations. | Fund returns shown are net of USD S QI Dist share class fees and expenses. Fund returns shown are net of use of the fund is denominated, the investment return may increase or decrease as a result of currency fluctuations. | Fund returns shown are net of USD S QI Dist share class fees and expenses. Fund returns shown are net of actual (but not necessarily maximum) withholding and capital gains tax but are not otherwise adjusted for the effects of taxation and assume reinvestment of dividends and capital gains. The index returns, where applicable, are shown net of maximum withholding tax and assume reinvestment of dividends. | Please note the fund has a swing pricing mechanism in place. Index - MSCI. | If the last business day of the month is not a business day for the Fund, performance is calculated using the last available NAV. This may result in a performance differential between the fund and the index. | Source: Fund - Wellington Management.

#### FUND MANAGEMENT



Wellington Management Company LLP (WMC) is an independently owned investment adviser registered with the US Securities and Exchange Commission. WMC, along with its affiliates (collectively, Wellington Management), provides investment management and investment advisory services to institutions around the world. | This material and its contents may not be reproduced or distributed, in whole or in part, without the express written consent of Wellington Management), provides investment should be interpreted as advice, nor is it a recommendation to buy or sell units in Wellington Management Funds (Luxembourg) or Wellington Management Funds (Luxembourg) in JUSCAV (the Funds). Investment in the Funds management funds (LUXembourg) or investor rights in English, and the kIDD/KID in English and an official language), are available at the Funds Transfer Agent State Street Bank International GmbH, Luxembourg Branch, 49, Avenue J.F. Kennedy L - 1855 Luxembourg and from www. Wellington.com/KIDs. The Funds are authorised and regulated as a UCITS scheme by the Commission de Surveillance du Science : Complaints can be submitted to the Complaints Officer at WELLINGTON LUXEMBOURG S à r.1, 33 avenue de la Liberté, L - 1931 Luxembourg, the complaint procedure is also available free of charge at this address. In addition, the CSS is acting as an out-of-court resolution body. The Fund may decide to terminate marketing arrangements for shares in an EU Member State by giving 30 working days' notice. In Switzerland, the Fund Srepretaves to fixing and methodologies, please go to global.morningstar (2) may not be copied or distributed, and Wellington Management for shares in a EU Member State by giving 30 working days' notice. In Switzerland, the Fund for english and neglish and neglish and intervestive and Paying Agent, BNP Paribas Securities Services, Selnaustrasse 16, 8002 Zurich, Switzerland. The Prospectuses are evailable in English. | Morningstar Rating: \*As at 31/08/2024. | The information contained herein: (1) is proprietary to Mo

## Monthly Factsheet Wellington Climate Strategy Fund | USD S Q1 Distributing Unhedged

### WHAT ARE THE RISKS?

CAPITAL: Investment markets are subject to economic, regulatory, market sentiment and political risks. All investors should consider the risks that may impact their capital, before investing. The value of your investment may become worth more or less than at the time of the original investment. The Fund may experience a high volatility from time to time.

CONCENTRATION: Concentration of investments within securities, sectors or industries, or geographical regions may impact performance.

**CURRENCY:** The value of the Fund may be affected by changes in currency exchange rates. Unhedged currency risk may subject the Fund to significant volatility.

DERIVATIVES: Derivatives may provide more market exposure than the money paid or deposited when the transaction is entered into (sometimes referred to as Leverage). Market movements can therefore result in a loss exceeding the original amount invested. Derivatives may be difficult to value. Derivatives may also be used for efficient risk and portfolio management, but there may be some mismatch in exposure when derivatives are used as hedges.

EMERGING MARKETS: Emerging markets may be subject to custodial and political risks, and volatility. Investment in foreign currency entails exchange risks.

EQUITIES: Investments may be volatile and may fluctuate according to market conditions, the performance of individual companies and that of the broader equity market.

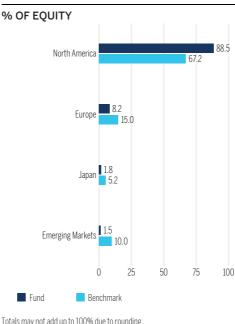
MANAGER: Investment performance depends on the investment management team and their investment strategies. If the strategies do not perform as expected, if opportunities to implement them do not arise, or if the team does not implement its investment strategies successfully; then a fund may underperform or experience losses.

SMALL AND MID-CAP COMPANY: Small and mid-cap companies' valuations may be more volatile than those of large cap companies. They may also be less liquid.

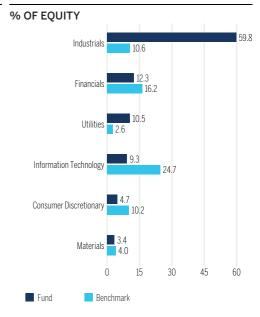
SUSTAINABILITY: A Sustainability Risk can be defined as an environmental, social or governance event or condition that, if it occurs, could cause an actual or potential material negative impact on the value of an investment.

Before subscribing, please refer to the Fund offering documents/prospectus for further risk factors and pre-investment disclosures. For the latest NAV, please visit www.fundinfo.com.









Totals may not add up to 100% due to rounding. | Although the Fund is not constructed relative to a benchmark, the MSCI All Country World index can serve as a proxy for the broad equity market and is shown here for contextual purposes.

#### **TOP 10 HOLDINGS**

COMPANY NAME	MARKET	INDUSTRY	% OF EQUITY
Acuity Brands Inc	United States	Capital goods	3.6
Sempra	United States	Utilities	3.6
Chubb Ltd	United States	Insurance	3.5
Clean Harbors Inc	United States	Commercial & Professional Services	3.5
Republic Svcs Inc	United States	Commercial & Professional Services	3.5
Westinghouse Air	United States	Capital goods	3.4
Ecolab Inc	United States	Materials	3.4
Lennox Intl Inc	United States	Capital goods	3.4
TopBuild Corp	United States	Consumer Durables & Apparel	3.2
Waste Mgmt Inc	United States	Commercial & Professional Services	3.1
Total of Top 10			34.2
Number of Equity Names			43

The individual issuers listed should not be considered a recommendation to buy or sell. The weightings do not reflect exposure gained through the use of derivatives. Holdings vary and there is no guarantee that the Fund currently holds any of the securities listed. Please refer to the annual and semi-annual report for the full holdings.

In the following countries, this material is provided by: Canada: Wellington Management Canada ULC, a British Columbia unlimited liability company registered in the provinces of Alberta, British Columbia, Manitoba, New Brunswick, Newfoundland and Labrador, Nova Scotia, Ontario, Prince Edward Island, Quebec, and Saskatchewan in the categories of Portfolio Manager and Exempt Market Dealer. UK: Wellington Management International Limited (WML), authorised and regulated by the Financial Conduct Authority (Reference number: 208573). Europe (ex. UK and Switzerland): marketing entity Wellington Management Liorope GmbH which is authorised and regulated by the German Federal Financial Services Authority ("DFA"). To the extent this document relate or approval by the DFA. The DFSA has no responsibility for regulated by the Dubai Financial Services Authority ("DFA"). To the extent this document may relate. The DFSA has no responsibility for it. Any financial product is onti subject to any other associated documents nor taken any steps to verify the information set out in this document, and has no responsibility for it. Any financial product to which this document relates may be elliquid and/o subject to conduct their own due diligence on any such financial product. If you do not understand the contents of this document you should consult an authorised financial adviser. This document is provided on the basis that you will not consult and utators), Type 4 (advising on securities), and Type 9 (advising on securities), and Type 9 (advising on securities), and Type 9 (advising on securities). Type 2 (dealing in futures contracts), Type 4 (advising on securities), and Type 9 (PMI, with the securities and deal material adviser. Authority of Chanagement (Shanghai) Limited (WM Hong Kong, UM Hong Kong, Wellington Management (Shanghai) Limited (WM Hong Kong, UM Hong Kong, Wellington Management (Shanghai) Limited (WM Hong Kong, Wellington Management (Shanghai) Limited (WM Hong Kong, UM Hong Kong, Wellington Management (Shanghai) Limi