1

Lowest Risk

Monthly Factsheet | 31 AUGUST 2024

Highest Risk

For professional and accredited investors only. Not for further distribution. Marketing communication. Refer to the Fund prospectus, KID/KIID and/or offering documents before making investment decisions.

## WELLINGTON MANAGEMENT®

**USD DL Accumulating Unhedged** 

## **Wellington Emerging Markets Research Equity Fund**

4

Capital at risk: please refer to the bottom of this page for details about the Summary Risk

SUMMARY RISK INDICATOR

## SUMMARY OF INVESTMENT OBJECTIVE AND POLICY

The Wellington Emerging Markets Research Equity Fund seeks long-term total returns. The Investment Manager will actively manage the Fund against the MSCI Emerging Markets Index, seeking to achieve the objective by investing in equity securities of companies that are located in emerging market countries, or that derive a substantial portion of their total revenues from emerging market

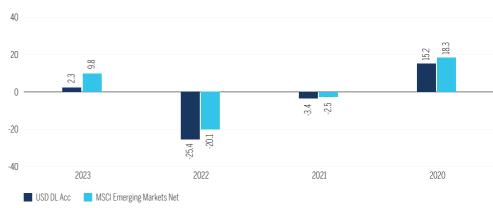
#### **FUND PERFORMANCE (%)**

Past performance does not predict future returns.

#### TOTAL RETURNS NET OF FEES AND EXPENSES

|                           | YTD | 1 MO | 3 MOS | 1 YR | 3 YRS | 5 YRS | 10 YRS | INCEPTION |
|---------------------------|-----|------|-------|------|-------|-------|--------|-----------|
| USD DL Acc                | 9.1 | 1.9  | 4.5   | 11.5 | -7.4  | -     | -      | -1.5      |
| MSCI Emerging Markets Net | 9.5 | 1.6  | 5.9   | 15.1 | -3.1  | -     | -      | 2.4       |

#### **CALENDAR YEAR RETURNS**



# **DISCRETE ANNUAL PERFORMANCE**

SEP '23 - SEP '22 - SEP '21 - SEP '20 - SEP '19 - SEP '18 - SEP '17 - SEP '16 - SEP '15 - SEP '14 -AUG '24 AUG '23 AUG '22 AUG '21 AUG '20 AUG '19 AUG '18 AUG '17 AUG '16 AUG '15

| USD DL Acc                | 11.5 | -2.3 | -27.1 | 20.7 | - | - | - | - | - | - |
|---------------------------|------|------|-------|------|---|---|---|---|---|---|
| MSCI Emerging Markets Net | 15.1 | 1.3  | -21.8 | 21.1 | - | - | - | - | - | - |

#### Past results are not necessarily indicative of future results and an investment can lose value

The inception date of the USD DL Acc share class is 18 December 2019. | Periods greater than one year are annualised. | If an investor's own currency is different from the currency in which the fund is denominated, the investment return may increase or decrease as a result of currency fluctuations. | Fund returns shown are net of USD DL Acc share class fees and expenses. Fund returns shown are net of actual (but not necessarily maximum) withholding and capital gains tax but are not otherwise adjusted for the effects of taxation and assume reinvestment of dividends and capital gains. The index returns, where applicable, are shown net of maximum withholding tax and assume reinvestment of dividends. | Please note the fund has a swing pricing mechanism in place. Index - MSCI. | If the last business day of the month is not a business day for the Fund, performance is calculated using the last available NAV. This may result in a performance differential between the fund and the index. | Source: Fund - Wellington Management.

## MORNINGSTAR™ RATING\*: ★★

#### **FUND DETAILS**

Fund Inception: June 2014

2

Share Class Inception: December 2019

Fund Assets: USD 655.1 million

NAV: USD 9.33

Currency Hedging Type: Unhedged

#### **KEY INFORMATION**

Domicile: Luxembourg Regulatory Regime: UCITS Legal Structure: Contractual FCP **Dealing Frequency: Daily** 

Country Registration: Chile, Italy, Luxembourg, Singapore\*,

Switzerland ISIN: 1 U2032624186

\*Restricted scheme

#### **FUND CHARACTERISTICS**

Asset-Weighted Market Capitalisation:

Beta (3 Yr):

1.00

USD 155.8 billion

Tracking Risk (3 Yr, Annualised): Turnover:

3.6% 53.2%

### **FEES AND PRICING**

Minimum Investment: USD 5,000 Management Fee: 0.75% p.a. Ongoing Charges Figure \*: 2.75%

\*The ongoing charges figure excludes Fund transaction costs, except in the case of depositary fees and an entry/exit charge paid by the Fund when buying or selling Shares

depositarly less and an entry rexit charge pand by the fund when buying of the entire different in another collective investment undertaking. A detailed description of the charges that apply is set out in the section "Charges and Expenses" in the Prospectus. The ongoing charges figure may change over time. Charges applied will reduce the return potential of investments. | If an investor's own currency is different from the currency shown, costs could increase or decrease due to currency or exchange related fluctuations

For more information, please visit

www.wellingtonfunds.com

#### **FUND MANAGEMENT**



Wellington Management Company LLP (WMC) is an independently owned investment adviser registered with the US Securities and Exchange Commission. WMC, along with its affiliates (collectively, Wellington Management), provides investment and investment and investment advisory services to institutions around the world. This material and its contents may not be reproduced or distributed, in whole or in part, without the express written consent of Wellington Management. Nothing in this document should be interpreted as advice, nor is it a recommendation to buy or sell units in Wellington Management Funds (Luxembourg) or Wellington Management Funds (Luxembourg) Ill SICAV (the Funds). Investment in the Funds may not be suitable for all investors. The Funds only accept professional clients or investment through financial advisers. Fund units are made available only in jurisdictions where such offer or solicitation is lawful. Please read the latest Key Investor Information Document (KIID)/Key Information Document (KID) Prospectus, professional clients or investment through financial advisers. Fund units are made available only in jurisdictions where such offer or solicitation is lawful. Please read the latest Key Investor Information Document (KIID)\*/Key Information Document (KIID)\*/Key Information Document (KIID)\*/Fospectus, and latest annual report) before investing. For each country where the Funds are registered for sale, the prospectus and summary of investor rights in English, and the KIID/KID in English and an official language), are available at the Funds Transfer Agent State Street Bank International GmbH, Luxembourg Branch, 49, Avenue J.F. Kennedy L - 1855 Luxembourg and from www. Wellington.com/KIIDs. The Funds are authorised and regulated as a UCITS scheme by the Commission de Surveillance du Secteur Financier. Complaints can be submitted to the Complaints Officer at WELLINGTON LUXEMBOURG S.à.r.l, 33 avenue de la Liberté, L - 1931 Luxembourg, the complaint procedure is also available free of charge at this address. In addition, the CSSF is acting as an out-of-court resolution body. The Fund may decide to terminate marketing arrangements for shares in an EU Member State by giving 30 working days.\* notice. In Switzerland, the Fund offering documents can be obtained from the local Representative and Paying Agent. BNP Paribas Securities Services, Selnaustrasse 16, 8002 Zurich, Switzerland. The Prospectuses are available in English. I Morningstar Ratings.\* As at 31/08/2024. I The information contained herein: (1) is proprietary to Morningstar (2) may not be copied or distributed; and (3) is not warranted to be accurate, complete or timely. Neither Morningstar nor its content providers are responsible for any damages or losses arising from any use of this information. The Overall Morningstar Rating for a fund is derived from a weighted average of the three, five, and ten year (if applicable) ratings, based on risk-adjusted returns. Past performance is no guarantee of future results. © 2024 Morningstar. All Rights Reserved. For more

## Monthly Factsheet Wellington Emerging Markets Research Equity Fund | USD DL Accumulating Unhedged

#### WHAT ARE THE RISKS?

CAPITAL: Investment markets are subject to economic, regulatory, market sentiment and political risks. All investors should consider the risks that may impact their capital, before investing. The value of your investment may become worth more or less than at the time of the original investment. The Fund may experience a high volatility from time to time.

**CONCENTRATION:** Concentration of investments within securities, sectors or industries, or geographical regions may impact performance

**CURRENCY:** The value of the Fund may be affected by changes in currency exchange rates. Unhedged currency risk may subject the Fund to significant volatility.

**EMERGING MARKETS:** Emerging markets may be subject to custodial and political risks, and volatility. Investment in foreign currency entails exchange risks.

**EQUITIES:** Investments may be volatile and may fluctuate according to market conditions, the performance of individual companies and that of the broader equity market.

**HEDGING:** Any hedging strategy using derivatives may not achieve a perfect hedge.

INVESTMENT IN CHINA: Changes in Chinese political, social or economic policies or securities law and regulations may significantly affect the value of the Fund. Chinese securities may be subject to trading suspensions which could impact the Funds investment strategy and affect performance. Chinese tax law is applied under policies that may change without notice and with retrospective effect.

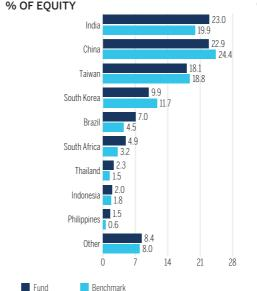
MANAGER: Investment performance depends on the investment management team and their investment strategies. If the strategies do not perform as expected, if opportunities to implement them do not arise, or if the team does not implement its investment strategies successfully; then a fund may underperform or experience losses.

SHANGHAI-HONG KONG STOCK CONNECT: Allows access to certain China A Shares listed on the Shanghai and the Shenzhen Stock Exchanges, securities could be recalled from the scope of the program which could restrict the Funds ability to implement its investment strategy effectively. The program is subject to quota limitations which may restrict dealing on a timely basis. Trading is subject to China A Share market rules, foreign shareholder restrictions and disclosure obligations and changes to laws, regulations and policies in China may affect share prices of securities held.

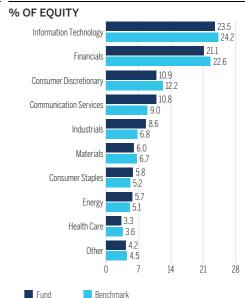
SUSTAINABILITY: A Sustainability Risk can be defined as an environmental, social or governance event or condition that, if it occurs, could cause an actual or potential material negative impact on the value of an investment.

Before subscribing, please refer to the Fund offering documents/prospectus for further risk factors and pre-investment disclosures. For the latest NAV, please visit www.fundinfo.com

#### **GEOGRAPHIC BREAKDOWN**



#### **SECTOR DISTRIBUTION**



Totals may not add up to 100% due to rounding.

Totals may not add up to 100% due to rounding.

#### **TOP 10 HOLDINGS**

| COMPANY NAME           | MARKET      | INDUSTRY                            | % OF EQUITY |
|------------------------|-------------|-------------------------------------|-------------|
| Taiwan Semi            | Taiwan      | Semiconductors, Semiconductor Eqpmt | 9.8         |
| Tencent Holdings Ltd   | China       | Media & Entertainment               | 6.2         |
| Samsung Electronics    | South Korea | Technology Hardware & Equipment     | 4.6         |
| Reliance Industries    | India       | Energy                              | 2.7         |
| HDFC Bank Ltd          | India       | Banks                               | 2.4         |
| Adani Ports and Spec   | India       | Transportation                      | 2.0         |
| Shinhan Financial      | South Korea | Banks                               | 2.0         |
| ASPEED Technology In   | Taiwan      | Semiconductors, Semiconductor Eqpmt | 1.9         |
| Chroma Ate Inc         | Taiwan      | Technology Hardware & Equipment     | 1.6         |
| Banco Bradesco SA      | Brazil      | Banks                               | 1.6         |
| Total of Top 10        |             |                                     | 34.8        |
| Number of Equity Names |             |                                     | 135         |

The individual issuers listed should not be considered a recommendation to buy or sell. The weightings do not reflect exposure gained through the use of derivatives. Holdings vary and there is no guarantee that the Fund currently holds any of the securities listed. Please refer to the annual and semi-annual report for the full holdings.

In the following countries, this material is provided by: Canada: Wellington Management Canada ULC, a British Columbia unlimited liability company registered in the provinces of Alberta, British Columbia, Manitoba, New Brunswick, Newfoundland and Labrador, Nova Scotia, Ontario, Prince Edward Island, Quebec, and Saskatchewan in the categories of Portfolio Management Market Dealer. UK: Wellington Management International Limited (WMIL), authorised and regulated by the Financial Conduct Authority (Reference number: 208573). Europe (ex. UK and Świtzerland): marketing entity Wellington Management International Supervisory Authority (BaFin). Shares of the Fund may not be distribution to these investor categories by BaFin. In Spain CNMV registration number: 1285 for Wellington Management Funds (Luxembourg) CNMV registration number: 1286 for Wellington Management Funds (Luxembourg) CNMV registration number: 1287 for Wellington Management Funds (Luxembourg) CNMV registration number: 1286 for Wellington Management International Supervisory Authority ("DFSA"). To the extent flow Gournet relates to a financial product, such financial product is not subject to any form of regulation or approval by the DFSA. The DFSA has no responsibility for reviewing or verifying any prospectus or other documents in connection with any financial product to which this document may relate. The DFSA has not approved this document or any other associated documents nor taken any steps to verify the information set out in this document, and has no responsibility for it. Any financial product to which this document relates may be illiquid and/or subject to restrictions on its resale. Prospective purchasers should conduct their own due diligence on any such financial product. If you do not understand the contents of this document you should consult an authorised financial adviser. In its document is provided on the basis that you are a Professional Client and that you will not copy, distribute or otherwise make this material available to any perso