

Wellington Global Quality Growth Fund

WELLINGTON MANAGEMENT®

EUR S Accumulating Unhedged

SUMMARY RISK INDICATOR

4 7 1 2 Lowest Risk Highest Risk

Capital at risk: please refer to the bottom of this page for details about the Summary Risk

MORNINGSTAR™ RATING*: ★★★★

MORNINGSTAR™ MEDALIST RATING:



Analyst-Driven %: 10 Data Coverage %: 99 Morningstar Medalist Date: 30 September 2024

FUND DETAILS

Fund Inception: May 2011 Share Class Inception: July 2014 Fund Assets: USD 6.8 billion NAV: FUR 38 89

Currency Hedging Type: Unhedged

KEY INFORMATION

Domicile: Luxembourg Regulatory Regime: UCITS Legal Structure: Contractual FCP **Dealing Frequency:** Daily

Country Registration: Austria, France, Germany, Iceland, Luxembourg,

Portugal, Singapore*, Spain, Switzerland.

ISIN: LU1076253134 *Restricted scheme

FUND CHARACTERISTICS

Asset-Weighted Market Capitalisation: USD 671.1 billion

Beta (3 Yr) 0.94

Tracking Risk (3 Yr, Annualised): 4.4% 99.4%

Turnover:

FEES AND PRICING

Minimum Investment: USD 1 million Management Fee: 0.75% p.a. Ongoing Charges Figure *: 0.85%

*The ongoing charges figure excludes Fund transaction costs, except in the case of depositary fees and an entry/exit charge paid by the Fund when buying or selling Shares in another collective investment undertaking. A detailed description of the charges that apply is set out in the section "Charges and Expenses" in the Prospectus. The ongoing charges figure may change over time. Charges applied will reduce the return potential of investments. | If an investor's own currency is different from the currency shown, costs could increase or decrease due to currency or exchange related fluctuations.

For more information, please visit www.wellingtonfunds.com

SUMMARY OF INVESTMENT OBJECTIVE AND POLICY

The Wellington Global Quality Growth Fund seeks long-term total returns. The Investment Manager will actively manage the Fund against the MSCI All Country World Index, seeking to achieve the objective by investing primarily in equity securities issued by companies worldwide, emphasising a balance of growth, valuation, capital return and quality criteria in selecting stocks.

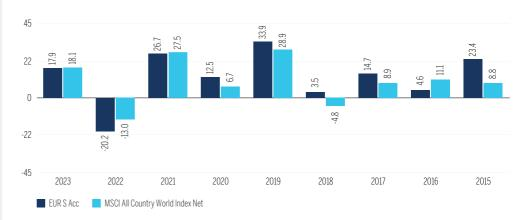
FUND PERFORMANCE (%)

Past performance does not predict future returns.

TOTAL RETURNS NET OF FEES AND EXPENSES

| | YTD | 1 MO | 3 MOS | 1 YR | 3 YRS | 5 YRS | 10 YRS |
|----------------------------------|------|------|-------|------|-------|-------|--------|
| EUR S Acc | 20.3 | 1.9 | 2.1 | 31.4 | 5.2 | 11.3 | 13.3 |
| MSCI All Country World Index Net | 18.0 | 0.5 | 2.2 | 29.3 | 7.8 | 11.7 | 10.6 |

CALENDAR YEAR RETURNS



DISCRETE ANNUAL PERFORMANCE

NOV '23 - NOV '22 - NOV '21 - NOV '20 - NOV '19 - NOV '18 - NOV '17 - NOV '16 - NOV '15 - NOV '14 -OCT '24 OCT '23 OCT '22 OCT '21 OCT '20 OCT '19 OCT '18 OCT '17 OCT '16 OCT '15

| SUB 0.4 | 21.4 | | | 20.0 | 40.0 | 40.0 | | | | |
|----------------------------------|------|-----|-------|------|------|------|-----|------|-----|------|
| EUR S Acc | 31.4 | 0.4 | -11.8 | 32.6 | 10.6 | 19.6 | 9.1 | 1/./ | 3./ | 28.7 |
| MSCI All Country World Index Net | 29.3 | 3.3 | -6.3 | 38.2 | 0.5 | 14.3 | 2.3 | 15.9 | 2.8 | 13.4 |

Past results are not necessarily indicative of future results and an investment can lose value.

The inception date of the EUR'S Acc share class is 10 July 2014. | Periods greater than one year are nanualised. | If an investor's own currency is different from the currency in which the fund is denominated, the investment return may increase or decrease as a result of currency fluctuations. | Fund returns shown are net of EUR'S Acc share class fees and expenses. Fund returns shown are net of actual (but not necessarily maximum) withholding and capital gains tax but are not otherwise adjusted for the effects of taxation and assume reinvestment of dividends and capital gains. The index returns, where applicable, are shown net of maximum withholding tax and assume reinvestment of dividends. | Please note the fund has a swing pricing mechanism in place. | If the last business day of the month is not a business day for the Fund, performance is calculated using the last available NAV. This may result in a performance differential between the fund and the index. | Source: Fund: - Wellington Management: Index - MSCI Source: Fund - Wellington Management. Index - MSCI

FUND MANAGEMENT



Wellington Management Company LLP (WMC) is an independently owned investment adviser registered with the US Securities and Exchange Commission. WMC, along with its affiliates (collectively, Wellington Management), provides investment and investment advisory services to institutions around the world. [This material and its contents may not be reproduced or distributed, in whole or in part, without the express written consent of Wellington Management. Nothing in this document should be interpreted as advice, nor is it a recommendation to buy or sell units in Wellington Management Funds (Luxembourg) or Wellington Management Funds (Luxembourg) III SICAV (the Funds). Investment in the Funds may not be suitable for all investors. The Funds only accept professional clients or investment through financial advisers. Fund units are made available only in jurisdictions where such offer or solicitation is lawful. Please read the latest Key Investor Information Document (KIID)/Key Information Document (KIID)/Key Information Document (KIID)/Key Information Document (KIID) Prospectus, professional clients or investment through financial advisers. Fund units are made available only in jurisdictions where such offer or solicitation is lawful. Please read the latest Key Investor Information Document (KID) Key Information Document (KID) Prospectus, and latest annual report (and semi-annual report) before investing. For each country where the Funds are registered for sale, the prospectus and summary of investor rights in English, and the KID/KID in English and an official language), are available at the Funds are removed. For each country where the Funds are registered for sale, the prospectus and summary of investor rights in English, and the KID/KID in English and an official language), are available as a UCITS scheme by the Commission de Surveillance du Secteur Financier. Complaints can be submitted to the Complaints Officer at WELLINGTON LUXEMBOURG S.à.r.l., 33 avenue de la Liberté, L. 1931 Luxembourg, the complaint procedure is also available free of charge at this address. In addition, the CSSF is acting as an out-of-court resolution body. The Fund may decide to terminate marketing arrangements for shares in an EU Member State by giving 30 working days' notice. In Switzerland, the Fund offering documents can be obtained from the local Representative and Paying Agent, BNP Paribas Securities Services, Selnaustrasse 16, 8002 Zurich, Switzerland. The Prospectuses are available in English. | Morningstar Rating for any damages of the survey of the refer to page 2 for more details about risks

Monthly Factsheet Wellington Global Quality Growth Fund | EUR S Accumulating Unhedged

WHAT ARE THE RISKS?

CAPITAL: Investment markets are subject to economic, regulatory, market sentiment and political risks. All investors should consider the risks that may impact their capital, before investing. The value of your investment may become worth more or less than at the time of the original investment. The Fund may experience a high volatility from time to time.

CONCENTRATION: Concentration of investments within securities, sectors or industries, or geographical regions may impact performance

CURRENCY: The value of the Fund may be affected by changes in currency exchange rates. Unhedged currency risk may subject the Fund to significant volatility.

EMERGING MARKETS: Emerging markets may be subject to custodial and political risks, and volatility. Investment in foreign currency entails exchange risks.


EQUITIES: Investments may be volatile and may fluctuate according to market conditions, the performance of individual companies and that of the broader equity market.

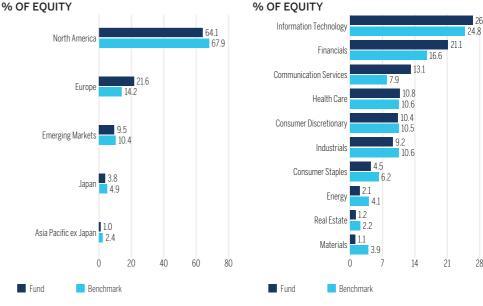
HEDGING: Any hedging strategy using derivatives may not achieve a perfect hedge.

MANAGER: Investment performance depends on the investment management team and their investment strategies. If the strategies do not perform as expected, if opportunities to implement them do not arise, or if the team does not implement its investment strategies successfully; then a fund may underperform or experience losses.

SUSTAINABILITY: A Sustainability Risk can be defined as an environmental, social or governance event or condition that, if it occurs, could cause an actual or potential material negative impact on the value of an investment.

Before subscribing, please refer to the Fund offering documents/prospectus for further risk factors and pre-investment disclosures. For the latest NAV, please visit www.fundinfo.com





Totals may not add up to 100% due to rounding

Totals may not add up to 100% due to rounding.

TOP 10 HOLDINGS

| COMPANY NAME | MARKET | INDUSTRY | % OF EQUITY |
|------------------------|----------------|-------------------------------------|-------------|
| Microsoft Corp | United States | Software & Services | 4.5 |
| NVIDIA Corp | United States | Semiconductors, Semiconductor Eqpmt | 4.4 |
| Amazon.com Inc | United States | Consumer Discretionary Dst & Retail | 3.8 |
| Alphabet Inc | United States | Media & Entertainment | 3.6 |
| Apple Inc | United States | Technology Hardware & Equipment | 2.8 |
| Taiwan Semi | Taiwan | Semiconductors, Semiconductor Eqpmt | 2.5 |
| Wells Fargo & Co | United States | Banks | 2.2 |
| Tencent Holdings Ltd | China | Media & Entertainment | 2.1 |
| Unilever PLC | United Kingdom | Household & Personal Products | 1.9 |
| Allianz SE | Germany | Insurance | 1.9 |
| Total of Top 10 | | | 29.7 |
| Number of Equity Names | | | 7/ |

Number of Equity Names 74

The individual issuers listed should not be considered a recommendation to buy or sell. The weightings do not reflect exposure gained through the use of derivatives. Holdings vary and there is no guarantee that the Fund currently holds any of the securities listed. Please refer to the annual and semi-annual report for the full holdings.

In the following countries, this material is provided by: Canada: Wellington Management Canada ULC, a British Columbia unlimited liability company registered in the provinces of Alberta, British Columbia, Manitoba, New Brunswick, Newfoundland and Labrador, Nova Scotia, Ontario, Prince Edward Island, Quebec, and Saskatchewan in the categories of Portfolio Manager and Exempt Market Dealer. UK: Wellington Management International Limited (WMIL), authorised and regulated by the Financial Conduct Authority (Reference number: 208573). Europe (ex. UK and Świtzerland): marketing entity Wellington Management Europe GmbH which is authorised and regulated by the German Federal Financial Supervisory Authority (PGFS-7). To the extent floor of the Fund may not be distribution to these investor categories by BaFin. In Spain CNMV registration number: 1285 for Wellington Management Funds (Luxembourg) CNMV registration number: 1286 for Wellington Management Funds (Luxembourg) CNMV registration number: 1286 for Wellington Management Funds (Luxembourg) CNMV registration number: 1286 for Wellington Management Funds (Luxembourg) CNMV registration number: 1286 for Wellington Management Funds (Luxembourg) CNMV registration number: 1286 for Wellington Management Funds (Luxembourg) CNMV registration number: 1286 for Wellington Management Funds (Luxembourg) CNMV registration number: 1286 for Wellington Management Funds (Luxembourg) CNMV registration number: 1286 for Wellington Management funds (International Supervisory Authority) Company registered in the provinces of the German Federal Financial Supervisory Authority (PGFS-7). To the extent funds (MMIL), authorised funds and supervisory Authority of International Authority (PGFS-7). To the extent funds (MMIL), authorised funds and supervisory Authority of International Authority (PGFS-7). To the extent funds (MMIL), authorised funds (MMIL